

STUDENTS' COUNCIL

December 5th, 2023 6:00 P.M. Council Chambers/Zoom

The University of Alberta and the University of Alberta Students' Union occupy Indigenous land in amiskwacîswâskahikan (Beaver Hills House), on Treaty 6 territory. From time immemorial, the banks along the river valley have been known as the Pehonan, a meeting place for the nêhiyawak (Cree), the Niitsítapi (Blackfoot), Métis, Dënesųłiné (Dene), Ojibway/Saulteaux/Anishinaabe, Haudenosaunee and others. The University, the Students' Union and much of the city are located on the unlawfully stolen land of the forcibly removed Papaschase Cree.

We acknowledge that sharing this land gives each of us the responsibility to research the historic contexts of Treaty 6, to reflect on our personal relationships to the land, the Nations we've named, and to our roles in upholding justice on this territory. Since they began, the Students' Union and the University have benefited from historic and ongoing dispossession of land and resources from Indigenous Peoples. As a result, it is our responsibility to seek the restitution of this land and its resources. Finally, we seek to do better by working to make our learning, research, and governance align with the histories, languages, teachings, and cultures of First Nations, Métis, and Inuit Peoples in the land presently occupied by the Canadian state.

We encourage critical reflection by asking the following question. In relation to the territory on which you are situated, what role do you play in strengthening the resistance and resurgence of Indigenous students within your communities?

ORDER PAPERS (SC-2023-16)

- 2023-16/1 SPEAKERS BUSINESS
- 2023-16/1a Join Zoom Meeting https://us02web.zoom.us/j/85666007012

The nomination deadline for Council Scholarships is December 5th, 2023 at the end of the Students' Council meeting.

- 2023-16/2 CONSENT AGENDA
- 2023-16/2a Students' Council Votes and Proceedings (SC-2023-14) Tuesday, November 21st, 2023

See SC-2023.16.08

2023-16/2b **LAM/ABDELWAHAB MOVE TO** nominate Tawsif Hossain for the SAL Position on the Green and Gold Grant Adjudication Committee.

LAM/ABDELWAHAB MOVE TO appoint Karina Afonya for the SAL Position on the Sustainability Committee.

See SC-2023.16.01

2023-16/3 PRESENTATIONS

2023-16/3a **FLAMAN/SECONDER MOVE TO** allow the ESS to present on their 2023-24 FAMF proposal

See SC-2023.16.02

2023-16/3b **GRIFFITHS/FOTANG MOVE TO** allow the HCA to present on their 2023-24 FAMF proposal.

See SC-2023.16.03

2023-16/3c **GRIFFITHS/FOTANG MOVE TO** allow the ISU to present on their 2023/24 DFU renewal.

See SC-2023.16.04

- 2023-16/4 EXECUTIVE COMMITTEE AND BOG REPRESENTATIVE REPORTS
- 2023-16/5 BOARD AND COMMITTEE REPORT
- 2023-16/6 <u>OPEN FORUM</u>
- 2023-16/7 <u>OUESTION PERIOD</u>

2023-16/8 UNFINISHED BUSINESS

2023-16/9 BOARD AND COMMITTEE BUSINESS

2023-16/9a **ALMEIDA/THIESSEN MOVE TO** approve the first principles of the UASU's Quality Academics policy.

See SC-2023.16.05

2023-16/9b LAM/MAJEKODUNMI MOVE TO approve the First Principles of the UASU's Mental Health Policy.

See SC-2023.16.06

- 2023-16/10 <u>GENERAL ORDERS</u>
- 2023-16/11 CLOSED SESSIONS
- 2023-16/11a **FOTANG/ALMEIDA MOVE TO** discuss student concerns regarding the Israel-Hamas war and the humanitarian crisis in Gaza.
- 2023-16/12 INFORMATION ITEMS
- 2023-16/12a Students' Council Submissions

See SC-2023.16.01-07

2023-16/12b Students' Council Votes and Proceedings

See SC-2023.16.08

2023-16/12c Students' Council Attendance

See SC-2023.16.09

2023-16/12d Students' Council Motion Tracker

See SC-2023.16.10

UASU Students' Council Agenda Submission Form

Council Meeting Date	Tuesday, December 5, 2023	
Meeting Schedule		
Submitter	Lam	
Email Address	lam8@ualberta.ca	
Type of Item Submission	Approval	
Is this a Consent Agenda item?	Yes	

Approval/Discussion Items

Motion

LAM/ABDELWAHAB MOVE TO nominate Tawsif Hossain for the SAL Position on the Green and Gold Grant Adjudication Committee

LAM/ABDELWAHAB MOVE TO appoint Karina Afonya for the SAL Position on the Sustainability Committee

Mover	Lam
Seconder	Abdelwahab
Presenter (If Not the Mover)	Lam
Does this item require a closed session discussion?	No

Office/Committee Responsible

Council Administration Committee

Purpose

To appoint the named students to the relevant committee

Executive Summary

Hello everyone, just some SAL replenishment to different committees and boards

Relevant Bylaws/Policies/Standing Orders

Bylaw Article I: Governance Section 120: Committees of Student's Council Regulation 120.02: Standing Committee Student-at-Large Replenishment

Engagement and Routing

Bamboo Job Posting open by Staff with applications being open until the position was filled by CAC Closed Session of CAC the adjudication process

Approval Routing

All names listed were appointed by CAC during our closed sessions

Strategic Alignment

What We Do: Advocating for student interests Where We Are Going: Empowering students and letting them knw they have a voice and the power to effect change What Guides Us: Inspiring change for the world by demonstrating the power that students' have to effect change

Strategic Plan

Calls for Nominations

Council Committees and Boards

Written Nominations

Information Items

Presentations

Written Questions

UASU Students' Council Agenda Submission Form

Council Meeting Date	Tuesday, December 5, 2023	
Meeting Schedule		
Submitter	FLAMAN	
Email Address	levi.flaman@su.ualberta.ca	
Type of Item Submission	Presentation	
Is this a Consent Agenda item?	No	

Approval/Discussion Items

Strategic Plan

Calls for Nominations

Council Committees and Boards

Written Nominations

Information Items

Presentations

Motion	FLAMAN
Mover	FLAMAN
Seconder	NONE
Presenter	BROOKS
Should this Presentation Occur in a Closed Session?	No

Office/Committee Responsible

Engineering Students' Society

Abstract

The Engineering Students' Society is presenting on their proposal to increase the amount of their Faculty Association Membership Fee

Written Questions

Is there anything else that you would like to include?

Jayden Brooks Ja

Faculty Association Membership Fee [FAMF]

Students' Council Presentation

Jayden Brooks (he/him) Katherine Lam-Tran (she/her) Co-Presidents



Land Acknowledgement

Please be respectful during this time.

As students of the University of Alberta Faculty of Engineering, we respectfully acknowledge that the University of Alberta is situated on the traditional, ancestral territory of Treaty 6, as well as Métis Region 4. This land has been and is home to a diverse range of Indigenous nations and people; who have, and continue to, steward this land that sustains all of us. We together stand on these ancestral territories, with a spirit of reconciliation and collaboration, to build a better, safer, healthier and stronger tomorrow.



Introductions

Jayden Brooks (he/him):

- ESS Co-President, 2023-24
- Students' Union Councillor (Engineering), 2022-23
- GFC Representative (Engineering), 2022-23
- Electrical Engineering Club President, 2021-23

Katherine Lam-Tran (she/her)

- ESS Co-President, 2023-24
- Mechanical Engineering Club Co-President, 2022-23
- Mechanical Engineering Club VP Internal, 2021-22



Gratitudes

Research & Advocacy Team Board of Directors Photographers of the ESS and Discipline Clubs



Following Along

You may follow along in this presentation in the follow methods.

- Presentation is attached to the Order Papers.
- Formal proposal is attached to the Order Papers.
 - Presentation is loosely related to this proposal.



What is FAMF?

FAMF is the membership fee that all undergraduate engineering students pay to the ESS per academic semester.

- Currently, is set at \$10.00 for part- and full-time students per academic semester.
- Allocated towards the discipline clubs, engineering student groups, conferences/seminars, competitions, GEER Week, professional development events, and more.
- Vital for the continuance of on-campus activities.



History of FAMF

Quick history of the membership fees the ESS has had.

- Originally implemented in 2002-03 on a four-year term.
- Recreated for 2006-07 on a four-year term.
- Renewed for 2010-11 on a four-year term.
 - Not collected for the 2014-15 year due to ESS blackout.
- Renewed in Winter semester of 2015 at \$7.00 per student for a three-year term.
- Campaign for \$20.00 FAMF was proposed in 2018 but failed.
- Campaign in 2018 for \$10.00 passed for a two-year term.
- Recreation in 2020 for a \$10.00 fee for a four-year term.



Current Allocation

As approved in 2021 and subject until 2024.

- Based off of initiatives pre-COVID and was not a significant increase from the FAMF before it.
- Has served the ESS and clubs well.
- Does have limitations.

*Discipline clubs share is split. 15% is equal, 15% is proportional to student population.

ALLOCATION:	AMOUNT:
Discipline Clubs	30%*
Engineering Student Group Fund (ESGF)	20%
Engineering Student Activities Funds (ESAF)	12.5%
Engineering Public Good Fund (EPGF)	5%
GEER Week	12.5%
Health & Wellness	8%
Professional Development	5%
Conferences & Competitions	5%
Engineering Carnival	2%



Analysis of the Existing Model

Benefits & Drawbacks



Benefits & Drawbacks

Benefits

- Discipline Clubs
- GEER Week
- Funding Bodies

Drawbacks

- Conferences & Competitions
- Funding Bodies
- Health & Wellness / Professional Development



Benefits

Existing Model or Allocation



Discipline Clubs

- Are the lifeblood of engineering and plays a key role in creating the unique engineering culture.
- FAMF has allowed to the clubs to achieve new feats rivaling that of other Faculty Associations.

• Examples include:

- Electrical Engineering Club's EECERT program.
- Dirt Lounge from CEESS, SPEuAlberta, and Mining ESS.
- Computer Engineering Club HackED.
- Directly or indirectly allocateresources to these initiatives.



GEER Week

- One of campus' longest-running annual events (since 1942).
 - Crown jewel of all ESS events.
- Has all of the Discipline Clubs compete against each other in a series of events.

• Events include:

- Battle of the Bands
- Are You Smarter than a First Year
- Movie Night



Funding Bodies

- Enabled student groups to acquire funding for operational costs, events, materials, and more.
- Enabled students to attend conferences, competitions, and other activities.
- Allowed students to enact public good and create a better engineering environment.

• Examples include:

- Computer hardware for ARVP who would go on to win 2nd-overall in RoboSub.
- Students being the Energy Disruptors' UNITE Conference 2022.
- Mechanical Engineering Building menstrual product program.



Drawbacks

Existing Model or Allocation



Conferences & Competitions

- Following our re-entry into CFES and WESST, the ESS is unable to adequately fund membership fees and delegate expenses.
 - Has had to rely on the Faculty for funding.
- Funding is used for CFES, WESST, UAEC, and other large-scale events.

• Examples include:

- Canadian Engineering Leadership Conference (CELC)
- Western Engineering Competition (WEC)



Funding Bodies

- Funding amounts are inadequate for many groups, especially considering the amount of project teams.
 - Numerous project teams require annual budgets exceeding \$100k.
- EPGF has seen poor
 - engagement.
 - Partially due to limited available funds.

• Example include:

 EcoCar requested emergency funding last year and we were unable to provide adequate funding for continued operations.



Health & Wellness / Professional Development

- Funds have often been poorly or misused by the ESS due to the inability to maximize the funds for the spirit of the allocation.
- Current ESS initiatives need roughly 50% of the current dollar amount of FAMF.

• Example include:

 Labelling various initiatives as vaguely "wellness-based" to allow for FAMF to cover it.



Introduction


For the Proposal



Mandate & Purpose

What is the purpose of the Engineering Students' Society?

- Representing and uplifting the 4700+ engineering undergraduates.
 - Promoting professional awareness through a sense of unity and integrity.
 - Conducted through social and technical activities.
- In layman's term: trying to make the engineering experience better.



Reason for the Proposal

Continued Membership Fee

- Ensures continuance of initiatives, programs, and services for engineering students.
 - Many of these are key pillars to the engineering student body.

Increased Membership Fee

- Expand the various initiatives, programs, and services within the umbrella against financial constraints.
- Many new proposed line items align with the strategic direction of the Faculty and ESS.



Alternative Revenue Sources

Engineering Students' Society

- Corporate sponsorships for events and the organization more broadly.
- Annual Career Fair.
- Merchandise and other goods sold.
- Ticket sales for events, initiatives, and more.

Discipline Clubs

- Corporate and professional society sponsorships.
- Merchandise and other goods sold.
- Tickets or program fees for events or initiatives.



Reporting Mechanisms

The ESS' budget and bookkeeping is available via the website.

- During the General Meetings, the ESS provides budget details and a financial statement.
- Inform all incoming first-year students about the membership fee.
- Conducts various consultations annually regarding the fee and general finances.



Proposal

Finances



Amount & Scope

Dollar amount per semester and who is paying.

- Raising the FAMF from \$10.00 to \$20.00 per academic term.
 - Remain at \$0.00 for Spring/Summer terms.
- Applies to all part- and full-time students enrolled in an engineering undergraduate degree.



CPI Indexing

Canadian Total Consumer Price Index (CPI) refers to the 12-month change in costs of common household goods.

- Proposing indexing the fee to the total CPI.
- Indexed effective Jan. 1st 2025 and will be handled by the Registrar's Office.
 - Handled similarly to the DFUs.

Refund Mechanism

Process regarding how students can request a refund for their fee.

- Form will be made available for students to fill and submit prior to the fee-deadline in each academic semester.
 - Details the reasoning, information of the student, and more.
 - Information of the student confirmed with the Faculty of Engineering.
- May revoke their ability to participate in ESS initiatives, run for an ESS executive position, and more.
- Should be enough hoops to discourage people from doing it to cheat the system.



Collection Dates

Dates of when the fee is in effect.

- Effective Sept. 1st, 2024 to August 31st, 2028.
 - Four (4) year term.



Oversight & Financial Controls I

Financial processes proposed for effect.

- The ESS will require more detailed budgetary information, financial statements, and transparency from the Discipline Clubs.
 - Ensures that the UASU has trust in our overseeing of the Discipline Clubs financially.
- Budget is developed in partnership with the Executive Team and ratified by the Board of Directors.
 - Audited annually per the Alberta Societies Act by a professional.
- Implementing various financial processes to ensure good practices.
 - Till recently, many practices have not been formalized.



Oversight & Financial Controls II

Financial processes proposed for effect.

- Funding bodies require prerequisites for funding release, per relevant ESS policy.
 - Funds held separately from the operating funds.



Proposed Allocation

What you've been waiting for...



Proposed Allocation I

Includes existing and new initiatives.

- Major changes include:
 - Discipline Club percentage split
 - Department of Social Events
 - Graduation Banquets Fund
 - Experiential Learning Initiatives Fund (ELIF)

ALLOCATION:	AMOUNT:
Discipline Clubs	17.50%*
Engineering Student Groups Fund (ESGF)	17.50%
Engineering Student Activities Funds (ESAF)	16.50%
GEER Week	12.50%
Conferences & Competitions	5.00%
Department of Social Events	5.00%
Graduation Banquets Fund	5.00%
Discipline Club General Liability Insurance	3.75%
Experiential Learning Initiatives Fund (ELIF)	3.75%



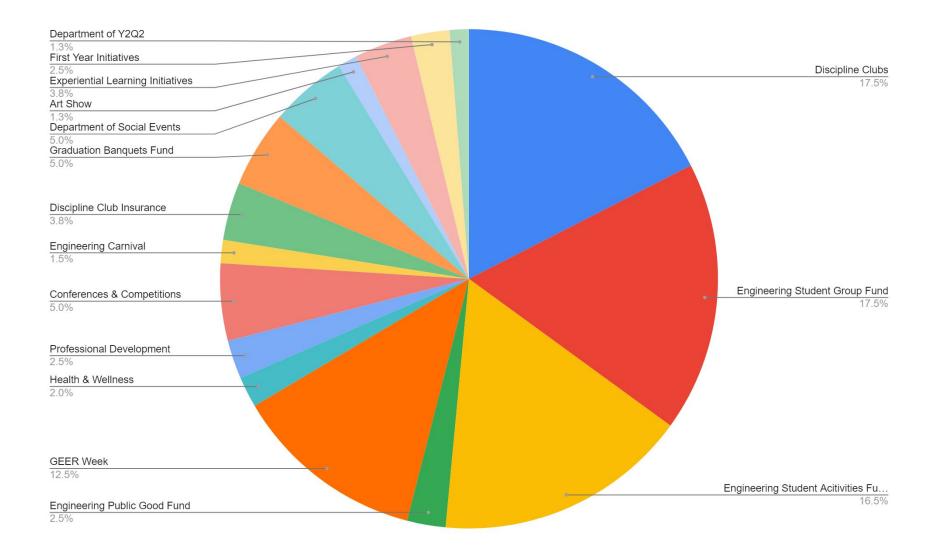
Proposed Allocation II

Includes existing and new initiatives.

- Major changes include:
 - Decrease in Health & Wellness
 - First Year Initiatives
 - Art Show

ALLOCATION:	AMOUNT:
Engineering Public Good Fund (EPGF)	2.50%
Professional Development	2.50%
First Year Initiatives	2.50%
Health & Wellness	2.00%
Engineering Carnival	1.50%
Art Show	1.25%
Y2Q2 Initiatives	1.25%



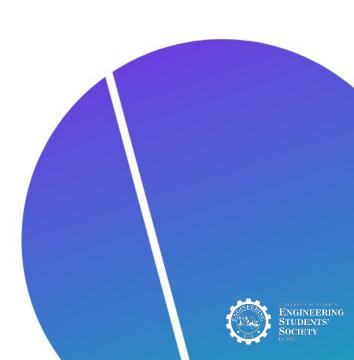




Discipline Clubs

Funding directly towards the Discipline Clubs

- Ensure continued success for the Discipline Clubs.
- Change the split from 50-50 to 60-40 to provide additional funding for the smaller Discipline Clubs.
 - Major Discipline Clubs do not struggle with funding compared to the smaller ones.



Discipline Clubs





Engineering Student Groups Fund (ESGF)

Distributed to student groups via UFC applications.

- Provides funding opportunities to student groups in engineering.
- Dollar amount increase will allow for more student groups, especially small project teams, to receive adequate funding.





Engineering Students' Activities Fund (ESAF)

Distributed to individual students via UFC applications.

- Provides students with the opportunity to easily attend conferences, competitions, and other activities.
- Increased to allow more students to attend initiatives and to share that knowledge with us.





GEER Week

ESS' week-long series of events for all students to participate in.

- Our unique and notorious event that many alumni refer to as the peak of the engineering university experience.
- Increased dollar amount will allow for larger events, more events/activities, and subsidized expenses.



GEER Week









Conferences ど Competitions

Funds delegation fees, membership fees for CFES/WESST, and UAEC.

- Provides ESS with funding to send students to various CFES/WESST conferences or competitions.
- Ensures the ESS is less reliant on Faculty of Engineering funding.





Department of Social Events

Providing a silver lining of fun to the membership fee.

- Ensures funding towards various social-focused events to provide students the opportunity to relax and destress.
- Ensures social events do not have financial barriers for students.

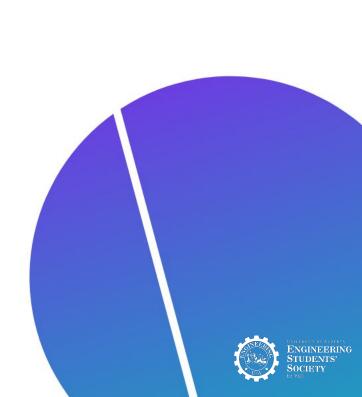




Discipline Club General Liability Insurance

Ensuring Discipline Clubs are not affected by the insurance premiums.

- Split equally amongst all Discipline Clubs to reimburse or cover the insurance premium costs.
 - Covers up to either this amount or their premium, whichever is lower.
 - Excess is used to cover the ESS general liability insurance; excesses beyond this are used at the discretion of the ESS.



Department of Social Events

Providing a silver lining of fun to the membership fee.

- Ensures funding towards various social-focused events to provide students the opportunity to relax and destress.
- Ensures social events do not have financial barriers for students.





Graduation Banquets Fund

Sending students off in the best way possible.

- Discipline Clubs may request funding on a per capita basis to offset expenses of their graduation banquets.
 - May be used for a collective ESS-hosted banquet if the ESS chooses such.





Experiential Learning Initiatives Fund (ELIF)

Focused on supplementary experiential learning programs.

- Provides student groups funding opportunities to host and maintain initiatives focused around experiential learning.
 - Distributed and managed via the UFC, similar to the other funding bodies.






Engineering Public Good Fund (EPGF)

Allows students to take charge in making engineering a better and safer place.

- The ESS believes that this fund has potential for greatness; just got off on the wrong foot.
- Maintaining the dollar amount to provide a second-chance for the fund to succeed.



Professional Development

Prepares students for their careers post graduation.

- Hosts various initiatives to develop students non-technical skills; specifically for career-building.
- Current funding is often underutilized and as a result, the percent (but not dollar amount) will decrease.





First Year Initiatives

Ensures initiatives and services are undertaken specifically for first-years.

- Ensures funding towards first-year engineering student initiatives.
 - Offset event or service costs for first-year initiatives.
 - Provides funding to the First Year Engineering Club (FYEC).





Health & Wellness

Initiatives targeted towards uplifting students' mental and physical health.

- Provides adequate funding based on historical data to the Department of Health & Wellness to cover wellness-based events.
- Proposing both a percentage and dollar amount decrease due to poor historical utilization.






Engineering Carnival

Opportunity for students to learn and engage with student groups.

- Expenses over the past few years have increased significantly and the event has became beyond what was expected.
- Dollar amount increase is to account for this increase.





Art Show

Opportunity for engineering students to express their inner creativity.

- Annual event that has been deemed important enough for long-term funding to provide non-technical opportunities for students to express themselves.
- Amount set off of the expenses for Art Show.





Y2Q2 Initiatives

Initiatives targeted towards Y2Q2 students.

- Y2Q2 students are often misrepresented or viewed down upon. The ESS is focused on working against these to ensure the an equitable and inclusive environment.
 - Initiatives focused around social events.
- Amount set based off of the current budget for the Department of Y2Q2.

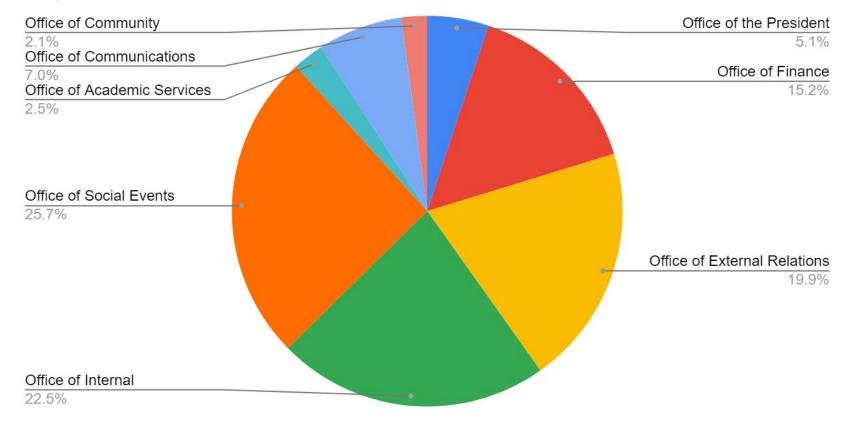


Current ESS Budget

Time to talk money. We hope there's a few business students in the audience.

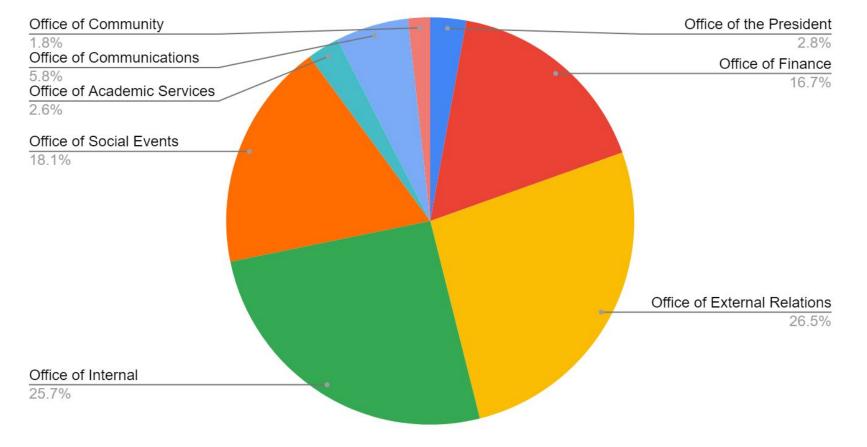


Expenditure





Revenue





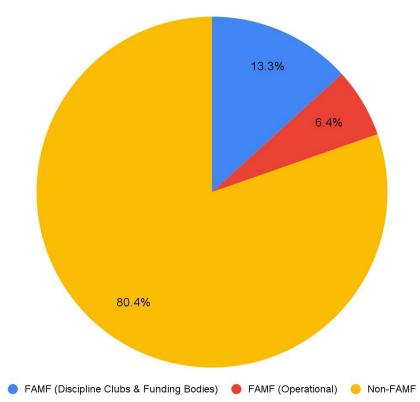
Revenue Expenditure \$125,000.00 \$100,000.00 \$75,000.00 \$50,000.00 \$25,000.00 \$0.00 Office of the Office of Office of Office of Internal Office of Social Office of Office of Office of President Finance External Events Academic Communications Community Relations Services

Expenditure and Revenue

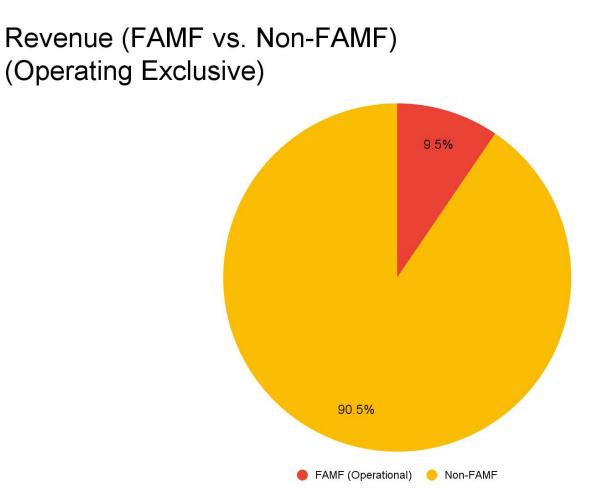


Offices

Revenue (FAMF vs. Non-FAMF)










Budget Information

Numerical data may be found in the Appendix of the proposal.

- More detailed charts may be found in the proposal which outline the revenues/expenditures of each Office.
- FAMF revenues account for 19.6 % of revenues.
 - Note that this includes the funding bodies and Discipline Club shares.



Future ESS Budget

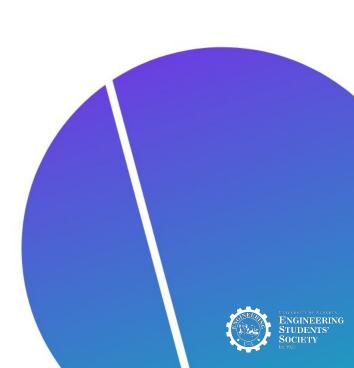
Using the current ESS budget for reference.



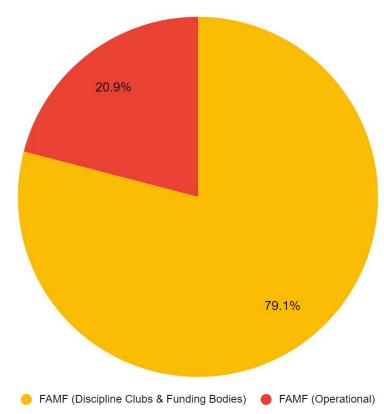
Future Budget Information

You may find the future draft budget in the Appendix of the proposal.

- Major increases in this FAMF are for the funding bodies and Discipline Clubs.
 - As a result, there is not a major increase in operating revenues from the new FAMF.
- Brings total ESS budget to approximately 546k annually.



Future Revenue (FAMF vs. Non-FAMF) (Operating Exclusive)





Consultation

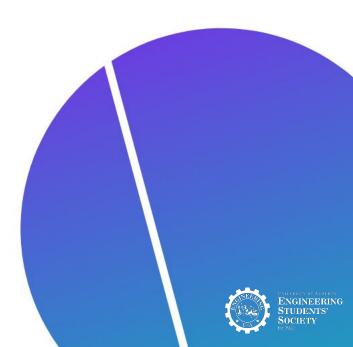
Found in the Appendix.



Consultation

The ESS conducted various forms of consultation with stakeholders.

- Consultation may be found in the Appendix due to its vastness.
- Highlights:
 - Students supported all of the various ideas revolving around the proposal.
 - Understandably concerned regarding the idea of a noticeable fee increase, but still the majority supports.
 - Supports the idea of CPI indexing.
 - Often compared the ESS to the UASU we won.



Endorsements



Formal Endorsements

ESS Executive Team

- Consists of the Presidents and all Vice Presidents.
- Endorsed the proposal on Nov. 21st, 2023 when presented with the final proposal allocation.

ESS Board of Directors

- Consists of the ESS Executive Team and Presidents of the Discipline Clubs.
- Endorsed the proposal on Nov.
 22nd, 2023 when presented with the final proposal allocation.




Live Testimonies



Questions & Answers?

We apologize for the rather long presentation. The ESS, much like Rome, wasn't built in a day, and we wanted to ensure you all experienced our greatness.





UNIVERSITY OF ALBERTA **ENGINEERING STUDENTS' SOCIETY** Est. 1920

Faculty Association Membership Fee [FAMF] 2023-24 Proposal

Office of the President

Prepared By:

- Jayden Brooks (Co-President, he/him)
- Katherine Lam-Tran (Co-President, she/her)

Endorsed By:

- Executive Committee, Engineering Students' Society
- Board of Directors, Engineering Students' Society



Summary

The Faculty Association Membership Fee (FAMF) is the fee paid by all part- and full-time undergraduate students enrolled in an engineering program. This document outlines the renewal proposal for the fee which includes:

- Increasing the membership fee from the current \$10.00 to \$20.00 per academic term while maintaining that all part- and full-time undergraduate engineering students are automatically enrolled in the fee. The fee will be set for a four (4) year term, effective September 1st, 2024 and will exist until August 31st, 2028.
- Adjusting the existing model significantly to best suit the needs of the Engineering Students' Society today and in the future.
- Indexing the fee annually on September 1st to the total Canadian Consumer Price Index (CPI) change over a twelve (12) month period.

The renewal will focus on many of the areas of success seen from the previous membership fee models and bring new initiatives to provide long-term direction, success, and opportunities for the Engineering Students' Society and most importantly: engineering students. Some of the funding initiatives include:

- Discipline clubs which represent students in the individual engineering programs.
- Engineering student groups such as our vast technical project teams and more.
- Sending students to activities such as conferences, competitions, and seminars across Canada and the world.
- Hosting our long-lasting annual GEER Week where all disciplines are put head-to-head to compete in a week-long series of competitions.
- Many social and professional development events throughout the year.

Much of this funding is vital to the unique and blossoming engineering culture here at the University of Alberta and will allow for the long-term continuance of on-campus activities and initiatives.





UNIVERSITY OF ALBERTA ENGINEERING STUDENTS' SOCIETY Est. 1920

FAMF Proposal

Page 2

Table of Contents

Summary	1
Table of Contents	
Land Acknowledgement	4
Gratitudes	5
Preamble	
History	7
Analysis of the Existing Model	8
Benefits	10
Drawbacks	12
Introduction	14
Mandate & Purpose	14
Reason	14
Alternative Revenue Sources	15
Reporting Mechanisms	16
Proposal Finances	17
Amount & CPI Indexing	17
Scope	17
Refund Mechanism	17
Collection Dates	18
Financial Oversight & Controls	18
Proposal Allocation	19
Overall Allocation	19
Discipline Clubs	
Engineering Student Groups Fund (ESGF)	24
Engineering Students' Activities Fund (ESAF)	
GEER Week	25
Conferences & Competitions	26
Social Events	
Graduation Banquets Fund	27
Experiential Learning Initiatives Fund	
Engineering Public Good Fund	
Professional Development	
First Year Initiatives	31
Health & Wellness	32







FAMF Proposal

Page 3

Engineering Carnival	33
Art Show	33
Y2Q2 Initiatives	
Budget	35
Current Budget	35
Future Budget	51
Letters of Endorsement	52
Executive Team	52
Board of Directors	55
Consultation Survey Results	59
Overview	59
General Results	59
Discipline Clubs	62
Student Groups	63
Conferences & Competitions	64
GEER Week, Engineering Carnival, & Art Show	65
Student Feedback	66
Finances	77
Experiential Learning Initiatives	80
Engineering Graduation Banquets	80
Y2Q2/First-year Focused Initiatives	81
General Suggestions	82
Appendix	86





Land Acknowledgement

As students of the University of Alberta Faculty of Engineering, we respectfully acknowledge that the University of Alberta is situated on the traditional, ancestral territory of Treaty 6, as well as Métis Region 4. This land has been and is home to a diverse range of Indigenous nations and people; who have, and continue to, steward this land that sustains all of us. We together stand on these ancestral territories, with a spirit of reconciliation and collaboration, to build a better, safer, healthier and stronger tomorrow.





Gratitudes

On behalf of the Engineering Students' Society (ESS) Executive team, we would like to express our heartfelt gratitude to Charlotte Andrist (Director of Research & Advocacy) and her excellent Research & Advocacy team of Josh Williams, Oindrila Latif, and Maisha Islam for the hard work and dedication in conducting data analysis and collection for this proposal

We also wish to extend our thanks to our Board of Directors members who dedicated their time to assisting us in developing the proposal and providing their unique perspectives and insights into creating a FAMF model to best provide for the students.





Preamble

The data and feedback used throughout this report were collected through both informal and formal methods. Data collection methods include:

- Direct and anonymous student feedback through the <u>Faculty Association Membership</u> <u>Fee (FAMF) Consultation Survey</u>.
- Faculty Association Membership Fee (FAMF) Adhoc Committee of the ESS Board of Directors.
 - Membership included student leaders of the various discipline clubs and ESS Executives.
- Various Board of Directors discussion items.







History

For the context of our membership fee, we will briefly go over its history to understand the years of development the Society has undergone to get us here. The ESS was the first Faculty Association to implement a membership fee back for the 2002-03 academic year on a four-year term - setting the stage for many of the fees existing now.

Our fee would be renewed and recreated for 2006-07 on another four-year term. This model would be renewed for 2010-11 on a four-year term but would not be collected in the 2014-15 academic year due to the ESS blackout/shutdown following the GEER Week controversies. The fee would be renewed in the Winter semester of 2015 at \$7.00 per full-time student on a three-year term.

Following the end of this three-year term, the ESS would campaign for a \$20.00 fee for 2018-19 but unfortunately, this fee did not pass its referendum. Following this campaign's failure, the ESS would propose a \$10.00 fee in 2018 for a two-year term effective September 1st, 2019.

Entering the 2020s, Joey Mathieson (ESS President, 2020-21) and his ESS Executive team would propose a recreation of the \$10.00 fee and campaign for a four-year term effective September 1st, 2021. This model is the existing model and the one we are building off of. Much of this model was imagined and implemented during the first year of the COVID-19 pandemic.

During our tenure, our Board of Directors opted for the recreation of the FAMF allocation model and to recreate the membership fee more broadly.





Analysis of the Existing Model

This section will focus on the existing model and explore many of its benefits and drawbacks that we have seen over the past few years. This section will offer many justifications and paths on how we developed our proposed model and demonstrate our consideration of what has and has not worked successfully in the past.

For the reader, we will quickly discuss the existing model in a neutral tone concerning the original proposal from Joey Mathieson's Executive team. Table 1 illustrates the existing model with brief details for each line item.

For further context, you may find the 2020-21 FAMF Proposal to the Students' Council here.







FAMF Proposal Page 9

Allocation:	Description:	Amount (%):	Amount ¹ :
Discipline Clubs	Allocated to the Discipline Clubs.	-	-
	Half is allocated on a per capita basis.	15%	\$ 1.50
	Half is allocated through equal distribution.	15%	\$ 1.50
Engineering Student Groups Fund (ESGF)	Distributed to student groups (non-Discipline Clubs) through the Undergraduate Funding Committee (UFC).	20%	\$ 2.00
Engineering Students' Activities Fund (ESAF)	Distributed to individuals wishing to partake in activities (conferences, competitions, etc.) through the Undergraduate Funding Committee (UFC).	12.5%	\$ 1.25
GEER Week	Covers the expenses of the annual GEER Week.	12.5%	\$ 1.25
Health and Wellness	Covers the expenses of the health and wellness services provided.	8%	\$ 0.80
Engineering Public Good Fund (EPGF)	Distributed to individuals wishing to conduct initiatives for the public good through the Undergraduate Funding Committee (UFC).	5%	\$ 0.50
Professional Development	Covers the expenses of professional development services provided.	5%	\$ 0.50
Conferences and Competitions	Covers the expenses of sending students to engineering conferences and competitions. Covers the expenses of the University of Alberta Engineering Competition (UAEC).	5%	\$ 0.50
Engineering Carnival	Covers the expenses of the annual Engineering Carnival.	2%	\$ 0.20

Table 1 - Existing FAMF Model (proposed in 2020-21).

²⁻³⁰⁰ Donadeo Innovation Centre for Engineering • University of Alberta • Edmonton, AB T6G 1H9



¹ Based on the \$10.00 per term fee.





Benefits

The current model has brought or maintained numerous benefits to the ESS that should be upheld to their fullest given its successful track record. These benefits are listed throughout this section.

Discipline Clubs

The Discipline Clubs are the lifeblood of engineering and are vital not only to the student culture but also to providing unique services and initiatives that contribute to our student's abilities to be the best they can be. During the proposal of the existing model, one of the key points was the increase of the percentage dedicated to the discipline clubs (from 15% in the previous model to 30% in the existing model). Additionally, this increase would be combined with a split in the allocation: half of the Discipline Club allocation (15%) would be per capita and the other half (15%) would be allocated equally, regardless of the discipline club's size.

This change would be slightly controversial at the time but in hindsight has enabled the discipline clubs to be incredibly successful. These two changes have allowed all of the clubs to host more social and professional events, offer more services, and more. Most importantly, it has equalized the ability of the small Discipline Clubs to provide services versus the much larger Discipline Clubs.

Examples of what Discipline Clubs have achieved with the existing model include:

- Electrical Engineering Club's <u>Certificate in Hardware Design (EECERT)</u> or <u>scholarships</u>.
- <u>Relaxing lounge space ("dirt den")</u> filled with games, foosball, and more for students to enjoy as organized by the Civil & Environmental Engineering Students' Society, Mining Engineering Student Society, and Society of Petroleum Engineers UAlberta Chapter.
- Alberta's largest student-run hack-a-thon <u>HackED</u> hosted by the Computer Engineering Club has grown to new heights over the recent years.

The existing FAMF has enabled the Discipline Clubs to reach heights never seen before and that which rival other faculty associations. Continued success for these organizations is vital.







GEER Week

GEER Week is the ESS' longest-running annual event that has gone on for numerous decades. It has the discipline clubs go against one another in a series of events to look at being crowned the victor. Some of the various events include Are You Smarter than a First Year, Battle of the Bands, Engineering Banquet, and more.

As our crown jewel event, GEER Week holds an important spot in engineering culture. Many alumni engineers, both recent and from beyond, hold dear memories of GEER Week and as a result, we must ensure that the current engineering students will have memorable experiences to share with the future student generation.

The current model has allowed GEER Week to prosper, especially following the downfall of student life and culture caused by COVID-19. Going forward, it is even more important to ensure that GEER Week is a top priority to continue its long-lasting legacy.

Funding Bodies

The three funding bodies for the ESS are the Engineering Student Groups Fund (ESGF), the Engineering Students' Activities Fund (ESAF), and the Engineering Public Good Fund. These funding bodies were put into focus by the existing model and have enabled the ESS to fund unique initiatives that would otherwise not be possible.

The ESGF has seen the rise of student groups within the engineering campus and with that, new and continued success of them. One such example would be the <u>Autonomous</u> <u>Robotic Vehicle Project (ARVP)</u> developing and building an autonomous submarine to complete various tasks underwater for the RoboSub international competition. Funding from ESGF directly went to various computer hardware and more to run more advanced engineering simulations on various aspects of the submarine. This led to ARVP coming second overall in the competition, edging out other universities such as the University of Waterloo and more.

The ESAF has allowed dozens of individual students from all backgrounds to attend various technical and non-technical events, conferences, and competitions across the world. With this, they have brought back what they learned and shared it with fellow engineering students.

Finally, the EPGF has allowed students to take on the role of making engineering a better and safer place. One example would be the recent initiative to provide menstrual products in all women and gender-neutral washrooms in the Mechanical Engineering Building.





Drawbacks

While the existing model has served the ESS and the engineering student body well for the past few years, it does come with numerous drawbacks. Many of these drawbacks will be the focus of the proposed model to ensure the proposed model is as effective for students as possible.

Conferences & Competitions

For this section, we will not be focusing on the Engineering Students' Activities Fund (ESAF) which allows students to go to conferences and competitions on an individual basis - not representing the ESS in an official capacity.

When the existing model was proposed, the ESS had recently left the <u>Canadian</u> <u>Federation of Engineering Students (CFES)</u> and the <u>Western Engineering Students'</u> <u>Societies Team (WESST)</u> due to them taking a political/partisan stance that contravenes our governing policy. As a result, the existing model cut much of the previously-existing funding towards these member organizations, including its membership fees, in exchange for increases in other areas, such as the discipline clubs.

Following CFES's withdrawal from its partisan stance, the ESS rejoined these organizations but has recently struggled financially with both the membership fee but also the costs to send students to their conferences and competitions. Following rejoining, we have looked to send as many students as possible to these conferences and competitions, including the <u>Canadian Engineering Leadership Conference (CELC)</u> and the <u>Western Engineering Competition (WEC)</u>. Unfortunately, we have had to rely extensively on the Faculty of Engineering to provide substantial funding to be able to send students to these conferences and competitions. In the future, we would like to remove reliance on the Faculty of Engineering for funding these initiatives, and to also ensure adequate funding is available from the Faculty for other ESS initiatives or more, should the need arise.

These conferences aid our organization in collaborating with other societies within Canada and provide our students with professional development and experiential learning opportunities nationwide. Alongside the Faculty of Engineering's push towards experiential learning being a key pillar, the ESS wishes to focus extensively on these initiatives in the long term. As a result, the current model lacks the ability for the ESS to easily and securely focus on this initiative without drawing funds from other sources that would traditionally demand funding from non-FAMF revenue sources.





UNIVERSITY OF ALBERTA ENGINEERING STUDENTS' SOCIETY Est. 1920

Funding Bodies

Many of the aforementioned funding bodies within the ESS provide opportunities for student groups and individuals to enact various initiatives that the ESS would otherwise not be able to offer. Unfortunately, due to the recent financial situation of Canada (notably inflation), many student groups are struggling to find adequate funding. The ESGF is not equipped to provide notable funding for many student groups, especially considering the rapid growth in the number of project teams (a.k.a. technical-project student groups) from five (5) to twenty-six (26) over the past four years.

The Faculty of Engineering does provide funding for project teams to apply through the Faculty of Engineering Student Group Fund (FESG Fund). This fund, however, has struggled to keep pace with both the rising costs but also the growth in the number of project teams. The ESS understands that without an outrageous membership fee, we will not be able to adequately fund these groups, but the ESS could be in a position to adequately fund many of the smaller project teams with further funding to the ESGF. The current model does not adequately address the financial constraints of the various student groups on the engineering campus.

Regarding the EPGF, while there have been recent successes, the fund has often been underutilized throughout its existence. This is likely a product of both poor advertising of the fund and its rather vaguely worded policy surrounding it. The fund itself comes from good intentions but has not quite found its footing, and as a result, any future model should focus on ensuring that this fund can be properly expressed.

Health & Wellness/Professional Development

Within the existing model, we have two line items corresponding to funding for the Divisions of Health & Wellness and Professional Development, respectively. On paper, many of the services provided by these Divisions are for the betterment of the student population and to assist students in non-academic areas.

Unfortunately, over the past few years, we have seen both Divisions struggle to even use the minor funding provided by the current model despite the focus on bringing new ideas and initiatives to them. This has been largely due to the difficulties in providing adequate mental health or wellness funding necessary for a noticeable impact which the funding itself would have to be significant. Whereas with the Professional Development side of things, the lack of expertise within the ESS and the various other professional development services offered by the Faculty of Engineering or various other student groups, including discipline clubs. As a result, we are hesitant to any increase in funding in these two areas due to the track record.





Introduction

This section will focus on details about the proposal that do not focus on allocation or other technical aspects of the membership fee.

Mandate & Purpose

As the Engineering Students' Society and the Faculty Association responsible for representing and uplifting the 4700+ engineering undergraduates, our mission is as follows:

To promote professional awareness among engineering students by encouraging a sense of unity and integrity, through the combined efforts of all engineers working together in both social and technical activities.

To achieve this, we endeavor to improve the university experience for all engineering students both on and off campus including advocating for better university education and its associated learning processes.

Reason

The reason for a continued membership fee for engineering undergraduates is to be able to continuously provide vital funding to initiatives, programs, or services that may otherwise be cut in times of economic downturn. Additionally, many of the listed initiatives in the current and proposed model provide key pillars to engineering student groups, engineering student culture, extracurricular activities, and more to students.

The reason for the proposed increase is to be able to expand the various initiatives, programs, or services within the umbrella against financial constraints. Additionally, given the current direction of both the ESS and the Faculty of Engineering, many of the added initiatives align heavily with each other's strategic direction to provide a unified front in creating a better university experience.





Alternative Revenue Sources

As one of the largest student-run organizations on campus and the largest Faculty Association from a financial perspective, the ESS prides itself on having a diverse range of revenue streams to provide key stability. Some of the alternative revenue streams currently employed include:

- Various corporate sponsors for the ESS more broadly and for specific events or initiatives. Sponsorship ranges from \$10k to \$30k depending on the year.
- The annual Career Fair brings in upwards of ninety (90) small to large-sized engineering companies, all of which have to pay for booth fees. The Career Fair typically brings approximately \$65k in profit.
- Merchandise and other sold goods via the GEER Store account for approximately \$30k in profit.
- Ticket sales to help offset the cost of events (including social-focused events, professional development, and more) total approximately \$55k.

See the 2023-24 ESS Annual Budget in the Appendix for more details regarding the revenue sources of the ESS.

Many discipline clubs, which do not fall under the ESS annual budget, employ various revenue generation methods in addition to their FAMF allocation. Some of these methods:

- Various corporate and professional society sponsors, notably the Civil & Environmental Engineering Students' Society, Mining Engineering Student Society, Society of Petroleum Engineers UAlberta Chapter, and Computer Engineering Club.
- Merchandise and other sold goods bring in significant revenue.
- Tickets or program fees to help offset the cost of events or initiatives.

Many student groups (non-discipline clubs), notably the project teams, levy their industry connections and experiential learning focus to gain and maintain various corporate sponsorships. Additionally, many project teams are donated materials, software licenses, and other resources to help offset costs and deviate revenue elsewhere.





Reporting Mechanisms

The ESS maintains that its budget is publicly available online via the website <u>here</u> and various bookkeeping <u>here</u>. The budget outlines the entire membership fee, each line item allocation, its total amount, and where it went in the budget itself. Additionally, during our Fall and Winter semester General Meetings, the ESS details the budget up until that point and provides a financial statement to the membership regarding the current financial standing of the Society.

The ESS informs all incoming first-year students during the Engineering Orientation and all members during our Fall and Winter General Meetings of the membership fee, its allocation, and benefits to students. Additionally, the ESS often discusses the membership fee via anonymous forms such as our Annual Survey and this year, the FAMF Consultation Survey, to gauge student interest and insights into the fee.





Proposal Finances

Amount & CPI Indexing

The ESS proposes the membership fee to be raised to \$20.00 per academic semester (Fall and Winter semesters) and remaining \$0.00 per Spring and Summer semesters for both part- and full-time students.

Additionally, the ESS proposes that fees be indexed annually to the total Canadian Consumer Price Index (CPI) change over a twelve (12) month period. Information regarding CPI may be found <u>here</u>.

Scope

As the Faculty Association is responsible for all engineering undergraduates, this membership fee will be proposed to and for all engineering undergraduate students.

Refund Mechanism

During our consultation with stakeholders and students, we noticed a stronger opposition to the idea of a refund mechanism than anticipated. Many students noted that without losing the ability to access services, initiatives, etc. offered by the ESS and/or FAMF, it would be unfair to the collective body if some students refunded and maintained access to services.

Following deliberation with relevant stakeholders, we have opted to create a more formalized system than the refund mechanism of the existing fee structure. In summary, our refund mechanism will be focused on students wishing to refund having to fill out an annual form in advance of the fee deadline for that corresponding semester. This form will ask for details regarding the reasoning and basic student identification information. The student identification information will be verified by the Faculty of Engineering to ensure that they are a valid engineering undergraduate. The form will be made available via the ESS website.

The philosophy of this approach is to maintain the simplicity of the previous refund mechanism whilst having enough hoops, per se, that an individual would have to go through to refund the fee. This is vital given that the ESS has historically opted, and likely will continue to opt to, not restrict students who refuse from accessing services and other initiatives they would otherwise be blocked from accessing. This lack of blocking services stems primarily from the amount of work and resources it would take to do such.

The ESS is currently developing the initial draft policy for the refund mechanisms.

²⁻³⁰⁰ Donadeo Innovation Centre for Engineering • University of Alberta • Edmonton, AB T6G 1H9





Collection Dates

The proposed fee will be collected beginning September 1st, 2024 and until August 31st, 2028 for a four-year term, where it will be renewed by the ESS once more.

Financial Oversight & Controls

The ESS maintains various policies for guiding and outlining how any funding within the ESS is utilized, FAMF-allocated or otherwise. Moreover, the Office of the Vice President of Finance oversees all finances of the Society, including all allocations of FAMF outside of the ESS (excluding the Discipline Club allocation). Each portfolio account is overseen by the respected executive in partnership with the Vice President of Finance.

All financial expenditures require double-signatures from two of: the President, Vice President of Finance, or Vice President of Internal Affairs. All bookkeeping is reviewed by the Vice President of Finance and the secondary signature prior to any reimbursements. As part of the extensive policy reworking, the ESS will be implementing additional financial practices to ensure good practice.

The annual budget is developed by the Vice President of Finance in partnership with the other executives. The annual budget is presented and ratified by the Board of Directors which accounts for FAMF funds and more. All budgetary information (budget and bookkeeping) is presented via the ESS website with updates being provided to the Board of Directors at request, or during both Fall and Winter General Meetings. Per the Alberta Societies Act, the ESS is audited annually and all records maintained by the Society electronically within recent years, and hard-copies for years past. Per UASU Bylaws, the ESS submits all audited financial documents on an annual basis for review.

For the funding bodies (ESAF, ESGF, EPGF, and the proposed ELIF), the applicants (student groups and/or individuals) are required to submit proposals to the Undergraduate Funding Committee (UFC). The UFC consists of members of the Board of Directors who adjudicate the funds and receive the funding proposals. The UFC is governed by the policies found in the Appendix and such policy is currently being reworked to better the decision-making processes. The ESS will require detailed reports indicating how the funds have been used by the recipients for funds via funding bodies.

All FAMF funds are held separately from the operating funds of the Society. This separation ensures transparency and prevents misuse of funds.

²⁻³⁰⁰ Donadeo Innovation Centre for Engineering • University of Alberta • Edmonton, AB T6G 1H9





Proposal Allocation

This section describes the specific proposed allocation of the membership fee and goes into detail regarding each line item. Each item will be detailed with the qualitative rationale for the item whereas the <u>Consultation Survey Result</u> will provide data supporting the rationales from a quantitative perspective.

Overall Allocation

See Table 2 (on the next page) for the overall allocation details with brief descriptions of all items. For comparison purposes, the existing model may be found in Table 1 (pg. 7). See Figure 1 for a visual breakdown of the overall allocation.

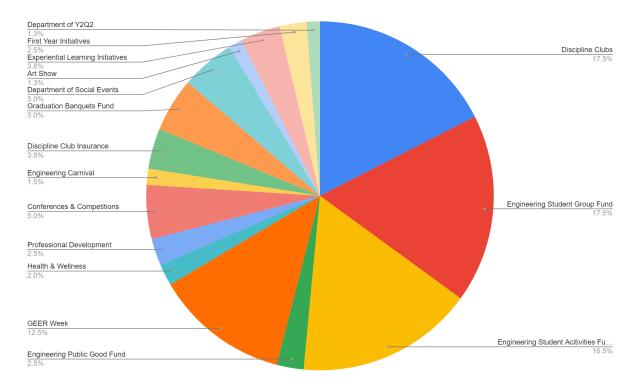


Figure 1 - Pie Chart of Overall Allocation







FAMF Proposal

Page 20

Allocation:	Description:	Amount (%):	Amount ² :
Discipline Clubs	Allocated to the Discipline Clubs.	-	-
	60% is allocated through equal distribution.	10.50%	\$ 2.10
	40% is allocated on a per capita basis.	7.00%	\$ 1.40
Engineering Student Groups Fund (ESGF)	Distributed to student groups (non-Discipline Clubs) through the Undergraduate Funding Committee (UFC).	17.50%	\$ 3.50
Engineering Students' Activities Fund (ESAF)	Distributed to individuals wishing to partake in activities (conferences, competitions, etc.) through the Undergraduate Funding Committee (UFC).	16.50%	\$ 3.30
GEER Week	Covers the expenses of the annual GEER Week.	12.50%	\$ 2.50
Conferences and Competitions	Covers the expenses of sending students to engineering conferences and competitions. Covers the expenses of the University of Alberta Engineering Competition (UAEC).	5.00%	\$ 1.00
Department of Social Events	Covers the expenses of social events. Please note that this is allocated to the Department of Social Events - not the Office of Social Events ³ .	5.00%	\$ 1.00
Graduation Banquets Fund	Distributed to the various Graduation Banquets hosted by the Discipline Clubs on a per capita basis. Should the ESS create a collective Graduation Banquet, this fund may be used for that.	5.00%	\$ 1.00
Discipline Club General Liability Insurance	Distributed equally to all of the Discipline Clubs to subsidize partially or completely their general liability insurance.	3.75%	\$ 0.75

² Based on the \$20.00 per term fee.
 ³ ESS is renaming Divisions to Departments in a policy rework, set to finish by the fee referendum.







FAMF Proposal

Page 21

Allocation:	Description:	Amount (%):	Amount:
Experiential Learning Initiatives Fund (ELIF)	Distributed to student groups (including Discipline Clubs) to cover the operating expenses of experiential learning programs through the Undergraduate Funding Committee (UFC).	3.75%	\$ 0.75
Engineering Public Good Fund (EPGF)	Distributed to individuals wishing to conduct initiatives for the public good through the Undergraduate Funding Committee (UFC).	2.50%	\$ 0.50
Professional Development	Covers the expenses of professional development services provided.	2.50%	\$ 0.50
First Year Initiatives	Covers the expenses of initiatives targeted towards first-year engineering students, including the First Year Engineering Club (FYEC) ⁴ .	2.50%	\$ 0.50
Health and Wellness	Covers the expenses of the health and wellness services provided.	2.00%	\$ 0.40
Engineering Carnival	Covers the expenses of the annual Engineering Carnival.	1.50%	\$ 0.30
Art Show	Covers the expenses of the annual Art Show.	1.25%	\$ 0.25
Y2Q2 Initiatives	Covers the expenses of initiatives targeted towards engineering students enrolled in the Year 2 Qual 2 (Y2Q1) program.	1.25%	\$ 0.25

Table 2 - Proposed Allocation

²⁻³⁰⁰ Donadeo Innovation Centre for Engineering • University of Alberta • Edmonton, AB T6G 1H9



⁴ Due to concerns regarding the FYEC's efficiency and capabilities, the ESS has opted to remove its status as a discipline club to have more oversight over the organization and to provide proper resources.



UNIVERSITY OF ALBERTA ENGINEERING STUDENTS' SOCIETY Est. 1920

Discipline Clubs

General

As noted in the <u>benefits section of the existing model</u>, Discipline Clubs are the lifeblood of the engineering student body. They provide not only targeting advocacy abilities that the ESS cannot, but also a vast array of services, events, and initiatives targeted toward their membership for a more personalized engineering experience. For many students, the Discipline Clubs are the first point of contact and are a provider of many day-to-day services. Funding for these organizations would see direct impacts on the daily lives of all engineering students.

As listed earlier, some examples of initiatives completed by the Discipline Clubs include:

- Electrical Engineering Club's <u>Certificate in Hardware Design (EECERT)</u> or <u>scholarships</u>.
- <u>Relaxing lounge space ("dirt den")</u> filled with games, foosball, and more for students to enjoy as organized by the Civil & Environmental Engineering Students' Society, Mining Engineering Student Society, and Society of Petroleum Engineers UAlberta Chapter.
- Alberta's largest student-run hack-a-thon <u>HackED</u> hosted by the Computer Engineering Club has grown to new heights over the recent years.
- Annual Popsicle Stick Bridge Competition targeted towards lower-year students, hosted by the Civil & Environmental Engineering Students' Society.
- Technical and guest speaker events, including various industry or research socials.

Following consultation with the Discipline Clubs, we have opted to change the split of per capita vs. equal distribution. In the current fee structure, fifty percent (50%) is split based on the per capita of each Discipline Club and the other fifty percent (50%) is split equally amongst all the Discipline Clubs. This system aided the smaller Discipline Clubs primarily and avoided the previous major discrepancy between the largest and smallest organizations.

Our new proposal now has sixty percent (60%) being split equally amongst all of the Discipline Clubs and the other forty percent (40%) being split per capita⁵. This is to act as an equalization program to assist the smaller Discipline Clubs which often struggle with revenue generation compared to the larger Discipline Clubs.

²⁻³⁰⁰ Donadeo Innovation Centre for Engineering • University of Alberta • Edmonton, AB T6G 1H9



⁵ This per capita basis is relative to the entire engineering undergraduate population enrolled in a discipline/program. See <u>here</u> for context.



General Liability Insurance

As a product of the Alberta Provincial Government cutting funding for the University of Alberta, the associated cuts included removing student groups from the collective general liability insurance. For context, any student group which held more than \$5k worth of assets and maintained a bank account has to now have their general liability insurance plan.

The majority of the Discipline Clubs would meet this threshold and be required to purchase general liability insurance as an organization. However, due to them not being registered legal entities (similar to the ESS as a registered Society under the <u>Societies</u> Act), obtaining insurance was often difficult and expensive. Numerous Discipline Clubs noted that their insurance expenses often covered anywhere from fifty percent (50%) to as high as ninety percent (90%) of their FAMF allocation.

To combat this, the ESS proposes to subsidize the general liability insurance plans of the Discipline Clubs. The funds will be split equally and each Discipline Club will be able to submit an invoice or receipt for their annual insurance. The ESS will cover or reimburse the cost of the insurance plan or their split amount from the total FAMF amount, whichever is lower.

All excess funds will be used to cover the ESS general liability insurance. Excess funds beyond this may be used at the discretion of the Vice President of Finance, with preference given towards allocating these excess funds to one of the funding bodies.





Engineering Student Groups Fund (ESGF)

The ESGF provides the opportunity for engineering-based student groups to apply for funding for their operations, conferences, competitions, and more. Student groups contribute significantly to student life and play a major part in building the engineering student community within the engineering campus. Many of the engineering student groups may be found <u>here</u>.

This fund is not accessible to the Discipline Clubs given that they have guaranteed funding already through the fee. The fee is administered by the Undergraduate Funding Committee (UFC) - a subcommittee of the ESS Board of Directors.

Currently, applicant groups submit applications and do a presentation to the UFC which illustrates their financial need, purpose as a group, and more. The UFC then deliberates and determines the amount of funding to allocate to the group. Recently and as part of the ESS policy rework, this process is being adjusted to a points-based system to ensure consistency year-by-year as the Board changes and to quantify requirements for funding. Draft policy for the new ESGF processes may be found in the Appendix which on its current schedule will be enacted by the fee referendum.

Engineering Students' Activities Fund (ESAF)

The ESAF enables individual students to apply for funding to help offset the costs of attending and engaging in various activities such as conferences, competitions, and more across Canada and the world more broadly. Providing students with the opportunity to develop themselves in environments not akin to university lectures and expose them to individuals and initiatives across the world is vital. Recent examples of activities our students have attended via this fund include:

- Canadian Chemical Engineering Conference (CCEC) 2022
- Energy Disruptors' UNITE Conference 2022
- Roblox Developers' Conference (RDC) 2022

This fund is not accessible to any student group - only individuals. Student groups wishing to send members to conferences or competitions must do so through the ESAF. The fee is administered by the Undergraduate Funding Committee (UFC) - a subcommittee of the ESS Board of Directors.

Currently, applicant groups submit applications and do a presentation to the UFC which illustrates their financial need, purpose as a group, and more. The UFC then deliberates and determines the amount of funding to allocate to the group. Recently and as part of the ESS

²⁻³⁰⁰ Donadeo Innovation Centre for Engineering • University of Alberta • Edmonton, AB T6G 1H9





policy rework, this process is being adjusted to a points-based system to ensure consistency year-by-year as the Board changes and to quantify requirements for funding. Draft policy for the new ESAF processes is currently being drafted.

GEER Week

As the ESS' crown jewel and dating back to 1942, GEER Week serves as one of the University of Alberta's longest-running student-run events. It has the various Discipline Clubs, along with teams representing students in first-year and Y2Q2, compete against each other in various events over a week to claim points and hopefully the title of champion of GEER Week. Some of the events in GEER Week include:

- Opening Ceremony
- Battle of the Bands
- Are You Smarter than a First Year
- Drag Show
- Technical Display
- Movie Night
- Engineering Banquet

GEER Week serves as perhaps the most important social event of the year for engineering and often is an event to remember well beyond your years within engineering. Alumni continuously year-by-year refer back to their time during their GEER Weeks - this is something that we wish to engrave into today's students. Equally important, GEER Week serves as one of the most unique events on campus for engineering students and while it pins the disciplines together, it brings all engineering together in doing so.

Continued funding of legacy events is vital and the continued funding towards GEER Week will provide students with an opportunity to create long-lasting memories that hopefully outshine the hardship found in engineering. The increase in the overall membership fee and maintaining the percentage allocation will allow the ESS to host better GEER Weeks than imagined before.





Conferences & Competitions

The ESS sends numerous delegates to conferences and competitions hosted by the <u>Canadian</u> <u>Federation of Engineering Students (CFES)</u> and <u>Western Engineering Student Societies Team</u> (WESST). Some of these conferences and competitions include:

- <u>Conference on Diversity in Engineering (CDE)</u> which aims to develop knowledge surrounding the variety of individuals, cultures, and perspectives found within the engineering fields, specifically the engineering undergraduate education. The ESS sends numerous students to attend this conference every year and has greatly aided our EDID efforts within our organization.
- <u>Canadian Engineering Leadership Conference (CELC)</u> which aims to be a platform for student leaders to share their experiences and knowledge to ultimately better the representation and offered services for all Canadian engineering students. The ESS sends numerous students to this conference every year, including many up-and-coming student leaders.
- <u>Western Engineering Competition (WEC)</u> is the annual technical and non-technical series of competitions held amongst the western provinces' engineering schools that has each school compete against one another in various categories. Many of our students have noted the positive impact this event has had on them and their professional development outside of schooling.
 - The <u>Canadian Engineering Competition (CEC)</u> is the successor to the WEC and sees the victors from the WEC as well as the other Canadian regional competitions.

Our ability to send students to these conferences and competitions is fueled by FAMF. Continued success in the competitions and knowledge gained through conferences has proven beneficial to the ESS and student body at large.

Additionally, this allocation would assist in funding the <u>University of Alberta Engineering</u> <u>Competition (UAEC)</u>, our precursor to the WEC, which sees our students compete against one another in various technical and non-technical categories. Continued funding for this event would aid student's professional development and application of technical and non-technical engineering skills.





Social Events

To provide a silver lining of fun and enjoyment around not only the membership fee but the ESS more broadly, we are proposing funding the Department of Social Events. This Department focuses on the brainstorming, planning, and execution of social-focused events that contrast their professional development and academic counterparts.

The engineering undergraduate programs are well known as incredibly difficult and mentally taxing on their students. To address this and ensure that all students can have an enjoyable university experience, we would like to ensure that this Department has continuous funding into the future to ensure that regardless of the financial situation of the ESS, enjoyable social events would continue to be available to our students and the student body more broadly.

Graduation Banquets Fund

Many Discipline Clubs host graduation banquets as a way for their respected graduates to celebrate and look back on their engineering university experience. Unfortunately, following COVID-19 we have seen significant difficulty with maintaining high-quality events and affordable ticket costs.

To counter this, the ESS is proposing adding a Graduation Banquets Fund to be distributed to Discipline Clubs (or groups of them should they combine graduation banquets) on a per capita basis to help offset the expenses of these events. Should in the future, the ESS choose to host one collective graduation banquet in partnership with all Discipline Clubs, this fund may be used to fund that event instead.

The ESS understands that this fund may appear unfair to the lower students who are offsetting the cost of an event accessible only to graduates. However, this fund intends to be a long-term addition to the membership fee as to naturally incite the idea of "paying it forward". Our hope with this fund is to make the banquets more accessible and affordable for all graduates to ensure one final masterpiece event to end their university experience before convocation.





Experiential Learning Initiatives Fund

The Experiential Learning Initiatives Fund (ELIF) would be the fourth major funding body within the ESS, alongside the ESGF, ESAF, and EPGF administered by the UFC. The idea behind this fund is to provide student groups (or students directly) the opportunity to request funding to subsidize the expenses endured by experiential learning programs or initiatives. For those unaware, experiential learning is the process of learning through experience or doing; hands-on learning is a form of experiential learning, for reference.

The Faculty of Engineering is moving towards experiential learning being at the forefront of the engineering undergraduate education and the ESS believes strongly that this path is for the betterment of the engineering education. To aid in this, we believe that this fund would enable student groups, primarily the Discipline Clubs, to offer experiential learning opportunities to aid in the student education process.

Currently, a handful of initiatives exist that would best illustrate the experiential learning initiatives intended for this fund:

- The Electrical Engineering Club's <u>Certificate in Hardware Design (EECERT)</u> is a module-based program designed to teach lower-year students the basics to be proficient in hardware design topics, such as PCB design and more. The program is intended to be supplementary to the electrical engineering education and upon completion, students will receive a certificate to be used on their résumé, LinkedIn, etc.
 - The program is currently subsidized by the Electrical & Computer Engineering (ECE) Department, however, future funding is uncertain. Funding from the ECE Department does however remove potential funding for other initiatives.
- The <u>Computer Engineering Club's HackED</u> is one of Alberta's largest student-run hack-a-thons. For those unaware, a hackathon is an event where participants are encouraged to design, create, and/or build ideas to be engineered (often through software or electronics) to solve a problem. Many students across engineering (and the student body more broadly) participate in HackED and have used the event to form connections, build up their technical skills, and network with industry professionals.

The ESS proposes funding towards this new fund to help inspire and provide resources to host a wide range of new experiential learning initiatives to provide as many opportunities to develop students as possible. Currently, the policy about this fund is in the ideation phase but will likely be similar in scope to the ESGF (with the difference being it is open to Discipline Clubs).

²⁻³⁰⁰ Donadeo Innovation Centre for Engineering • University of Alberta • Edmonton, AB T6G 1H9





Engineering Public Good Fund

The Engineering Public Good Fund (EPGF) enables individual students to enact change for the betterment of the engineering community and public more broadly. The fund intends to provide resources and empower students to create positive change for the world, no matter how large or small that change is. One recent example of this fund being utilized is the distribution of menstrual products within the women's and gender-neutral washrooms within the Mechanical Engineering Building.

As mentioned in the <u>Drawbacks section of the current model</u>, the EPGF has not seen full utilization nor proper advertising to the engineering community over the previous years. Combined with a rather vague policy which, while having good intentions, has made it a difficult fund to properly disburse from. Nonetheless, the ESS believes that the fund comes from positive intentions and does believe that with proper advertising and cleaning up policy, the fund will allow for it to succeed in the future.

For the above reasons, the ESS is proposing to decrease the percentage allocation to the fund but maintain the dollar amount of the proposed initial fee (in other words, before CPI indexing) to the current \$10.00 fee. The hope with this is to provide the EPGF with the ability to succeed and to create reasons for increases in the future.





Professional Development

The Department of Professional Development hosts and supports various professional development initiatives and opportunities intended for students to develop their non-technical skills. Some of the skills and objectives of this Department include career-building skills, professional awareness, and more. To best describe these initiatives, it is to prepare students for their careers after graduation.

As mentioned in the <u>Drawbacks section of the current model</u>, the Department of Professional Development has struggled historically and especially following COVID-19 with creating services that rival the quality of the Faculty of Engineering or other organizations. As a result, the Department has struggled with utilizing the full extent of the existing fee allocation towards Professional Development. However, due to the increased focus on experiential learning within the ESS, we are looking to re-allocate this fund towards more ESS-provided experiential learning initiatives alongside many of the existing Professional Development initiatives. These collectively will provide many opportunities for students to develop their professional capabilities and prepare themselves for a prosperous career following graduation.

As a result, the ESS is proposing decreasing the percentage allocation to this item but maintaining the dollar amount of the proposed initial fee (in other words, before CPI indexing) to the current \$10.00 fee. This is to provide ample opportunity for Professional Development to safely utilize a similar allocation given its more expanded purpose.





First Year Initiatives

First-year engineering students represent a significant portion of the total engineering undergraduate population. Moreover, the first-year engineering program is one that unites the majority of the engineering student population through the shared experience, for better or worse. Because of this, it is important that the ESS prioritizes initiatives targeted toward first-year engineering students to ensure that a sense of unity is developed but also to provide resources and services to first-year students directly.

Previously, the First Year Engineering Club (FYEC) was recognized as a Discipline Club that represented all first-year and transfer students for the ESS. However, the ESS has opted to remove its status as a Discipline Club and to instead operate it more akin to a subcommittee of the ESS Executive. This was mainly a product of poor financial oversight of the FYEC and poor financial decisions of the FYEC more broadly. As a result of this, the FYEC would lose its funding allocation from the Discipline Club allocation of FAMF.

To alleviate the concern of no funding or resources being allocated to the FYEC, the ESS is proposing the First Year Initiatives line item. This funding would be allocated to initiatives targeted towards first-year students and the operational budget of the FYEC more broadly. The allocation percentage is based on the dollar amount with the initial proposed \$20.00 fee with reference to the FYEC expenses and other first-year initiatives currently within the ESS.

In general, the funding for First Year Initiatives allows for the ESS to allocate funding to a diverse range of initiatives targeted towards first-year students. Additionally, it allows for funding to still be allocated towards the FYEC to allow for first-year-led initiatives.





Health & Wellness

The Department of Health & Wellness provides various services including workshops, training, and wellness activities for engineering students throughout the entire academic year. Many of these initiatives are designed to provide students with resources to help alleviate the stress induced by the engineering programs. University students are at an elevated risk of negative mental health outcomes relative to the average person, with the risk for engineering students being especially acute.

Allocation for Health & Wellness initiatives will provide funding for many initiatives currently successfully hosted by the ESS. However, as mentioned in the <u>drawbacks section for the current model</u>, the current amount of funding is underutilized in addition to much of the allocation not being in the spirit of the allocation. As a result, the ESS is proposing both a decrease in a percentage allocation compared to the existing model and a decrease in the dollar amount of the initial \$20.00 fee relative to the existing model.

This decrease should still allow for adequate funding for the existing initiatives but also provide additional funding for other initiatives within the fee and ESS more generally. To further alleviate concerns, the Faculty of Engineering has signified that they are increasingly willing to provide funding for Health & Wellness events hosted by the ESS. In addition to partnering with the ESS on future events and wellness-based events.





Engineering Carnival

The Engineering Carnival is the annual student clubs fair hosted by the ESS in the beginning of the Fall semester that has all engineering student groups. It welcomes students to campus and exposes them to a variety of opportunities within our engineering community. Additionally, the Engineering Carnival has been the host of various philanthropic events such as charity dunk tanks and more to give back to the community.

Students have regarded the event has been crucial for them knowing about the various student groups and opportunities on campus and have credited it for them getting involved. Continued funding for this event will provide the resources necessary to adequately share the various engineering opportunities for future students.

The Engineering Carnival has had a relatively consistent budget over the past few years, minus inflation, and as a result we are able to easily predict the allocation requirement. The ESS is proposing a decrease in percentage allocation but an increase in dollar allocation relative to the \$20.00 initial fee.

Art Show

The Engineering Art Show is an annual tradition held annually in the middle of the Winter semester. Within engineering, it can be easy to forget about the arts due to the technical nature of the programs. This tradition provides students (engineering or otherwise) the ability to express their creative avenues in events, art displays, and more.

As a legacy event, it was deemed important that funding be provided to ensure the event is continued into the future. The amount was determined by the average annual budget of the event seen over the past few years; the dollar amount and resulting percentage allocation was determined from this.





Y2Q2 Initiatives

The Year 2 Qual 2 (Y2Q1) program is the program that students enroll in if they did not have a competitive PAF⁶ but still had a high enough GPA to remain in the engineering program. By the nature of the program's existence, it is unfortunately often forgotten about by others and/or belittled. To challenge these preconceived notions, the ESS has focused extensively on providing resources and opportunities to specifically students enrolled in the Y2Q2 program. These have the benefits of creating a space of unity amongst the students enrolled in the program, but also embracing them into the larger engineering community.

Funding for these initiatives would be utilized by the Department of Y2Q2. The amount was determined by the average annual budget of the event seen over the past few years; the dollar amount and resulting percentage allocation were determined from this.

²⁻³⁰⁰ Donadeo Innovation Centre for Engineering • University of Alberta • Edmonton, AB T6G 1H9



⁶ PAF is calculated using your GPA and dropped classes; for most students, it is equal to your GPA.



Budget

The ESS annual budgets from the previous under the existing fee model may be found in the Appendix. Brief discussions of the current budget will be covered in this section.

Current Budget

The ESS annual budget is split across eight different portfolios and subdivided into various accounts for each Department and other initiatives. The budget details each initiative and its subsequent items for both revenues and expenses. As of Nov. 22nd, 2023, the ESS is projected to account for an annual budget of approximately \$420k. See Figures 2, 3, and 4 for a high-level breakdown of the ESS annual budget for the 2023-24 fiscal year. See the Appendix for the PDF budget and numerical data.

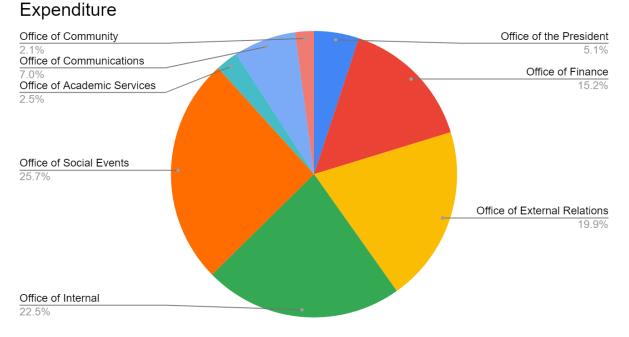


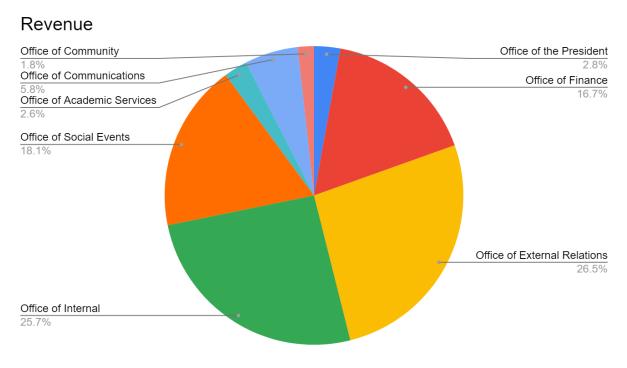
Figure 2 - Current Budget Expenditures

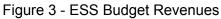




FAMF Proposal

Page 36









Revenue (FAMF vs. Non-FAMF)

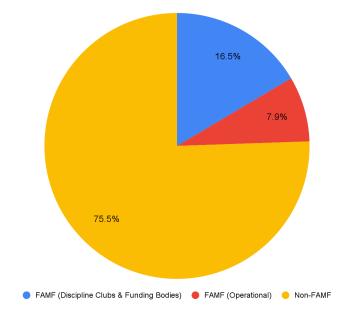


Figure 4 - Revenue Comparison of FAMF vs. Non-FAMF





Revenue (FAMF vs. Non-FAMF) (Operating Exclusive)

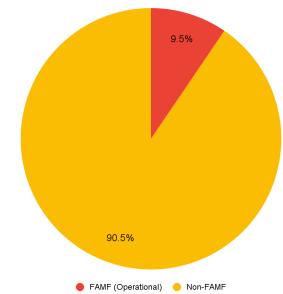


Figure 5 - Revenue Comparison of FAMF vs. Non-FAMF (ESS-exclusive Operating Revenue)





Expenditure and Revenue

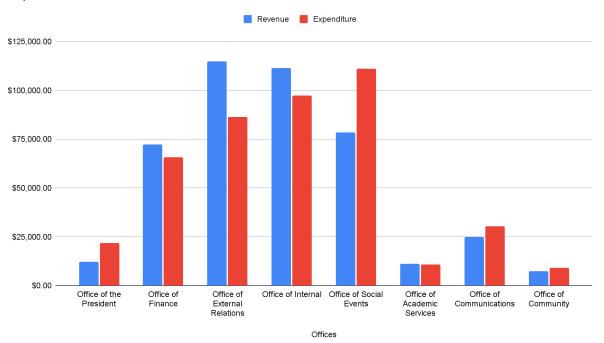


Figure 6 - ESS Budget Expenditures & Revenues





Office of the President

See Figures 4 and 5 for the expenditures and revenues of the Office of the President portfolio for the current fiscal budget.

ESS Supplementary Fund Revamping ESS Office Oilers Games 9.1% 41.1% Exec/BoD/AGM Meeting... Advocacy and Research 21.8% 0.9% Contingency Engineering Orientation **CRO** Honorarium Elections Forums 2.3% Campaign expenses 1.8%

Expenditure

Figure 7 - Office of the President Expenditures





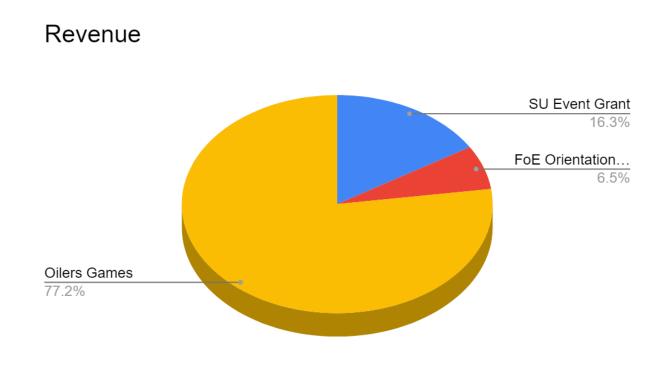


Figure 8 - Office of the President Revenues

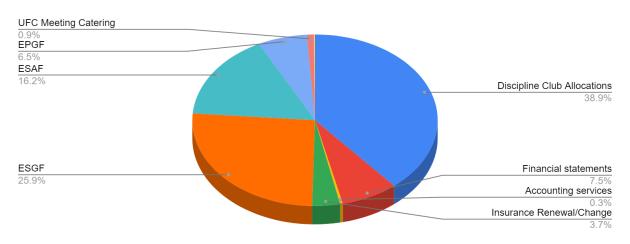


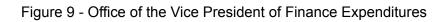


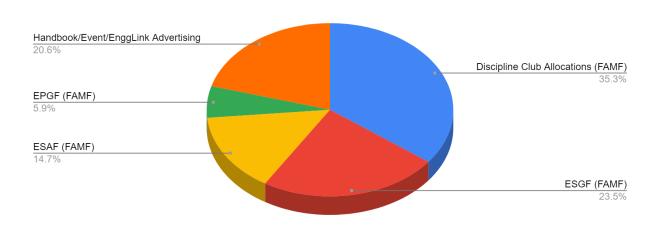
Office of the Vice President of Finance

See Figures 6 and 7 for the expenditures and revenues of the Office of the Vice President of Finance portfolio for the current fiscal budget.

Expenditure







Revenue

Figure 10 - Office of the Vice President of Finance Revenues





FAMF Proposal Page 43

Office of the Vice President of External Relations

See Figures 8 and 9 for the expenditures and revenues of the Office of the Vice President of External Relations portfolio for the current fiscal budget.

Expenditure

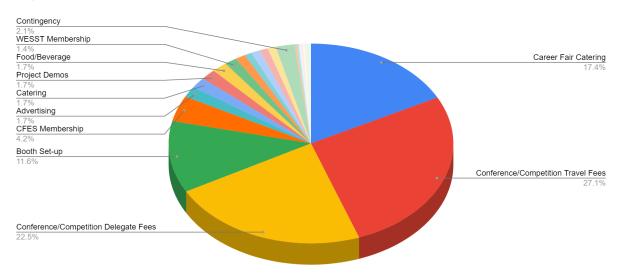


Figure 11 - Office of the Vice President of External Relations Expenditures

Revenue

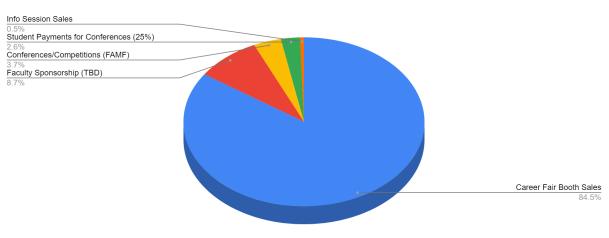


Figure 12 - Office of the Vice President of External Relations Revenues





FAMF Proposal Page 44

Office of the Vice President of Internal Affairs

See Figures 10 and 11 for the expenditures and revenues of the Office of the Vice President of Internal Affairs portfolio for the current fiscal budget.

Expenditure

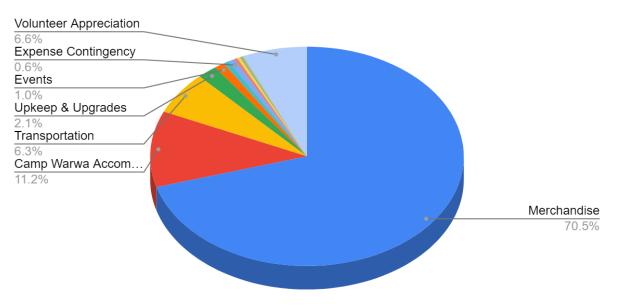


Figure 13 - Office of the Vice President of Internal Affairs Expenditures





Revenue

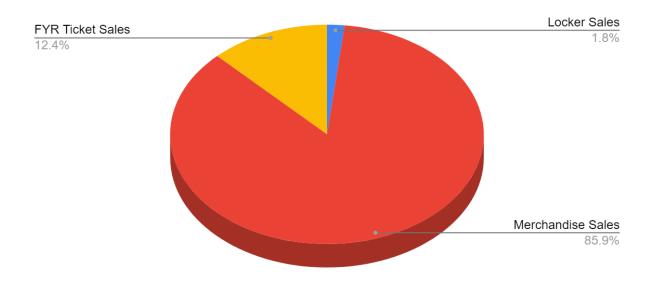


Figure 14 - Office of the Vice President of Internal Affairs Revenues





Office of the Vice President of Social Events

See Figures 12 and 13 for the expenditures and revenues of the Office of the Vice President of Social Events portfolio for the current fiscal budget.

Expenditure

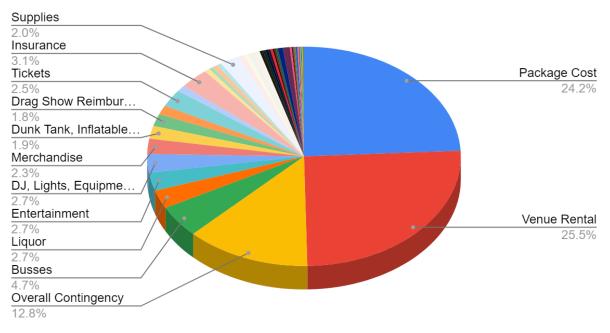


Figure 15 - Office of the Vice President of Social Events Expenditures





Revenue

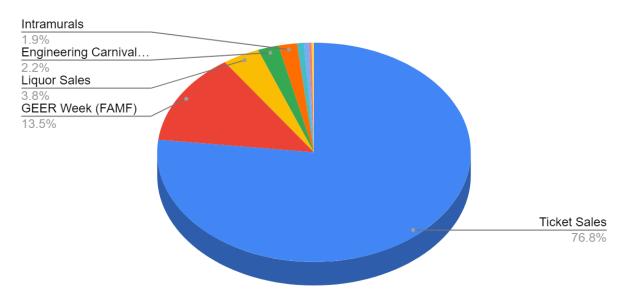


Figure 16 - Office of the Vice President of Social Events Revenues





FAMF Proposal Page 48

Office of the Vice President of Academics & Services

See Figures 14 and 15 for the expenditures and revenues of the Office of the Vice President of Academics & Services portfolio for the current fiscal budget.

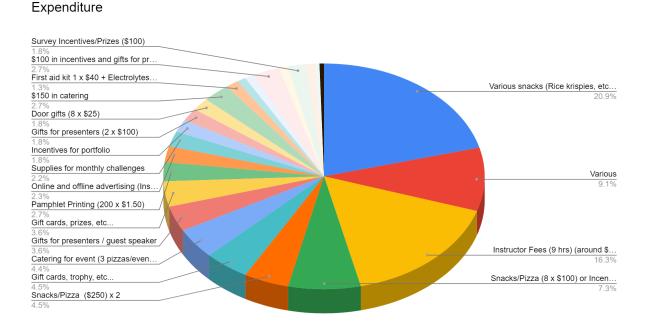


Figure 17 - Office of the Vice President of Academics & Services Expenditures





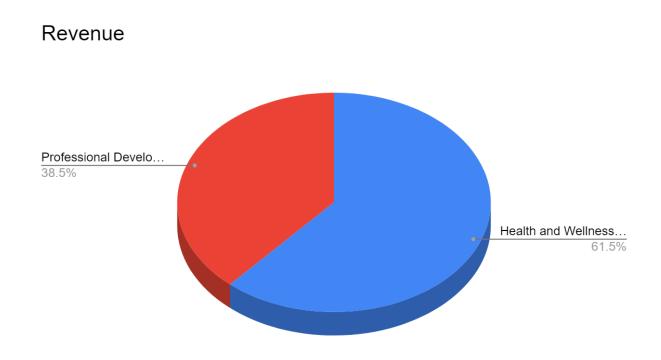


Figure 18 - Office of the Vice President of Academics & Services Revenues

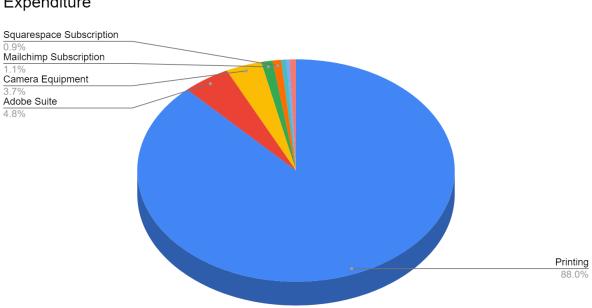




FAMF Proposal Page 50

Office of the Vice President of Communications

See Figure 16 for the expenditures of the Office of the Vice President of Communications portfolio for the current fiscal budget. This portfolio is projected to have a singular revenue source of the yearbook sales totalling \$25,000.



Expenditure

Figure 19 - Office of the Vice President of Communications Expenditures





Office of the Vice President of Community

See Figures 17 and 18 for the expenditures and revenues of the Office of the Vice President Community portfolio for the current fiscal budget.

Expenditure

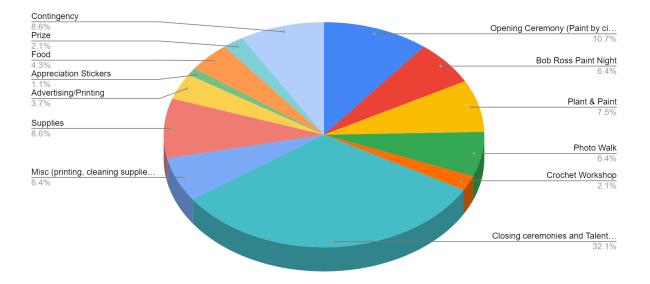


Figure 20 - Office of the Vice President of Community Expenditures





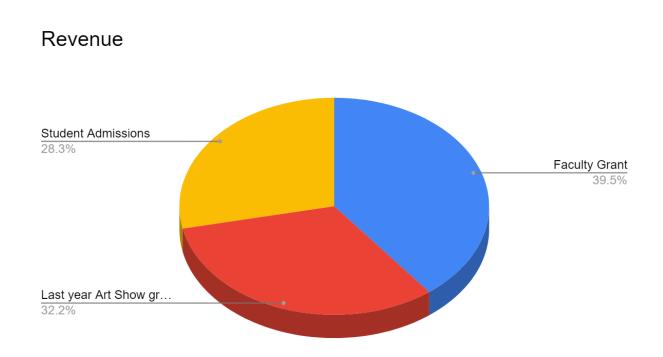


Figure 21 - Office of the Vice President of Community Revenues





Future Budget

See Appendix for current budget using the proposed FAMF allocation model and fee amount.





Letters of Endorsement

Executive Team

The following page includes the letter of endorsement of the FAMF Proposal from the 2023-24 Executive Team for the ESS.







Students' Council University of Alberta Students' Union (UASU) Students' Union Building, University of Alberta 8900 - 114 Street NW Edmonton, AB T6G 2J7

Letter of Endorsement - FAMF Proposal

Hello Students' Council,

The Executive Team for the Engineering Students' Society, we wish to express our fullest support and endorsement of the Faculty Association Membership Fee (FAMF) Proposal. This proposal provides ample opportunity for the ESS to succeed in future years and ensures that the ESS has the resources necessary to provide critical services to the engineering student body.

This proposal was made in consultation with our entire executive team and takes into account the careful considerations for the future and current direction of the Society.

We are excited to see this membership fee proposal take the next steps. Thank you all for your time and consideration of this proposal.

Executive Committee Engineering Students' Society of the University of Alberta

Signatures on the next page.







FAMF Proposal Page 56

Signatures:

Jayden Brooks Co-President

Carlo Miguel Suante Co-Vice President of Academics & Services

Megan Veldhuis Co-Vice President of Communications

Elly Bordian Co-Vice President of Community

Aamir Mohamed Co-Vice President of External Relations

Cade Mah Co-Vice President of Finance

Aneesha Mahajan Co-Vice President of Internal Affairs

Ciara Greig Co-Vice President of Social Events Katherine Lam-Tran Co-President

Tri Nguyen Co-Vice President of Academics & Services

Taha Zafar Co-Vice President of Communications

Micah Lim Co-Vice President of Community

Mikael Schmidtke Co-Vice President of External Relations

Harrison Pang Co-Vice President of Finance

Shreya Madan Co-Vice President of Internal Affairs

Michael Chang Co-Vice President of Social Events





Board of Directors

The following page includes the letter of endorsement of the FAMF Proposal from the 2023-24 Board of Directors for the ESS.





Students' Council University of Alberta Students' Union (UASU) Students' Union Building, University of Alberta 8900 - 114 Street NW Edmonton, AB T6G 2J7

Letter of Endorsement - FAMF Proposal

Hello Students' Council,

Following an extensive consultation and proposal development process that included thorough discussions with the various stakeholders, including the Board of Directors, we are pleased to announce our formal endorsement of the FAMF proposal.

The Board of Directors has been extensively involved with this proposal since its inception, including determining the path of either renewing the existing fee or recreating it as presented. Following this, the Board of Directors has, in partnership with the Executive Committee, conducted its own consultation internally and externally through various means to help guide the decision-making processes. After this and much deliberation, we have developed the current proposal as follows and are excited to see the next step in this proposal.

The Board of Directors represents the needs of all 4700+ engineering undergraduate students, with specific representation for students of the various engineering disciplines and soon other student minority groups. We believe that this proposal can best serve the current direction of the Society and ensure that the ESS remains the gold standard of organizational capability on campus.

Board of Directors Engineering Students' Society of the University of Alberta

Signatures on the next page.





UNIVERSITY OF ALBERTA ENGINEERING STUDENTS' SOCIETY Est 1920

FAMF Proposal Page 59

Board of Directors Signatures:

Jayden Brooks Co-President

Carlo Miguel Suante Co-Vice President of Academics & Services

Megan Veldhuis Co-Vice President of Communications

Elly Bordian Co-Vice President of Community

Aamir Mohamed Co-Vice President of External Relations

Cade Mah Co-Vice President of Finance

Aneesha Mahajan Co-Vice President of Internal Affairs

Ciara Greig Co-Vice President of Social Events

Gursher Pannu Co-President, Chemical Engineering Students' Society

Sheila Co Co-President, Chemical Engineering Students' Society

Ethan Franz Co-President, Computer Engineering Club

Ethan Caume President, Electrical Engineering Club Katherine Lam-Tran Co-President

Tri Nguyen Co-Vice President of Academics & Services

Taha Zafar Co-Vice President of Communications

Micah Lim Co-Vice President of Community

Mikael Schmidtke Co-Vice President of External Relations

Harrison Pang Co-Vice President of Finance

Shreya Madan Co-Vice President of Internal Affairs

Michael Chang Co-Vice President of Social Events

Justina Rubia Co-President, Chemical Engineering Students' Society

Delaney MacIntosh President, Civil & Environmental Engineering Students' Society

Eric Khumbata Co-President, Computer Engineering Club

Yeh-In Kang President, Engineering Physics Club

See next page.





FAMF Proposal Page 60

Board of Directors Signatures (continued):

Jess Manoj President, First Year Engineering Club

Tom Betts Co-President, Materials Engineering Students' Society

Lauren Dara Co-President, Mechanical Engineering Club

Jaidyn Klug-Weisbeck Co-President, Mining Engineering Club Patryk Szmuc Co-President, Materials Engineering Students' Society

Emma Stevens Co-President, Mechanical Engineering Club

David Marigsa Co-President, Mining Engineering Club

Colby Pilling President, Society of Petroleum Engineers UAlberta Chapter





Consultation Survey Results

This section briefly outlines and explains the consultation survey results we received from the student body. You may find the survey <u>here</u>. Each subsection will be given both a neutral explanation of the results and an analysis of the results for the purpose of the proposal.

The survey provided a quick neutral summary of the existing model to educate students who were previously unaware of the fee and to ensure educated responses.

Overview

There were a total of 245 responses recorded for the survey which is similar to past ESS surveys, including the 2020-21 FAMF Proposal, and represents approximately 5.2% of engineering students. Numerous emails were sent out to students promoting the survey in addition to various social media posts.

General Results

The survey revealed that 57.6% of engineering students were unaware that they were paying a fee towards the ESS. Additionally, it revealed that 55.5% of students are willing to support the current fee regardless of an opt-out/refund mechanism, with another 28.6% supporting the fee on the condition of an opt-out/refund mechanism existing. See Figures 1 and 2.

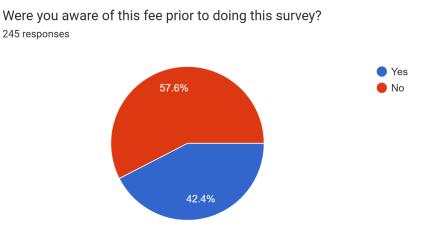


Figure 22 - Awareness of Existing Fee





Are you willing to pay this fee? 245 responses

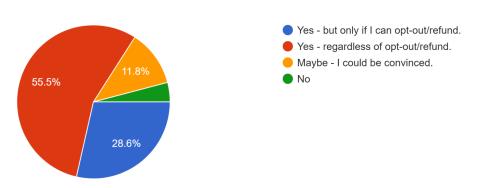


Figure 23 - Willingness for Existing Fee

The results from Figure 2 demonstrate that, under the current model, students are willing to pay for the FAMF fee. While naturally this does not assume that they are willing to pay for a new fee or allocation, it does support the idea that FAMF in its current form is popular amongst students. Additionally, it leads us to believe that students would be open to the idea of a new membership fee given its support of the current fee.

Analyzing which of the existing uses of the funds are well known by students, we see that the Discipline Clubs and GEER Week are known significantly well by students. Whereas the Engineering Public Good Fund and Engineering Student Group Fund rank poorer. See Figure 3. This contrasts with what students believe is most important to student life, where we see more drift. See Figure 4.





The FAMF fee goes towards supporting a variety of engineering groups and initiatives within the faculty. Please select the groups and initiatives that you have heard about on campus. ²⁴⁵ responses

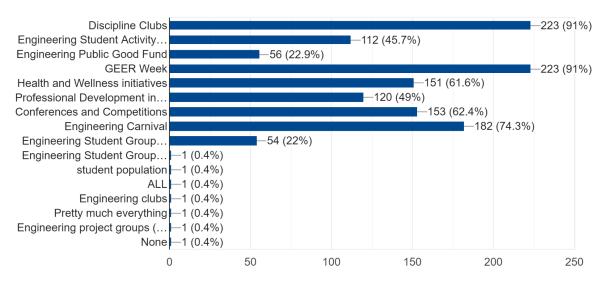


Figure 24 - Knowledge of Existing FAMF Uses

The groups above all receive an allocated percentage of funding from FAMF. Please select the groups and initiatives you believe are the most important to student life. ²⁴⁵ responses

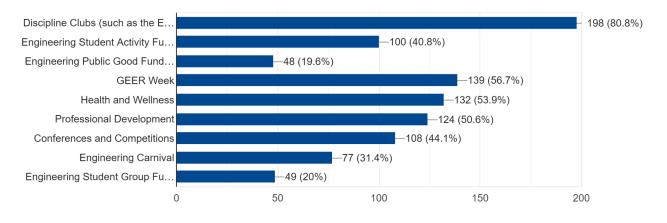


Figure 25 - Existing Initiatives Most Important to Student Life





Discipline Clubs

The survey revealed Discipline Clubs to hold an average of 3.8 / 5.0 or approximately "agree" when asked about the significance of Discipline Clubs to themselves. Additionally, 84% of students believe that FAMF should be allocated to Discipline Clubs. See Figures 5 and 6.

Please rank on a scale from 1-5 the significance of discipline clubs to you. 245 responses

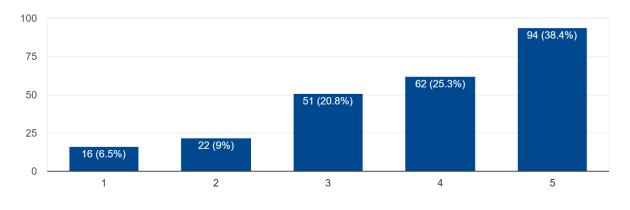


Figure 26 - Significance of Discipline Clubs

Do you support allocating funding from FAMF to discipline clubs based on discipline membership. 244 responses

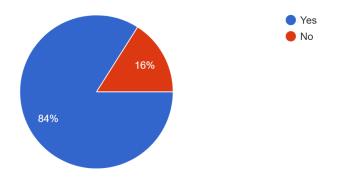


Figure 27 - Discipline Club FAMF Allocation





Student Groups

The survey revealed student groups to hold an average of 3.792 / 5.0 - similar to that of the Discipline Clubs - or approximately "agree" when asked about their significance. Additionally, 73.9% of students believe that the student group allocation (a.k.a. ESGF) should be increased to have continued student group funding. See Figures 7 and 8.

Please rank on a scale from 1-5 the significance of student groups. 245 responses

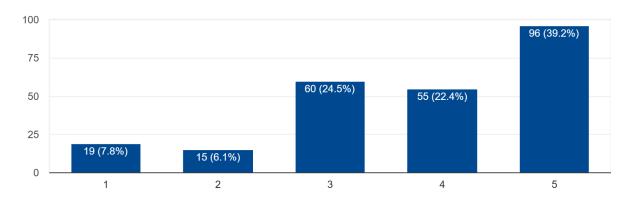
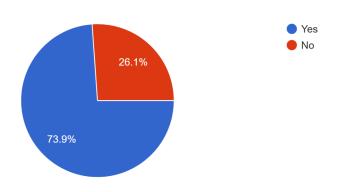
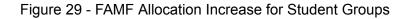


Figure 28 - Significance of Student Groups

Do you believe the allocated amount of funding from FAMF should increase to continue to support student group funding? 245 responses









Conferences & Competitions

The survey revealed that conferences and competitions held an average of 3.482 / 5.0 or approximately "neutral-to-agree" when asked about their significance. Additionally, 75.5% of students believe that conferences and competitions should receive funding from FAMF. See Figures 9 and 10.

Please rank on a scale from 1-5 the importance of sending students to conferences and competitions. 245 responses

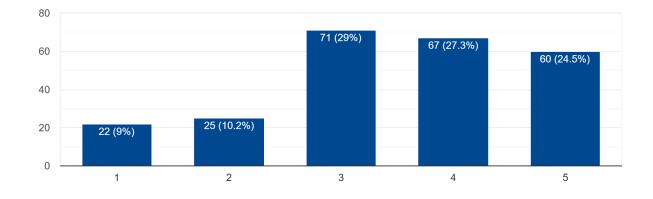
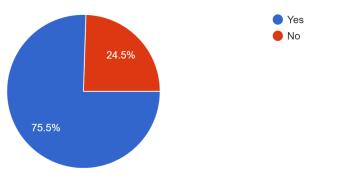
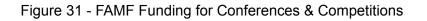


Figure 30 - Significance of Conferences & Competitions

Do you believe conferences and competitions should receive funding from FAMF? 245 responses









GEER Week, Engineering Carnival, & Art Show

The survey revealed GEER Week to hold an average of 3.535 / 5.0 or approximately "neutral-to-agree" when asked about its significance. Additionally, 82.4% of students believe that events such as the Engineering Art Show, GEER Week, and the Engineering Carnival should receive FAMF funding. See Figures 11 and 12.

Please rank on a scale from 1-5 the significance of GEER week to the engineering student body. 245 responses

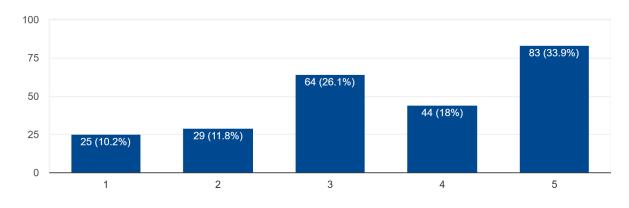


Figure 32 - GEER Week Significance

Do you believe events like GEER Week and other ESS events like Engineering Carnival and the Engineering Art Show should receive funding from FAMF? 245 responses

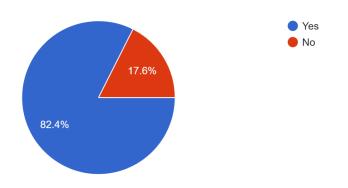


Figure 33 - FAMF Funding for GEER Week, Carnival, & Art Show





Student Feedback

Students were given the opportunity to illustrate the most important ESS initiatives and values for the fee. Generally, Discipline Clubs, GEER Week, and Health & Wellness remain the most important to student life. See Figure 13.

Which of these initiatives that currently receive funding do you believe should continue to receive funding in the event that ESS can no longer fund all of these? 245 responses

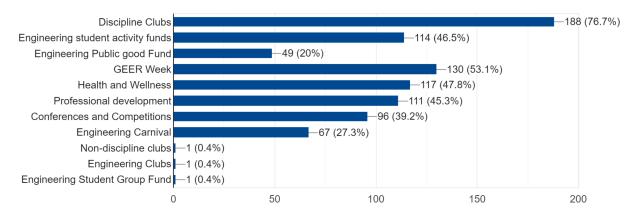


Figure 34 - Existing ESS Initiatives

Students were given the opportunity to either support certain values provided or to add any of their own. The provided options included "Supporting health and wellness initiatives.", "Supporting professional development initiatives.", "Funding events like GEER Week and the Engineering Carnival.", and "Supporting discipline clubs.". See Table 3 for all student feedback provided regarding values.





UNIVERSITY OF ALBERTA ENGINEERING STUDENTS' SOCIETY Est. 1920

FAMF Proposal

Page 69

Student Feedback (Values): Nah Not sure N/A Mental wellness N/a Ensuring all students get something out of FAMF not taking this "fee" from students and using it for unless things. Na Everyone benefitting from it so using the funds for wider events I think it would be great if everything could receive more funding. I know personally I'm willing to pay more towards famf because it's nothing compared to the tuition we pay and I know it could have so much impact. Social events. n/a Students wellbeing First Year Retreat Funding/financial support for low-income students? If they want to join events that cost money, we should have extra funding for students in low-income households. Creating a community within engineering ensure the memborship fee does not become a barrier between students and potential

opportunities to participate in and explore engineering related activities - ensure it is advertised correctly as to not put anyone off (ease people into it, know ur audience, funding has already been increased, etc)

Promoting inclusivity and social justice within the engineering student body.

Student Groups

ensuring that students are able to benefit from the increase of the fee

none

Focus on mental and physical wellness







Page 70

Discipline Clubs

-

Give it all to the CivE club

confernces for information for lower year students.

I believe a large majority of initiatives get sufficient funding

All disciplines get equal funding for their specific competitions eg. Hackathon is a software/electrical discipline competition

Events from student groups and ESS should receive more funding. Student groups should receive more support.

n/a

EDI initiatives

Student project clubs/teams

The membership fee should be more transparent about how the money is being distributed and how it got spent at the end of each semester.

the geer store

More support for student groups and community 3 3GS as often times this is how students truly get involved in their community and meet likeminded individuals

Not sure.

Making a larger job fair for engineering students

Making sure that students are getting the help they need.

Ensuring all engineering students have access to conferences and competitions, not just the select few who are, to put it bluntly, friends with profs.

N/A

N/A

ensuring all students get equal or greater potential value from the membership fee

That students get a even better experience!

Discipline clubs!!

not sure

No more increase in fee. Cut expenses!!!!







Page 71

1

Mainly ensuring discipline clubs receive funding to encourage more students in the discipline to meet others

More perks for students (aka more lego stress bricks)

Accessiblity

the impact of my membership fee should be notable

Saving money on events organized through discipline clubs or geer week events

ensuring students get their moneys worth

the example

Ensuring accesibility to conferences, competitions, and general external events

I would like to see discipline clubs get more funding

Professional development

Maybe have a few allocation methods that the students could choose from when they pay the fee. This way each student can fund what they think is best.

Non-discipline clubs. Support students where they already are

ensuring all students get equal or greater potential value from the membership fee

Engineering Clubs

None

ensuring Y2Q2 students go recognized and supported amongst other engineering students.

Mental health

Discipline clubs.

N/A

Discipline Clubs, Academic Services, Social Events

More public events

n/a

Ensuring fiscal transparency from the ESS in regards to the usage of the funds.

Ensure student activity groups are diverse and plenty so there is a variety of experiences available to all students.

Initiatives to bring more gender equality into engineering programs







Page 72

bb

Ensuring all students have a fun uni and engineering experience + free food! :]

Ensuring all students get less assignment

None

im not quite sure

))\$

More money to discipline clubs as well as more money dedicated to the health and wellness of students.

Professional development

N/A

None

The majority of funding should go towards initiatives that benefit all engineering students.

n/a

Supporting student culture

Prioritizing services provided by the ess that aren't provided by other university services

advertising so everyone is aware of different oppourtnities, like i did not know what GEER week was

n/a

Making sure students that wouldn't usually get out be involved want to be involved.

Focusing on the reason people are studying engineering, their future professions.

Discipline clubs

Ensure the money is used in a way that directly benefits students

More essc tutors and help sessions / review blocks and give them a little money

N/A

N/A

ldk

ensuring all students get equal or greater potential value from the membership fee

Not sure

Ensuring professional development (conferences, competitions, student groups)







Page 73

Health and wellness

Equal funding for all students

all students get equal or greater potential value from the membership fee, make events and outcome more accessible

Greater accessibility to mental health programs such as therapy and work groups

Any opportunities that can be provided for students to prepare then for their future careers.

Engineering Clubs

N/A

Everything is good for now

GEER week advertising

ensuring all students get equal or greater potential value from the membership fee

Clubs with more members should recive more funding then clubs with less

Not sure

N/A

-ensuring all students get equal or greater potential value from the membership fee

Students who opt out of this fee shouldn't be able to access the services

N/A

-

NA

n/a

Making sure students are aware of the opportunities.

all students get equal treatment

More career opportunities

Student groups and efficiently spending ESS money

ensuring all students get equal or greater potential value from the membership fee

Heath and Wellness

Helping co-op students find jobs

Co-op opportunities







Page 74

Students get greater value

ensuring all students get equal or greater potential value from the membership fee

Me

CLub run events such as HackED

More funds to conferences, PD initiatives and First Year Initiatives.

I'm not sure. I'm not really aware of anything except for the MecE club and GEER week.

Student social events

Geer week

N/A

N/A

N/A

Ensuring all students get equal or greater potential value from the membership fee

Job opportunities for undergrads

Double it and give it to the next person

things to help students learn skills they may not have known before hand.

Supporting women in engineering.

Ensuring that student representative can accurately negotiate with faculty on behalf of students

Building study spaces open to everyone instead of "private" ones like the ICE incubator space

anything is good

More career networking events, ensuring that greater value is recieved than put in etc

i don't know

Supporting all students in their development as a community.

Eng Student Project Groups, Competitions

Ensure there is no distinction in value between eng years

n/a

put more focus on bringing in company reps and networking events rather than just screwing around

Ensure the funding is allocated where it is wanted and needed the most by the community as a whole and not just the board of directors.







Page 75

None

N/A

equal opportunity

eng phys club

ensuring all students get equal or greater potential value from the membership fee

Null

reaching out to students who are depressed with an easy process to receive help?

Ensuring students have opportunities to practice engineering skills outside of classes

making sure that more non-coop engineering students get an opportunity for summer internships, instead of priority going to coop students since they have a fall and winter term to gain worke xperience that regular students do not

More engineering social activities

N/A

Student discipline clubs be promoted

Ensuring that students have transparency with what their fee is used for

Ensuring that the students understand where the funding is going and how important it is

N/A

Ensuring students are able to maximize their skill development, community, and career opportunities through discipline clubs, student groups, and career support

none

ARVP

ensuring all students get equal or greater potential value from the membership fee

Getting more value from the fee for those who do not participate in many of the events.

Ensuring hands-on work is funded

n/a

N/A

Hands down, making these funded activities accessible to as many people as possible is essential. You can pump money out and say that you're doing all these great initiatives, but people need to have access to the events. Maybe there should be a condition that to use FAMF money, ample advertising efforts must be made







Page 76

Engineering student clubs

More for engineering project groups, mental health initiatives, and social justice initiatives

Engineering Carnival

Discipline clubs

The uofa EIA club

Better mental health supports

N/A

More mini events like cookies and hot chocolate during midterms to socialize and get a treat

Personal Financial Aid when requested to eligible applicants.

N/A

More funding to events like geer week and engineering carnival

N/A

Na

Women in stem

ldk

Student project groups

Discipline clubs

ensuring all students get equal or greater potential value from the membership fee

I think they are good right now

I think it's good the way it is

Free merch

Equal opportunity

All students should have an equal opportunity to purchase 5 hour energy to manage their time.

Geer week

The fee should be used in a way that generates the most value for the most amount of students.

Student activities







Page 77

Students are able to get something out of the fee they pay

activities and social events for students

Stuff

Supporting students who need help and providing what they need to succeed.

Mental health

More help from teacher

No

discipline clubs

Social events

Project-based student groups.

A Biomedical Engineering discipline group.

Students getting equal opportunity and having a wide variety of opportunities to choose from

Career and Conference events

Maybe more TA help space

Services to help students with tutoring, workload, etc

Mental health

Geer week hoodies

More support in ESSC

Mental health

More value

None

Disciplines specific

Dice cleaning services

Giving everyone the greatest experience

Sorry, I don't have sufficient knowledge of it.

Giving clubs funding to showcase their projects to other students

Having programs and initiatives that would allow students to see applications of engineering outside the classroom, as well as having programs that would allow them to network and meet







Page 78

others in their program/field of study

More mental health initiatives

support for things students would otherwise have to pay out of pocket (materials and equipment, conferences, etc)

More balance for students

More spaces for engineering students to study and hang out. (Engineers Bar?)

Career centre

na

N/A

n/a

Funding engineering student groups

Actually following through with the said values and not just having it as a nice sounding value

NA

N/A

No

Table 3 - Student Feedback (Values)





Finances

Students were asked to provide feedback regarding the cost of the membership fee. The largest percentage groups (in descending order) are 48.6% for between \$10.00 and \$20.00, 32.2% for no more than \$10.00, and 13.9% for greater than \$20.00. See Figure 14.

What is the maximum amount you would be willing to pay per semester towards FAMF? ²⁴⁵ responses

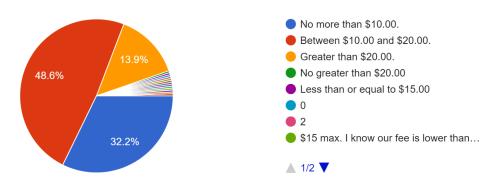
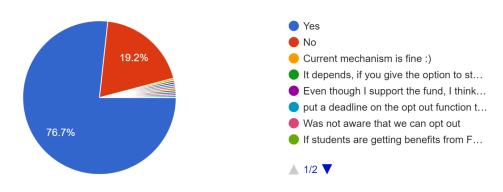


Figure 35 - Maximum FAMF Amount

For interest sake, we asked students about the presence of an easily accessible refund mechanism. Please note that this was just for curiosity and a refund mechanism is mandated for FAMF. See Figure 15.

All full time and part time students can opt for a refund for their payment towards FAMF. Do you support the existence of an easily-accessible refund mechanism? 245 responses











FAMF Proposal Page 80

Some specific comments for the refund mechanism are as follows:

Feedback (Refund Mechanism):

Current mechanism is fine :)

It depends, if you give the option to students to opt out of the fee meanwhile they still get access to goods, its not just to the students who pay

Even though I support the fund, I think I would opt-out if given the choice. Tuition is expensive for everyone, even if it's just \$10, I think if people knew they could opt-out, theu could

put a deadline on the opt out function to make budgetting and money allocation easier.

Was not aware that we can opt out

If students are getting benefits from FAMF then they should also be contributing to the pool.

Is there a difference between students who pay and those who don't? Are opt-out students excluded from events or something?

idk

The people that opt out can still receiver the benefits of thsoe that support it. It should be mandatory if it exists at all so it should not be refundable

If a refund is an option most people would take it so i think we wouldnt get enough money to support everything we would want to.

 Table 4 - Specific Refund Mechanism Feedback

Approximately 64.5% of students support indexing the fee to the consumer price index (CPI). Some students noted concerns regarding the accounting, lack of knowledge in CPI and other price indexes, and preferring a fixed rate. See Figure 16.





FAMF Proposal Page 81

Would you support matching the membership fee to the consumer price index (CPI)? 245 responses



Figure 37 - CPI Indexing





Experiential Learning Initiatives

The survey revealed that students supported (80.8% in favour) funding going towards experiential learning initiatives hosted by student groups. See Figure 17.

Would you support funding towards experiential learning initiatives hosted by student groups? ²⁴⁵ responses

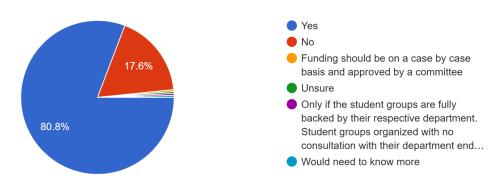
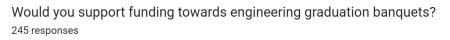
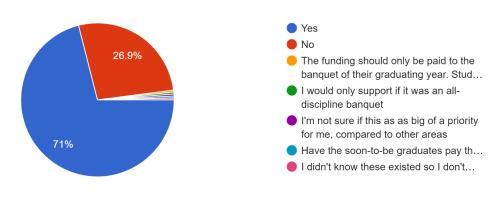


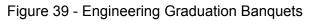
Figure 38 - Experiential Learning Initiatives

Engineering Graduation Banquets

The survey revealed that students supported (71%) funding going towards graduate banquets. See Figure 18.











Y2Q2/First-year Focused Initiatives

The survey revealed that the majority (54.3%) of students supported funding towards initiatives targeted at Y2Q2 students or first-year students. It also revealed that 22% of students only want funding for first-year initiatives and 4.9% want funding for Y2Q2 students. Additionally, 16.7% of students do not want funding for any of these initiatives. See Figure 19.

Would you support funding towards Y2Q2 and first-year focused initiatives? ²⁴⁵ responses

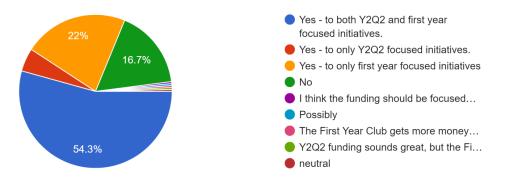


Figure 40 - Y2Q2 & First-year Initiatives





General Suggestions

The last section of the survey allows for students to provide any general suggestions for the membership fee. You may find those in Table 5.

Feedback (General Suggestions):

This questioner are was way too long

Like I said, I'd be willing to pay a lot more towards famf, but I'm not sure if that would be a poplar decision because no one likes hearing that their fees are being increased. I don't know if people realize how much of an impact that could have on the engineering student experience, and it's so little compared to fees we pay to the SU or the faculty.

As mentioned, funding for low-income students?

Possibly a part time councillor for mental health resources

I think it should be mandatory and that the ESS should focus more on student life and leave mental health to the SU and the University

i dont have any

Dates and deadlines for funding allocations should be moved closer to the beginning if the term. I.e. Winter term funding applications due closer to December rather than September.

FAMF needs more transparency about what is actually being spent in each category. Some are vague and easily misused (and yes, it is definitely misused)

Understand that lower population discipline groups receive significant less funds from regular fundraising activity like merchandise sales and see a fraction of money flow compared to the bigger disciplines. This makes them more heavily rely on FAMF to the tune of 50% or more of their yearly budgets. While some may see that negatively, remember that the majority of those budgets directly fund free events for discipline members.

FAMF allocation should be done in a way where smaller clubs and displines still have reasonable funding

I feel like FAMF should be increased to accommodate the inflation rates as well as be expanded into other initiatives.

FAMF has historically only supported a portion of students. Not everyone is involved in their discipline club, so if funding is mostly going there many students will never see it. I think funding non-discipline engineering clubs (where many students are engaged early on in their engineering career) or funding conference trips (for students to gain new skills and knowledge) is more important than just funding the ESS and BOD.

²⁻³⁰⁰ Donadeo Innovation Centre for Engineering • University of Alberta • Edmonton, AB T6G 1H9







N/A

ESS funding is used laxly, in my opinion, certain events employ huge amounts of resources despite not providing much in terms of gain or growth to the student body. If any such increased fee is levied, it is the responsibility of the ESS to ensure that the increased revenue is used responsibly and used with the consent of said student body. Any decision or outcome otherwise is harmful both to the student body and the reputation of the ESS.

vv

Н

NA

Even if the fee was \$20, it would still be far less than other fees, and pennies compared to tuition. Clubs need funding, support services need funding, the fee should be mandatory. Everything that this fee funds is available for all students to benefit from if they choose to use the services and/or clubs. If the Board of Governors can increase tuition across the board by 5.5%, students should be willing to pay an extra \$10 per semester to fund extra-curricular services/activities for everyone.

first year students should be more focused on because it really plants a seed

Have more fun activities and events

Please please please inform all students of this. I didn't know about this optional fee until today so I've been unknowingly paying for it.

N/A

More career opportunities

Easy access refund = less money for the ESS, would recommend choosing an amount that reflects the CPI increase. Everybody refunds = everybody screwed.

As well, student groups should have a team dedicated to procuring third party sponsorships themselves. Relying on ESS budget is unsustainable. I do believe they should continue to receive funding though.

More value for students = increasing accessibility for students to partake in initiatives, hosting a regular event feedback form or event request should be considered so more voices can be heard.

I think that this sort of information should be presented to students. I have never heard of this. N/A







Use the fund as leverage to negotiate with external 3rd parties (sponsors) and get engineering wide sponsorship as opposed to disciple only. Also work with student groups to make them independent (patents, turning them into companies eventually) and help them facilitate grants from organizations such as NSERC. Leverage club projects/leadership roles into course credits. Expand the legacy club capabilities in the university and dedicate space to the accomplishments of students of the university.

an explanation for why I didn't support the mental health funding: from what I have seen, mental health supports at the university are a joke and useless. why would I want to fund something like that?

More funding towards student project groups (which are struggling right now) and towards competitions (when my group won WEC we couldn't go to CEC just because ESS didn't pay the fees)

Read my comment to the Y2Q2 question

Discipline clubs should be considered a high priority for funding, as they provide more discipline-specific opportunities for engineering students compared to the more general ESS events. These are often hugely impactful in terms of relevant professional development and experience.

Y'all gotta help out the y2q2 folks. As a former y2q2, it felt as if I was on my own, during my time there seemed to be no sort of help or club or anything for Y2q2 students. So if y'all could help them out... that would be blessed. Also, maybe allocate some additional funding for disciplines that are under recognized in the faculty.

All the funds in famf should be dedicated towards the student discipline clubs or other clubs so that they can host activities on a larger level

get rid of it. I get charged enough just to go to school

In my opinion, most people are not aware of the direct funding the ESS gives out (ESAF, ESGF etc.) If you plan to continue contributing to these intitiatives, they need to be better advertised. This funding needs to be accessible to the whole student body, not just people who are tight knit with the ESS

I would love to see it increased and have more money allocated to improving student life.

N/A

I don't mind paying 10-20 dollars a sem for this but I think smaller events like free snacks are a good way to give back to people for paying the fee and you can use these events to plug other clubs, conferences etc.

Make a shorter survey.





Page 87

Ok	
Yes	

Table 5 - General Suggestions





Appendix

The attached documents are the Appendix and are in the following order:

- 1. Current (2023-24) ESS Annual Budget
- 2. Current (2023-24) ESS Annual Budget using Proposed Allocation and Amount
- 3. Current Undergraduate Funding Committee Policy
- 4. Draft Undergraduate Funding Committee Policy
- 5. Previous ESS Budgets (from most recent to least; all under the existing FAMF allocation).



	Revenue	Costs	Net
	Office of the President		
Portfolio Sub-Total:	\$ 14,675.00	\$ 23,875.00	-\$ 9,200.00
	Office of Finance		
Portfolio Sub-Total:	\$ 72,385.25	\$ 65,432.75	\$ 6,952.50
	Office Of External Relations		
Portfolio Sub-Total:	\$ 115,011.87	\$ 86,225.00	\$ 28,786.87
n an	Office of Internal		
Portfolio Sub-Total:	\$ 111,337.64	\$ 97,200.18	\$ 14,137.46
	Office of Social Events		
Portfolio Sub-Total:	\$ 79,794.79	\$ 109,215.25	-\$ 29,420.46
	Office of Academic Services		
Portfolio Sub-Total:	\$ 11,067.86	\$ 11,010.00	\$ 57.86
	Office of Communications		
Portfolio Sub-Total:	\$ 25,000.00	\$ 30,115.90	-\$ 5,115.90
	Office of Community		
Portfolio Sub-Total:	\$ 7,595.44	\$ 9,225.00	-\$ 1,629.56
	TOTALS		
Total:	\$ 436,867.85	\$ 432,299.08	\$ 4,568.78

Fall 2	2022	/Winter	2023			Disci	pline Club Allo	cations		
Initiative	Allo	ocation	Allocation (%)	Allocation (\$)	Club	Students	Students (%)	Proportional Allocation	Equal Allocation	Total Allocation
Discipline Club Proportional	\$	1.50	15.00%	\$12,770.61	Chemical	351	7.34%	\$937.17	\$1,277.06	\$2,214.23
Discipline Club Equal	\$	1.50	15.00%	\$12,770.61	Civil	750	15.68%	\$2,002.50	\$1,277.06	\$3,279.56
Engineering Student Group Fund	\$	2.00	20.00%	\$17,027.48	Computer	502	10.50%	\$1,340.34	\$1,277.06	\$2,617.40
Engineering Student Activities Fund	\$	1.25	12.50%	\$10,642.18	Electrical	560	11.71%	\$1,495.20	\$1,277.06	\$2,772.26
Engineering Public Good Fund	\$	0.50	5.00%	\$4,256.87	Engineering Physics	80	1.67%	\$213.60	\$1,277.06	\$1,490.66
Conferences & Competitions	\$	0.50	5.00%	\$4,256.87	Materials	108	2.26%	\$288.36	\$1,277.06	\$1,565.42
Health & Wellness	\$	0.80	8.00%	\$6,810.99	Mechanical	948	19.82%	\$2,531.16	\$1,277.06	\$3,808.22
Engineering Carnival	\$	0.20	2.00%	\$1,702.75	Mining	90	1.88%	\$240.30	\$1,277.06	\$1,517.36
GEER Week	\$	1.25	12.50%	\$10,642.18	Petroleum	72	1.51%	\$192.24	\$1,277.06	\$1,469.30
Professional Development	\$	0.50	5.00%	\$4,256.87	First Year	1322	27.64%	\$3,529.74	\$1,277.06	\$4,806.80
Totals	\$	10.00	100.00%	\$85,137.40	Totals	4256.87	100.00%	\$12,770.61	\$12,770.61	\$25,541.22

.x.x President	Jayden Brooks & Katherine Lam-Tran			REVENUE					PROJECT			
INE REFERENCE	DEPARTMENT	INITIATIVE/PROJECT/ENTITY	ITEM	AMOUNT		NOTES	ITEM	AMOUNT		NOTES	NET TOTAL	
						Office of t	he President					
1.0.0	Office of the Election	s ESS Sr. Exec Elections					Campaign expenses- President	\$	50.00	\$25.00 per campaign period (should a by-election need to occur)		
1.0.1							Campaign expenses- VP Internal	\$	50.00	\$25.00 per campaign period (should a by-election need to occur)		
1.0.2							Campaign expenses- VP External	\$	50.00	\$25.00 per campaign period (should a by-election need to occur)		
1.0.3							Campaign expenses- VP Finance	\$	50.00	\$25.00 per campaign period (should a by-election need to occur)		
1.0.4							Campaign expenses- VP Academic	\$	50.00	\$25.00 per campaign period (should a by-election need to occur)		
1.0.5							Campaign expenses- VP Social	\$	50.00	\$25.00 per campaign period (should a by-election need to occur)		
1.0.6							Campaign expenses- VP Communications	\$	50.00	\$25.00 per campaign period (should a by-election need to occur)		
1.0.7							Campaign expenses- VP Community	\$	50.00	\$25.00 per campaign period (should a by-election need to occur)		
1.0.8							Elections Forums	\$	500.00	Catering and logistics		
1.0.9							CRO Honorarium	\$	300.00	per February 2023 BoD Meeting		
1.0.10							DRO Honorarium	\$	200.00	\$100.00/DRO, 2 DRO Maximum per February 2023 BoD Meeting		
1.0.11		Expense Contingency					Portfolio Expense Contingency	\$	300.00			
		Sub-total for department:		\$	-			\$	1,700.00		-\$	1,700.00
1.1.1	Executive Assistar	it					BoD Meetings Catering	\$	700.00	6 meetings @ \$175 each		
1.1.2							BoD Dinner	\$	750.00	1x Engineering Leadership Dinner in September		
1.1.3							Exec Meetings Catering & Team Bonding	\$	1,500.00	2 meetings @ \$350 each and overhead for team building activities.		
1.1.4							Fall AGM Catering	\$	1,000.00			
1.1.5							Winter AGM Catering	\$	500.00			
1.1.6							AGM Poster Printing	\$	50.00	\$25 allotted to each AGM		
1.1.7							Office Supplies	\$	100.00			
1.1.8							Revamping ESS Office	\$	2,000.00	Investing into long-term items (ie:mini fridge) for the executive off	fice	
1.1.9		Expense Contingency					Portfolio Expense Contingency	\$	300.00	Various		
		Sub-total for department:		\$	-			\$	6,900.00		-\$	6,900.00
1.2.0	Director of Research and Advocad	у	TD Grant	\$	-	More info needed	Advocacy and Research	\$	200.00	For FOIP requests, surveys, grant applications, and general research.		
1.2.1		-	SU Event Grant	\$ 2	,000.00							
		Sub-total for department:		\$ 2	,000.00			\$	200.00		\$	1,800.00
1.3.0	Orientation and Annual Strategic Pla	n	FoE Orientation Grant	\$	800.00		EngineeringOrientation	\$	800.00	All costs endured by the Faculty of Engineering.		
1.3.1				-			ESS Supplementary Fund	\$		Any ESS portofolio could request for funds to balance the budget. Fu	' Inds shall be m	ajorly support a
		Sub-total for department:		\$	800.00			\$	3,800.00		-\$	3,000.00
1.4.0	Presider		Vancouver	\$ 2	2.750.00	Oct. 14 (\$110 x 25 t	Vancouver	Ś	-	Oct. 14 (\$104 x 25 tickets)	1	
1.4.1			Seattle			Nov. 15 (\$95 x 25 t		s		Nov. 15 (\$88 x 25 tickets)		
1.4.2			Calgary			Feb. 24 (\$165 x 25		s	,	Feb. 24 (\$161 x 25 tickets)		
1.4.3			Colorado		,	Mar. 16 (\$105 x 25	0,	ŝ	,	Mar. 16 (\$98 x 25 tickets)		
		Sub-total for department:			1,875.00			\$	11,275.00		\$	600.00
		•			•						1	
Portfolio Sub-Total:				\$ 14	,675.00			Ś	23,875.00		-S	9,200.00

2.x.x Finance	Harrison Pang & Cade Mah]	REV	'ENUE			PRO	JECTED COS	г	1	
LINE REFERENCE	DEPARTMENT	INITIATIVE/PROJECT/ENTITY	ITEM	AMOUNT		NOTES	ITEM	AMOUNT		NOTES	NET TOTAL	
					Office of Fin	ance						
2.0.0	Vice President of Finance	P FAMF Allocations	Chemical Engineering Club	\$	2,214.23		Chemical Engineering Club	\$	2,214.23			
2.0.1			Civil Engineering Club	\$	3,279.56		Civil Engineering Club	\$	3,279.56			
2.0.2			Computer Engineering Club	\$	2,617.40		Computer Engineering Club	\$	2,617.40			
2.0.3			Electrical Engineering Club	\$	2,772.26		Electrical Engineering Club	\$	2,772.26			
2.0.4			Engineering Physics Club	\$	1,490.66		Engineering Physics Club	\$	1,490.66			
2.0.5			Material Engineering Club	\$	1,565.42		Material Engineering Club	\$	1,565.42			
2.0.6			Mechanical Engineering Club	\$	3,808.22		Mechanical Engineering Club	\$	3,808.22			
2.0.7			Mining Engineering Club	\$	1,517.36		Mining Engineering Club	\$	1,517.36			
2.0.8			Petroleum Engineering Club	\$	1,469.30		Petroleum Engineering Club	\$	1,469.30			
2.0.9			First Year Engineering Club	\$	4,806.80	Based on 2022/23 Enrollment N	First Year Engineering Club	\$	4,806.80	Based on 2022/23 Enrollment Numbers		
2.0.10		Expense Contingency						\$	100.00			
		Sub-total for department:		\$	25,541.22			\$	25,641.22		-\$	100.00
2.1.0	Directorship of Auditing And Finance	Accounting Service					Financial statements	\$	4,935.00	Yearly financial review and bookkeeping		
2.1.1							Accounting services	\$	230.00	Accounting Sage subscription - \$18.90 pe		
2.1.3		Insurance					Insurance Renewal/Change	\$	2,400.00	Organization insurance coverage		
		Sub-total for department:		\$	-			\$	7,565.00		-\$	7,565.00
2.2.0	Directorship of Funding	g Engineering Student Group Fund	FAMF Allocation 22/23	\$	17,027.48	Restricted Fund	Grants	\$	17,027.48	Restricted Fund		
2.2.1		Engineering Student Activity Fund	FAMF Allocation 22/23	\$	10,642.18	Restricted Fund	Grants	\$	10,642.18	Restricted Fund		
2.2.2		Engineering Student Public Good Fund	FAMF Allocation 22/23	\$	4,256.87	Restricted Fund	Grants	\$	4,256.87	Restricted Fund		
2.2.3		Funding Committee Meeting Meals And Material					Food And Material	\$	300.00			
		Sub-total for department:		\$	31,926.53			\$	32,226.53		-\$	300.00
2.3.0	Directorship of Sponsorship	9 Sponsorship	Handbook Advertising	\$	7,417.50							
2.3.1			EnggLink Advertising	\$	500.00							
2.3.2			Event Advertising	\$	7,000.00	More event sponsors needed.						
		Sub-total for department:		\$	14,917.50			\$	-		\$	14,917.50
		Portfolio Sub-Total:		\$	72,385.25			\$	65,432.75		\$	6,952.50

3.x.x External	Mikael Schmidtke & Aamir Mohamed			PROJE	ECTED REVEN	IUE		PROIE	ECTED COST	
LINE REFERENCE	DEPARTMENT	INITIATIVE/PROJECT/ENTITY	ITEM	AMOL		NOTES	ITEM	AMOUNT	NOTES	NET TOTAL
Office Of External Relation			·							
3.0.0	Vice President of External Relations	WESST	FAMF Allocation - Conf/Comp	\$	4,256.87		WESST Membership	\$ 1,200.00	0.25 each - 4800 students	
3.0.1		FoE	Faculty Sponsorship (TBD)	\$	10,000.00	Maximum of \$22,000				
3.0.2		CFES					CFES Membership	\$ 3,600.00	0 0.75 each – 4800 students	
3.0.3										
3.0.4		PM – Ottawa					PM Delegate Fee	\$ 400.00	0 2 delegates	
3.0.5									https://www.google.com/travel/flights/search?tfs=C	<u> </u>
3.0.6							PM Contingency	\$ 100.00)	
3.0.7										
3.0.8		AGMR - London						\$ 345.00		
3.0.9								\$ 430.00		
3.0.10							AGMR Contingency	\$ 100.00)	
3.0.11										
3.0.12		CDE – Kitchener	CDE Student Payments (25% of Cost)	\$	648.00			\$ 900.00	0 3 delegates	
3.0.13							CDE Travel	\$ 2,000.00	https://www.google.com/travel/flights/search?tfs=C	<u> </u>
3.0.14							CDE Contingency	\$ 100.00)	
3.0.15										
3.0.16		CELC – St. Johns	CELC Student Payments (25% of Cost)	\$	1,359.00		CELC Delegate Fee	\$ 2,500.00	4 delegates, will decrease to 3 due to budgetary constrained	ā
3.0.17									0 need to search flights	
3.0.18			1				CELC Contingency	\$ 100.00)	
3.0.19										
3.0.20		CSE – Toronto	CSE Student Payments (25% of Cost)	\$	808.00		-		0 4 delegates	
3.0.21									https://www.google.com/travel/flights/search?tfs=C	4
3.0.22							CSE Contingency	\$ 100.00		
3.0.23			1							
3.0.24		EM - Victoria	EM Student Payment (25% of Cost)	\$	140.00			\$ 250.00		
3.0.25								\$ 250.00		
3.0.26							EM Contingency	\$ 100.00)	
3.0.27										
3.0.28		Contingency					Contingency	\$ 200.00)	
3.0.29										
		Sub-total for department:		\$	17,211.87			\$ 20,875.00		-\$3,663.1
3.1.0	Division of Career Fair	Career Fair	Booth Sales			\$900 each booth - 40 each day for 3 days (0 40 booths - \$250 per	
3.1.1			Info Session Sales	\$	600.00	3 sessions - \$200			\$5,000 per day - 3 days	
3.1.2									D pamphlets, posters	
3.1.3								\$ 400.00		
3.1.4								\$ 200.00		
3.1.5									D need to check past decorations	
3.1.6								\$ 200.00		
3.1.7							Expense Contingency	\$ 200.00)	
3.1.8										470.000.0
		Sub-total for department:		Ş	97,800.00			\$ 27,700.00		\$70,100.0
3.2.0	Division of Competitions	UAEC						\$ 1,000.00		
3.2.1								\$ 1,500.00		
3.2.2								\$ 100.00		
3.2.3								\$ 500.00		
3.2.4								\$ 700.00		
3.2.6							Contingency	\$ 200.00	J	
3.2.7			1				WEGD - Lands Frank	* 10 / 00 **		
3.2.8		WEC - Winnipeg	1						26 attendees	
3.2.9			1					\$ 13,000.00		
3.2.10 3.2.11							WEC Contingency	\$ 100.00	J	
3.2.11							CEC Delegate Fast	¢ 2/00		
3.2.12 3.2.13		CEC - Calgary	1					\$ 3,600.00 \$ 500.00		
3.2.13										
2 2 14							CEC Contingency	\$ 100.00	J	1
3.2.14										
3.2.14 3.2.15		Sub-total for departments						\$ 31 700 00		-\$31,700,0
3.2.15	Division of Institutional Outpro-th	Sub-total for department:						\$ 31,700.00		-\$31,700.0
3.2.15	Division of Institutional Outreach	Sub-total for department: Transfer Relations					General	\$ 200.00)	-\$31,700.0
3.2.15 3.3.0 3.3.1	Division of Institutional Outreach						General)	-\$31,700.0
3.2.15 3.3.0 3.3.1 3.3.2	Division of Institutional Outreach	Transfer Relations					General Contingency	\$ 200.00		-\$31,700.0
3.2.15 3.3.0 3.3.1 3.3.2 3.3.3	Division of Institutional Outreach						General Contingency Presentations	\$ 200.00 \$ 50.00 \$ 200.00		-\$31,700.0
3.2.15 3.3.0 3.3.1 3.3.2 3.3.3 3.3.4	Division of Institutional Outreach	Transfer Relations					General Contingency Presentations	\$ 200.00		-\$31,700.0
3.2.15 3.3.0 3.3.1 3.3.2 3.3.3 3.3.4 3.3.5	Division of Institutional Outreach	Transfer Relations High School Outreach					General Contingency Presentations Contingency	\$ 200.00 \$ 50.00 \$ 200.00 \$ 50.00		-\$31,700.0
3.2.15 3.3.0 3.3.1 3.3.2 3.3.3 3.3.4 3.3.5 3.3.6	Division of Institutional Outreach	Transfer Relations					General Contingency Presentations Contingency Project Demos	\$ 200.00 \$ 50.00 \$ 200.00 \$ 50.00 \$ 1,500.00		-\$31,700.0
3.2.15 3.3.0 3.3.1 3.3.2 3.3.3 3.3.4 3.3.5 3.3.6 3.3.7	Division of Institutional Outreach	Transfer Relations High School Outreach					General Contingency Presentations Contingency Project Demos Food/Beverage	\$ 200.00 \$ 50.00 \$ 200.00 \$ 50.00 \$ 1,500.00 \$ 1,500.00		-\$31,700.0
3.2.15 3.3.0 3.3.1 3.3.2 3.3.3 3.3.4 3.3.5 3.3.6 3.3.7 3.3.8	Division of Institutional Outreach	Transfer Relations High School Outreach					General Contingency Presentations Contingency Project Demos Food/Beverage	\$ 200.00 \$ 50.00 \$ 200.00 \$ 50.00 \$ 1,500.00		-\$31,700.0
3.2.15 3.3.0 3.3.1 3.3.2 3.3.3 3.3.4 3.3.5 3.3.6 3.3.7	Division of Institutional Outreach	Transfer Relations High School Outreach High School Project Group Demo Day					General Contingency Presentations Contingency Project Demos Food/Beverage Contingency	\$ 200.00 \$ 50.00 \$ 200.00 \$ 50.00 \$ 1,500.00 \$ 1,500.00 \$ 1,500.00 \$ 1,500.00		
3.2.15 3.3.0 3.3.1 3.3.2 3.3.3 3.3.4 3.3.5 3.3.6 3.3.7 3.3.8	Division of Institutional Outreach	Transfer Relations High School Outreach High School Project Group Demo Day Sub-total for department:		\$			General Contingency Presentations Contingency Project Demos Food/Beverage Contingency	\$ 200.00 \$ 50.00 \$ 200.00 \$ 50.00 \$ 1,500.00 \$ 1,500.00 \$ 1,500.00 \$ 3,650.00		-\$31,700.0

3.x.x External	Mikael Schmidtke & Aamir Mohamed			PROJECTED R	EVENUE			PROJE	CTED COST	
LINE REFERENCE	DEPARTMENT	INITIATIVE/PROJECT/ENTITY	ITEM	AMOUNT	NOTES	ITEM	AMO	UNT	NOTES	NET TOTAL
3.4.1						Handouts	\$	200.00		
3.4.2						Food/Beverages	\$	200.00		
3.4.3						Contingency	\$	100.00		
3.4.4										
3.4.5		Winter Workshop				Demonstration Resources	\$	300.00	material cost, include leftover from last Winter	
3.4.6						Handouts	\$	200.00		
3.4.7						Food/Beverages	\$	200.00		
3.4.8						Contingency	\$	100.00		
3.4.9										
3.4.10		ESS Project Lead Meeting				Food/Beverages	\$	400.00		
3.4.11										
3.4.13		ESS Involvement in Faculty Initiatives				Sponsorship Pitch Night	\$	100.00		
3.4.15										
		Sub-total for department:		\$	-		\$	2,300.00		-\$2,300.00
		Portfolio Sub-Total:		\$ 115,01	.87		\$8	6,225.00		\$28,786.87

4.x.x Internal	Shreya and Aneesha			REV	/ENUE			PROJECTED COST	
LINE REFERENCE	DEPARTMENT	INITIATIVE/PROJECT/ENTITY	ITEM	AMOUNT	NOTES	ITEM	AMOUNT	NOTES	NET TOTAL
					Office of Int	ernal			
4.0.0	Vice President of Internal Relations	Portfolio Expense Contingency				Expense Contingency	\$ 500.00		
		Sub-total for department:		\$ -			\$ 500.00		-\$ 500.00
4.1.0	Directorship of Recruitment	Recruitment				Advertising/Marketing	\$ 100.00		
		Sub-total for department:		\$ -			\$ 100.00		-\$ 100.00
4.2.0	Directorship of Human Resources	Volunteer Appreciation				VOTM	\$ 210.00	\$30 per month	
4.2.1	-					GEER Store Merchandise	\$ 250.00	Volunteer discount amount for merch	
4.2.2						VAP #1	\$ 1,750.00	ESS Wide	
4.2.3						VAP #2	\$ 1,750.00	ESS Wide	
4.2.4						VAP #3	\$ 162.50	President Portfolio	
4.2.5						VAP #4	\$ 100.00	Finance Portfolio	
4.2.6						VAP #5	\$ 350.00	External Portfolio	
4.2.7						VAP #6	\$ 425.00	Internal Portfolio	
4.2.8						VAP #7	\$ 387.50	Social Portfolio	
4.2.9						VAP #8	\$ 287.50	Academics Portfolio	
4.2.10						VAP #9	\$ 562.50	Communications Portfolio	
4.2.11						VAP #10	\$ 225.00	Community Portfolio	
		Sub-total for department:		\$ -			\$ 6,460.00		-\$ 6,460.00
4.3.0	Directorship of Operations	Storage Space				Supplies	\$ 100.00		
4.3.1		Merchandise for Events				General Merchandise	\$ 300.00		
4.3.2		Locker Sales		\$ 2,000.00	138 lockers, \$10 per semeste	, Locks	\$ 330.00	\$8 per lock, need to check specific number of new locks needed, budgeted for 40	
4.3.3						Upkeep & Upgrades	\$ 2,000.00	Paint, brushes, tarps, lights for GEER Store	
4.3.4		GEER Store				Events	\$ 1,000.00	\$200 for decoration, \$800 for snacks for volunteers	
4.3.5		Expense Contingency				Expense Contingency	\$ 100.00		
		Sub-total for department:		\$ 2,000.00			\$ 3,830.00		-\$ 1,830.00
4.4.0	Directorship of Merchandise	Costs Of Goods Sold		\$ 50,400.00	\$40 per hoodie for 1400 [109	6 Hoodies	\$ 35,000.00	Increased from last year (600 for both terms) to 800 Fall and 600 Winter at \$25 pe	r
4.4.1	-			\$ 2,860.00		Stationary	\$ 2,500.00		
4.4.2				\$ 7,425.00	\$5 per pad, excluding rollove	r Engineering Pads	\$ 5,500.00	200 pads are \$684 + GST (\$3.42 per for 300 pads)	
4.4.3				\$ 13,000.00	\$29 per [10% margin]	Calculators	\$ 10,500.00	Tx TI-36 at \$20 per, 500 in total	
4.4.4				\$ 21,900.00	Crewnecks: \$35,	Other Merch/Clothing	\$ 15,000.00	Crewnecks: \$20.25, patches: \$1,500 for social	
		Sub-total for department:		\$ 95,585.00			\$ 68,500.00		\$ 27,085.00
4.5.0	Directorship of First Year	First Year Retreat	Ticket Sales	\$ 13,752.64	Check ticket prices for indoor	/c Camp Warwa Accomodation	\$ 10,880.00		
4.5.1	·			-	•	Activity Supplies	\$ 600.00		
4.5.2						Transportation	\$ 6,130.18		
4.5.3		First Year Elections				First Year Transition Dinner	\$ 200.00		
4.5.4		First Year Bonfire				Bonfire (supplies)	\$ -	Covered by FYEC funds	
		Sub-total for department:		\$ 13,752.64			\$ 17,810.18		-\$ 4,057.54
		-	I			1	-		
		Portfolio Sub-Total:		\$ 111,337.64			\$ 97,200.18		\$ 14,137.46

5.x.x Social Events INE REFERENCE	Ciara & Michael DEPARTMENT	INITIATIVE/PROJECT/ENTITY	ITEM	REVENUE AMOUNT NOTES	ITEM A	MOUNT	JECTED COST NOTES	NET TOTA
	DEFARIMENT	INTERTIVE/PROJECT/ENTITY		Office of Social Events				INET TOTA
0.0	Vice President of Social Event	s Portfolio Contingency		once of social Events		\$ 6,000.0	0	
0.1	vice r resident of social Event	Various					5 \$35 x 7 months + GST	
0.2		(anous	Donations to charity (e.g. Dunk Tank donation	\$ _	Donations to charity (e.g. Dunk Tank		5 \$55 X 7 Monthis * 651	
0.2		Sub-total for department		\$ -		\$	5	-\$ 6,25
.0	Director of GEER Week	FAMF Allocation	FAMF Allocation 23/24	\$ 10,642.18 Estimate based on 2022/2023 year		\$ 0,237.2	5	-3 0,25
	Director of GEER week							
1.1		Engineering Banquet	Ticket Sales	\$ 9,000.00 200 Tix at \$45 each				
1.2			Liquor Sales	\$ 3,000.00			_	
1.3			SGS Event Grant	\$ - Maximum of \$2,000		17,500.0		
1.4					Liquor	,		
.5					Insurance			
1.6					Entertainment		0 To be planned	
1.7					Decoration			
1.8					DJ, Lights, Equipment Rental		0 \$ 28,200.00	
1.9		Battle of the Bands	Ticket Sales	\$ 5,500.00 550 tickets at \$10 each	Venue			
1.10					Insurance			
1.11					Instrument Rentals	1,000.0	0	
.1.12					Sound Engineer	600.0	0	
1.13					Rental Truck	500.0	0	
.1.14		Panda's Game			Food	100.0	0	
1.15		Opening Ceremony	Ticket Sales	\$ 315.00 70 tickets sold for \$5 each [10% margin]	Food		0 For ESS VP Soc, and GEER Week Vols - Its gonna be a long	e
1.16			Liquor Sales		Drink Tickets			
.1.17					Venue Rental			1
.1.18		Dodgeball			Venue Rental			1
.1.19					Equipment Rental		-	1
.1.20		Tug of War			Insurance		in l	
.1.20		Tug of Wal			Venue Rental			
.1.22							-	
.1.22		Convenger Hunt						
		Scavenger Hunt			Supplies			
.1.24		Pancake Breakfast			Food/Supplies		0	
.1.25					Grill Rental			
.1.26		Obstacle Course			Insurance			
5.1.27					Venue Rental			
.1.28					Supplies	200.0	0	
5.1.29		Movie Night			Food		Popcorn	
5.1.30		Toboggan Races			Food/Supplies	100.0	0	
.1.31					Insurance	250.0	0	
.1.32		AYSTAFY	Ticket Sales	\$ 1,350.00 100 tickets sold for \$15 each [10% margin]	Supplies	100.0	0	
.1.33			Liquor Sales		Venue Rental	250.0	0	
.1.34					Bar Tab	500.0	0	
.1.35		Design Competition			Supplies			
.1.36		Spelling Bee	Ticket Sales	\$ 450.00 100 tickets sold for \$5 each [10% margin]	Venue Rental			
.1.37					Drink tickets		-	
.1.38		Large Posters			Fireproofing		10	
.1.39		General Expenses			Advertising/Printing			
.1.40		General Expenses			Rulebook			
.1.40								
					Merchandise		0 Stickers, Patches, Jerseys, Volunteer T-shirts	
.1.42					Meeting Materials	200.0		1
.1.43					Registration	400.0	https://www.uline.ca/BL_821/Tyvek-Wristbands?pricode=DD5378	8.
								1
.1.44		De co Tractico e	Tislas Calas	ć	Video			
1.45		Beer Tasting	Ticket Sales	\$ 800.00 100 tickets sold for \$10 each [20% margin]	Supplies			
1.46					Insurance			
.1.47			L		Venue			1
.1.48		Drag Show	Ticket Sales		Drag Show Reimburments			1
.1.49					Drag Show Hosts			1
.1.50					Venue			
.1.51		Tech Display			Supplies	200.0	0	1
.1.52					Venue	500.0	0	
.1.53		Points			Bulletin Board			
.1.54					Colored Chaulk			
.1.55		Contingenc	v		GEER Week Contingency			
.1.56		contrigenc			Bench	-,000.0		1
		Sub-total for department	:	\$ 32,057.18		51,870.0	0	-\$ 19,8
2.0	Director of Sparting Fugate	Ski Trip				,		
	Director of Sporting Events	экі пір	Ticket Sales	\$31,800.00 50 Attendees, 20 @600 (Shared bed), 30@660 (Single			0 50 Attendees, 20@ 430 (Share bed), 30 @490 (Single B	20
.2.1					Insurance			
.2.2					Contingency			
.2.3					Busses		0 1 bus, 50 people MAX	
2.4		eSports	Ticket Sales	\$ 500.00 100 people, \$5 per player	Venue Rental	1 200 0	0 OKG rental estimate	1

5.x.x Social Events	Ciara & Michael				REVE	NUE			PROJE	CTED COST	
LINE REFERENCE	DEPARTMENT	INITIATIVE/PROJECT/ENTITY	ITEM	AMOL	JNT	NOTES	ITEM A	AMOU	т	NOTES	NET TOTAL
5.2.5							Prizing	\$	200.00		
5.2.6		Intramurals	Futsal Tournament	\$	500.00	10 Teams \$50 per team	Venue Rental	\$ 4	,000.00	Overall Venues for ESS Intramurals	
5.2.7			Dodgeball Tournament	\$	500.00	10 Teams \$50 per team	Equipment	\$	300.00		
5.2.8			Walleyball Tournament	\$	500.00	10 Teams \$50 per team	Insurance	\$	150.00		
5.2.9						•		\$	150.00	For Sporting Events Portfolio	
5.2.10		Sponsored Intramurals	Red Eye team	\$ 3	200.00	Fall	Red Eye team	\$	200.00	Fall	
5.2.11		•	Big Pink Volleyball Tournament team	ŝ	42.00	Fall	Big Pink Volleyball Tournament team	s	42.00		
5.2.12			Inflatables Tournament team	ŝ	42.00			s	42.00		
5.2.13			Red Eye team			Winter		ŝ		Winter	
5.2.14			Big Pink Volleyball Tournament team			Winter	Big Pink Volleyball Tournament team	s		Winter	
5.2.15			Inflatables Tournament team			Winter		ŝ		Winter	
512115		Sub-total for department			368.00				0,418.00	······	-\$ 6,050.
5.3.0	Director of Social Events	Engineering Carnival	FAMF Allocation 23/24			Estimates based on 2023/2024 enrollment numbers	Dunk Tank, Inflatables, Utilities, Ent	·	2,100.00		+ -,
5.3.1	Director of Docial Events	Engineering curintur	Ticket Sales		66.87			ŝ	450.00		
5.3.2			TICKEL Sales	<u>ې</u> د د	00.07			\$ \$	100.00		
5.3.2								s s	100.00		
5.3.4		Halloween						s s	50.00		
			T-bl-C-b-								
5.3.5		Christmas Market	Table Sales			40 tables @ \$10	Craft Supplies	\$	100.00		
5.3.6 5.3.7			Sponsorships			Drink Sponsorships / Craft Sponsorships	Marria Bandal	s	150.00		
		Glow Party	Ticket Sales	\$ 3,5	500.00	250Tickets @ \$15 each, \$1 per ticket will be donated to Charity		-			
5.3.8								\$	200.00		
5.3.9								\$	-		
5.3.10							Louis contraction of the second	\$		Glowy things	
5.3.11		Passive & Active Events						\$	500.00		
5.3.12		Paint-balling	Ticket Sales			50 Tickets at \$40				50 Tickets at \$30 - https://www.780paintball.com/pain	ntball
5.3.13		Escape Room	Ticket Sales			60 Tix @ \$25			·	60 Tix @ \$22	
5.3.14		Faculty Mixer	Ticket Sales	\$ 3,	500.00	250 Tickets @ \$15 each, \$1 per ticket to charity		\$	150.00		
5.3.15								\$	200.00		
5.3.16							Supplies	\$	500.00		
5.3.17		Special Events						\$	200.00		
5.3.18								\$	50.00		
5.3.19		General Portfolio						\$	500.00		
		Sub-total for department	:	\$13,	169.62			\$ 8	3,670.00		\$ 4,499.6
5.4.0	Director of Y2Q2	Social Event #1	Faculty Funding	\$	-		Food/Beverages	\$	200.00		
5.4.1							Advertising	\$	25.00		
5.4.2		Social Event #2					Food/Beverages	\$	200.00		
5.4.3							Advertising	\$	25.00		
5.4.4		Social Event #3					Food/Beverages	\$	200.00		
5.4.5								\$	25.00		
5.4.6		Social Event #4					· ·	\$	200.00		
5.4.7								\$	25.00		
5.4.8		GEER Week Team	Refundable Deposit	\$ 3	200.00	1	-	\$	50.00		
5.4.9							-	ŝ	100.00		
5.4.10								ŝ	200.00		
5.4.11								ŝ	100.00		
5.4.12								ŝ	300.00		
5.4.13								ŝ	200.00		
5.4.14								ŝ	150.00		
		Sub-total for department		¢ .	200.00	1		·	,000.00		-\$ 1,800.
		Sub-total for department	·	. د	200.00		I	<u>م</u> ب	.,000.00		-9 1,800.U
		Portfolio Sub-Total		\$ 70	794.79			\$ 10	9,215.25		-\$ 29,420.4
		FOILIONO SUD-TOLAL	·	\$19,	, ,4./9		1	γ IU	,213.25		\$ 27,420.

6.x.x Academic Services	Tri Nguyen and Carlo Suante			REVEN	UE	PF	ROJECTED COST		1
LINE REFERENCE	DEPARTMENT	INITIATIVE/PROJECT/ENTITY	ITEM	AMOUNT	NOTES	ITEM	AMOUNT	NOTES	NET TOTAL
				Office of	Academic Services				
6.0.0	Vice President of Academic Relations	Expense Contingency				Various	\$ 1,000.00		
6.0.1		Advertising fees				Online and offline advertising (Instagram or posters)	\$ 250.00		
6.0.2		Mailing Fees				Envelopes, Stamps, Packages, etc.	\$ 50.00		
6.0.3		Volunteer Appreciation				Incentives for portfolio	\$ 200.00		
6.0.4		Workshop Deposits		\$ -			\$ -		Í
		Sub-total for department:		\$ -			\$ 1,500.00		-\$1,500.0
6.1.0	Directorship of Health And Wellness		FAMF Allocation 22/23	\$ 6,810.99	9 Estimates based on 2022/202	2			
6.1.1		Physical challenges				First aid kit 1 x \$40 + Electrolytes for crampings 10 x \$10	\$ 140.00		
6.1.2									
6.1.3		Midterms and Finals Snacks and Drinks				Various snacks (Rice krispies, etc) ~9000pcs of snacks	required \$ 2,300.00	15 Best Bulk Snacks To Get at Costco For Un	d
6.1.4		Geer Lounge Night				Catering for event (3 pizzas/event x 8 events)	\$ 480.00	repeated monthly	
6.1.5		5 5				Gifts for presenters / guest speaker	\$ 400.00	\$50/gift	
6.1.6						Supplies for monthly challenges	\$ 240.00		
6.1.7						Gaming prizes	\$ 100.00		
6.1.9		Advocacy Incentives				Incentives for mental health surveys/events	\$ 100.00		
6.1.10		Stationary				Construction paper/markers	\$ 50.00		
		Sub-total for department:		\$ 6,810.99	9		\$ 3,810.00		\$ 3,000.9
6.2.0	Directorship of Academics	GAP Program Kick-Off Events (Fall/Winter)			-	Snacks/Pizza (\$250) x 2	\$ 500.00	In-person/Online: Money goes towards doo	
6.2.1		Mid-program prizes and incentives				Gift cards, trophy, etc	\$ 500.00		
6.2.5		····· • • • • • • • • • • • • • • • • •							
6.2.6		USRIs and Database (Fall/Winter)				Gift cards, prizes, etc	\$ 400.00	Prizes (4 x \$50 gift cards) + (8 x \$25 prizes)	
6.2.8		oshisana batabase (rany minter)				one caras, prizes, etc.in	\$ 400.00		
		Sub-total for department:		\$ -			\$ 1,400.00		-\$1,400.00
6.3.0	Directorship of Professional Developmen	1t	FAMF Allocation 22/23	-	7 Estimates based on 2022/20				
6.3.1		Elko Garage Training		. ,		\$100 in incentives and gifts for presenters	\$ 100.00		
6.3.2						Catering (\$130) if in person	\$ 100.00		
6.3.3		Engineers in Diverse Fields (Fall)				\$100 in incentives and gifts for presenters	\$ 100.00		
6.3.4		Engineers in Diverse riends (rail)				\$150 in catering		if in person	
6.3.5		Excel Workshops (Fall, Online)				Instructor Fees (9 hrs) (around \$900)	\$ 900.00		
6.3.6		Excer workshops (rail, online)				Survey Incentives/Prizes (\$100)	\$ 100.00		
6.3.7		Additional Workshop (Winter, Topic TBD)				Instructor Fees (9 hrs) (around \$900)	\$ 900.00		
6.3.8		Additional Workshop (Winter, Topic TDD)				Survey Incentives/Prizes (\$100)	\$ 100.00		
6.3.9		Leadership / Networking possible collab with APEGA				\$100 in incentives and gifts for presenters	\$ 100.00		
6.3.10		concerning / Networking possible conab with APEGA				\$150 in catering		if in person	
0.5.10		Sub-total for department:		\$ 4,256.8	7	\$150 m catcillig	\$ 150.00		\$ 1,556.8
6.4.0	Directorship of E&I	How2 Workshops		÷ 4,2000		Pamphlet Printing (200 x \$1.50)	\$ 300.00		\$ 1,550.0
6.4.1	Directorship of East	רוטאב אטוגאווטא				Snacks/Pizza (8 x \$100) or Incentive prizes (8 x \$100)	\$ 300.00		
6.4.1						Snacks/Pizza (8 x \$100) or Incentive prizes (8 x \$100) Gifts for presenters (2 x \$100)			
6.4.3						Door gifts (8 x \$25)	\$ 200.00		
6.4.4						Shipping fees	\$ 100.00		
		Sub-total for department:		\$ -			\$ 1,600.00		-\$1,600.0
		Portfolio Sub-Total:		\$ 11,067.80	6		\$ 11,010.00		\$ 57.8

7.x.x Communications	Taha & Megan			REVENUE				PROJECTED COST	
INE REFERENCE	DEPARTMENT	INITIATIVE/PROJECT/ENTITY	ITEM	AMOUNT	NOTES	ITEM	AMOUNT	NOTES	NET TOTAL
						Office of Communication			
7.0.0	Vice President of Communications	Design				Canva	\$ 157.49	Annual	
7.0.1		Contingency					\$ 100.00)	
		Sub-total for department:		\$ -			\$ 257.49)	-\$ 257.49
7.1.0	Directorship of Photography	Camera Equipment				GEEKOTO Softbox Lighting*	\$ 120.00)	
7.1.1						NEEWER Camera Stabilizer*	\$ 85.00)	
7.1.2						Zhiyun Smooth Q3 Gimbal Stabilizer Combo - Grey*	\$ 125.00)	
7.1.3						Camera tripod/monopod*	\$ 140.00	https://www.amazon.ca/Concept-Aluminum-Monopod-Carrying-Capacity/dp/B088FNBZJL?th	
7.1.4						2x Canon 50mm 1.8 lenses*	\$ 650.00)	
7.1.5									
7.1.6		Contingency					\$ 100.00)	
		Sub-total for department:		\$ -			\$ 1,220.00		-\$ 1,220.00
7.2.0	Directorship of Outreach	Printing				Poster Printing	\$ 200.00	O Advertisment posters	
7.2.1						Banner Printing	\$ 1,200.00	GEER Week, Engg Carnival, etc.	
7.2.2						Lamination	\$ 100.00	For any posters that need to stay up year round or can be repeated in the future (i.e recruitment)	
		Sub-total for department:		\$ -			\$ 1,500.00)	-\$ 1,500.00
7.3.0	Directorship of IT	Website				Squarespace Subscription	\$ 264.60	Annual subscription cost	
7.3.1									
		Sub-total for department:		\$ -			\$ 264.60)	-\$ 264.60
7.4.0	Directorship of Branding	General Organization Branding				Adobe Suite	\$ 1,473.8	1 3 Licenses (annual)	
7.4.1									
		Sub-total for department:		\$ -			\$ 1,473.8	1	-\$ 1,473.8
7.5.0	Directorship of Publications	Handbook		\$ -		Printing	\$ 9,750.00	Takes into account inflation + new spring/summer section. If all goes to plan, this also means anot	ł
7.5.1		Yearbook	Yearbooks sold	\$ 25,000.0	0 \$25 pre-order, \$30	Printing	\$15,650.00	~ 1000 prints? ~ 100 pages at 15.65\$/book but 2 pages reserved for advertisements:)	1
7.5.2			Advertising	\$ -	potential sponsors	4			
		Sub-total for department:		\$ 25,000.0	0		\$ 25,400.0	0	-\$ 400.00
		Portfolio Sub-Total:		\$ 25,000.0	0		\$ 30,115.90		-\$ 5,115.90

*Capital improvement items, will depend on budget constraints but accouting as expenses for now

8.x.x Community	Elly and Micah		REVENUE			PROJECTED COST			
LINE REFERENCE	DEPARTMENT	INITIATIVE/PROJECT/ENTITY	ITEM	AMOUNT	NOTES	ITEM	AMOUNT	NOTES	NET TOTAL
Office of Community									
8.0.0	Vice President of Community	Community Intiatives				First Year Brochures	\$ 341.25		
8.0.1						MecE 5 Lounge	\$ 1,158.75		
		Sub-total for department:	:	\$ -			\$ 1,500.00		-\$ 1,500.00
8.1.0	Directorship of Engineering Art Show	Engineering Art Show	Faculty Grant	\$ 3,000.00					
8.1.1			Last year Art Show grant	\$ 2,445.44					
8.1.2						Opening Ceremony (Paint by circles)	\$ 500.00		
8.1.3			\$5 per student	\$ 250.00		Bob Ross Paint Night	\$ 300.00		
8.1.4			\$10 per student	\$ 500.00		Plant & Paint	\$ 350.00		
8.1.5			\$7 per student	\$ 250.00		Photo Walk	\$ 300.00		
8.1.6			\$5 per student	\$ 250.00		Crochet Workshop	\$ 100.00		
8.1.7			\$10 per student	\$ 900.00		Closing ceremonies and Talent Show	\$ 1,500.00		
8.1.8						Misc (printing, cleaning supplies, etc)	\$ 300.00		
8.1.9		Contingency					\$ 100.00		
		Sub-total for department:	:	\$ 7,595.44			\$ 3,450.00		\$ 4,145.44
8.2.0	Directorship of Sustainability	DishZero Collab (potential)					\$ 500.00		
8.2.1		Ewaste Collection				Advertising	\$ 50.00		
8.2.2		Sustainability Initiatives TBD					\$ 1,500.00		
8.2.3									
		Sub-total for department:		\$ -			\$ 2,050.00		-\$ 2,050.00
8.3.0	Directorship of Philanthropy	Pi Throw				Supplies	\$ 400.00	March 14	
8.3.1						Advertising/Printing	\$ 100.00		
8.3.2		Headshave				Appreciation Stickers	\$ 50.00		
8.3.3						Food	\$ 200.00		
8.3.4						Advertising/Printing	\$ 50.00		
8.3.5						Prize	\$ 100.00		
8.3.6		BSA X ESS Smas a Car				Supplies	\$ 500.00		
8.3.7						Advertising/Printing	\$ 25.00		
8.3.8		Contingency					\$ 300.00		
		Sub-total for department:	:	\$ -			\$ 1,725.00		-\$ 1,725.00
8.4.0	Directorship of EDID	General Organization Branding				Misc EDID initiaives	\$ 500.00		
		Sub-total for department:	:	\$ -			\$ 500.00		-\$ 500.00
		Portfolio Sub-Total:		\$ 7,595.44			\$ 9,225.00		-\$ 1,629.56

Winter 2019		24428			2018/2019 Enrollment numbers			\$4,285.71
Intramural Sports fund	\$	0.10	1.43%	\$348.97	chemical	436	9.64%	\$412.94
Bridge	\$	0.15	2.14%	\$523.46	civil	663	14.65%	\$627.94
Engineering carnival	\$	0.15	2.14%	\$523.46	comp E	298	6.59%	\$282.24
Health and Wellness services	\$	0.25	3.57%	\$872.44	electrical	500	11.05%	\$473.56
Spring Formal	\$	0.30	4.29%	\$1,046.91	en ph	94	2.08%	\$89.03
Bandanas	\$	0.40	5.71%	\$1,395.89	materials	110	2.43%	\$104.18
Geer Week	\$	0.50	7.14%	\$1,744.86	mechanical	996	22.01%	\$943.33
Engineering handbook	\$	0.65	9.29%	\$2,268.31	mining	111	2.45%	\$105.13
Discipline Clubs	\$	1.00	14.29%	\$3,489.71	pet e	122	2.70%	\$115.55
Student group funds	\$	1.00	14.29%	\$3,489.71	qualifying	1195	26.41%	\$1,131.81
Engineering student activities fund	\$	1.00	14.29%	\$3,489.71		4525	100.00%	\$4,285.71
Conference and competition	\$	1.50	21.43%	\$5,234.57				
	\$	7.00	100.00%	\$24,428.00				
Fall 2019/Winter 2020	777	54.28571			2018/2019 Enrollment numbers			\$10,885.60
Intramural sports fund	\$	0.10	1.00%	\$777.54	chemical	436	9.64%	\$1,048.87
Engineering public good fund	\$	0.50	5.00%	\$3,887.71	civil	663	14.65%	\$1,594.95
Discipline clubs	\$	1.40	14.00%	\$10,885.60	comp E	298	6.59%	\$716.89
Engineering student group	\$	1.90	19.00%	\$14,773.31	electrical	500	11.05%	\$1,202.83
Engineering student activities	\$	1.90	19.00%	\$14,773.31	en ph	94	2.08%	\$226.13
Conference and competition	\$	1.50	15.00%	\$11,663.14	materials	110	2.43%	\$264.62
Engineering handbook	\$	0.75	7.50%	\$5,831.57	mechanical	996	22.01%	\$2,396.03
GEER week	\$	1.00	10.00%	\$7,775.43	mining	111	2.45%	\$267.03
Spring formal	\$	0.30	3.00%	\$2,332.63	pet e	122	2.70%	\$293.49
Health and wellness	\$	0.30	3.00%	\$2,332.63	qualifying	1195	26.41%	\$2,874.76
Engineering carnival	\$	0.20	2.00%	\$1,555.09		4525	100.00%	\$10,885.60
bridge	\$	0.15	1.50%	\$1,166.31		90500		
	\$	10.00	100.00%	\$77,754.27		0.8787200251		
				-				
Fall 2020/WInter 2021		24.16227			2019/2020 Enrollment numbers			\$11,133.38
Intramural sports fund	\$	0.10	1.00%	\$795.24	chemical	397	8.58%	\$955.05
Engineering public good fund	\$	0.50	5.00%	\$3,976.21	civil	659	14.24%	\$1,585.33
Discipline clubs	\$	1.40	14.00%	\$11,133.38	comp E	385	8.32%	\$926.18
Engineering student group	\$	1.90	19.00%	\$15,109.59	electrical	522	11.28%	\$1,255.75

Engineering student activities	\$	1.90	19.00%	\$15,109.59	en ph 98 2.12%	\$235.7
Conference and competition	\$	1.50	15.00%	\$11,928.62	materials 134 2.90%	\$322.3
Engineering handbook	\$	0.75	7.50%	\$5,964.31	mechanical 984 21.26%	\$2,367.1
GEER week	\$	1.00	10.00%	\$7,952.42	mining 125 2.70%	\$300.7
Spring formal	\$	0.30	3.00%	\$2,385.72	pet e 111 2.40%	\$267.0
Health and wellness	\$	0.30	3.00%	\$2,385.72	qualifying 1213 26.21%	\$2,918.0
Engineering carnival	\$	0.20	2.00%	\$1,590.48	4628 100.00%	\$11,133.3
bridge	\$	0.15	1.50%	\$1,192.86		
	\$	10.00	100.00%	\$79,524.16		
Fall 2020/WInter 2021 (Post Reallocation)		24.16227			2019/2020 Enrollment numbers	\$13,121.4
Intramural sports fund	\$	-	0.00%	\$0.00	chemical 397 8.58%	
Engineering public good fund	\$	-	0.00%	\$0.00	civil 659 14.24%	
Discipline clubs	\$	1.65	16.50%	\$13,121.49	comp E 385 8.32%	
Engineering student group	\$	1.90	19.00%	\$15,109.59	electrical 522 11.28%	
Engineering student activities	\$	0.50	5.00%	\$3,976.21	en ph 98 2.12%	-
Conference and competition	\$	1.00	10.00%	\$7,952.42	materials 134 2.90%	
Engineering handbook	\$	-	0.00%	\$0.00	mechanical 984 21.26%	
GEER week	\$	2.25	22.50%	\$17,892.94	mining 125 2.70%	
Spring formal	\$	1.50	15.00%	\$11,928.62	pet e 111 2.40%	-
Health and wellness	\$	1.20	12.00%	\$9,542.90	qualifying 1213 26.21%	
Engineering carnival	\$	-	0.00%	\$0.00	4628 100.00%	\$13,121.4
bridge	\$	-	0.00%	\$0.00		
	\$	10.00	100.00%	\$ 79,524.16		
		05020 /				¢25 701 5
Fall 2021/Winter 2022 (New FAMF)	~	85938.4		¢25 701 52	2021/2022 Enrollment numbers updated	\$25,781.5
Discipline Clubs	\$	3.00	30.00%	\$25,781.52	chemical 312 6.539	.,
ESGF	\$	2.00	20.00%	\$17,187.68	civil 778 16.29% comp E 503 10.53%	. ,
EPGF	\$	0.50	5.00%	\$4,296.92		
ESAF	\$	1.25	12.50%	\$10,742.30	electrical 564 11.81%	• •
GEER Week	\$	1.25	12.50%	\$10,742.30	en ph 81 1.70%	-
Health and Wellness	\$	0.80	8.00%	\$6,875.07	materials 111 2.32%	
Professional Development	\$	0.50	5.00%	\$4,296.92	mechanical 973 20.37%	. ,
Conferences and competitions	\$	0.50	5.00%	\$4,296.92	mining 97 2.03%	-
Engineering Carnival	\$	0.20	2.00%	\$1,718.77	pet e 105 2.20%	•
	\$	10.00	100.00%	\$85,938.40	qualifying 1304 27.30%	\$6,963.3

					482	8 101.07%	\$25,781.52
Fall 2022/Winter 2023	4777	85030.6		2022/2023 Enrollment numbers	updated		\$25,509.18
Discipline Clubs	\$ 3.00	30.00%	\$25,509.18	chemical	35	7 7.47%	\$1,906.38
ESGF	\$ 2.00	20.00%	\$17,006.12	civil	77	2 16.16%	\$4,122.48
EPGF	\$ 0.50	5.00%	\$4,251.53	comp E	44	9.38%	\$2,392.32
ESAF	\$ 1.25	12.50%	\$10,628.83	electrical	55	4 11.60%	\$2,958.36
GEER Week	\$ 1.25	12.50%	\$10,628.83	en ph	8	4 1.76%	\$448.56
Health and Wellness	\$ 0.80	8.00%	\$6,802.45	materials	10	2 2.14%	\$544.68
Professional Development	\$ 0.50	5.00%	\$4,251.53	mechanical	92	3 19.43%	\$4,955.52
Conferences and competitions	\$ 0.50	5.00%	\$4,251.53	mining	8	1 1.70%	\$432.54
Engineering Carnival	\$ 0.20	2.00%	\$1,700.61	pet e	9	1 1.90%	\$485.94
	\$ 10.00	100.00%	\$85,030.60	qualifying	136	28.47%	\$7,262.40
					477	7 100.00%	\$25,509.18
Fall 2023/Winter 2024	4777	85030.6		2023/2024 Enrollment numbers	2022/23		\$25,509.18
Discipline Clubs	\$ 3.00	30.00%	\$25,509.18	Chemical	35	7 7.47%	\$1,906.38
ESGF	\$ 2.00	20.00%	\$17,006.12	Civil	77	2 16.16%	\$4,122.48
EPGF	\$ 0.50	5.00%	\$4,251.53	Computer	44	9.38%	\$2,392.32
ESAF	\$ 1.25	12.50%	\$10,628.83	Electrical	55	4 11.60%	\$2,958.36
GEER Week	\$ 1.25	12.50%	\$10,628.83	Eng. Phys.	8	4 1.76%	\$448.56
Health and Wellness	\$ 0.80	8.00%	\$6,802.45	Materials	10	2 2.14%	\$544.68
Professional Development	\$ 0.50	5.00%	\$4,251.53	Mechanical	92	3 19.43%	\$4,955.52
Conferences and competitions	\$ 0.50	5.00%	\$4,251.53	Mining	8	1 1.70%	\$432.54
Engineering Carnival	\$ 0.20	2.00%	\$1,700.61	Petroleum	9	1 1.90%	\$485.94
				Qualifying	136	28.47%	\$7,262.40
Total	\$ 10.00	100.00%	\$85,030.60	Total	477	7 100.00%	\$25,509.18

	Revenue	Costs	Net
	Office of the President		
Portfolio Sub-Total:	\$ 37,800.80	\$ 47,000.80	-\$ 9,200.00
	Office of Finance		
Portfolio Sub-Total:	\$ 118,230.30	\$ 111,177.80	\$ 7,052.50
	Office Of External Relations		
Portfolio Sub-Total:	\$ 120,321.00	\$ 86,225.00	\$34,096.00
	Office of Internal		
Portfolio Sub-Total:	\$ 116,120.64	\$ 101,983.18	\$ 14,137.46
	Office of Social Events		
Portfolio Sub-Total:	\$ 112,888.37	\$ 108,606.75	\$ 4,281.62
	Office of Academic Services		
Portfolio Sub-Total:	\$ 8,609.40	\$ 9,710.00	-\$ 1,100.60
	Office of Communications		
Portfolio Sub-Total:	\$ 25,000.00	\$ 30,115.90	-\$ 5,115.90
	Office of Community		
Portfolio Sub-Total:	\$ 7,541.50	\$ 9,225.00	-\$ 1,683.50
	TOTALS		
Total:	\$ 546,512.01	\$ 504,044.43	\$ 42,467.58

Fall 2024/W	/inter 20)25 (I	PROPOSED)		Discipline Club Allocations						
Initiative	Allocat	ion	Allocation (%)	Allocation (\$)	Club	Students	Students (%)	Proportional Allocation	Equal Allocation	Total Allocation	
Discipline Club Proportional	\$1.	40	7.00%	\$6,696.20	Chemical	351	10.14%	\$679.10	\$1,116.03	\$1,795.13	
Discipline Club Equal	\$ 2	.10	10.50%	\$10,044.30	Civil	750	21.67%	\$1,451.07	\$1,116.03	\$2,567.10	
Engineering Student Group Fund	\$ 3.	50	17.50%	\$16,740.50	Computer	502	14.50%	\$971.25	\$1,116.03	\$2,087.28	
Engineering Student Activities Fund	\$ 3.	30	16.50%	\$15,783.90	Electrical	560	16.18%	\$1,083.46	\$1,116.03	\$2,199.50	
Engineering Public Good Fund	\$ O.	50	2.50%	\$2,391.50	Engineering Physics	80	2.31%	\$154.78	\$1,116.03	\$1,270.81	
GEER Week	\$ 2.	50	12.50%	\$11,957.50	Materials	108	3.12%	\$208.95	\$1,116.03	\$1,324.99	
Health & Wellness	\$ O.	40	2.00%	\$1,913.20	Mechanical	948	27.39%	\$1,834.15	\$1,116.03	\$2,950.18	
Professional Development	\$ O.	50	2.50%	\$2,391.50	Mining	90	2.60%	\$174.13	\$1,116.03	\$1,290.16	
Conferences & Competitions	\$1.	00	5.00%	\$4,783.00	Petroleum	72	2.08%	\$139.30	\$1,116.03	\$1,255.34	
Engineering Carnival	\$ O.	30	1.50%	\$1,434.90	First Year	1322					
Discipline Club Insurance	\$ 0	.75	3.75%	\$3,587.25							
Graduation Banquets Fund	\$ 1.	00	5.00%	\$4,783.00							
Department of Social Events	\$ 1.	00	5.00%	\$4,783.00							
Art Show	\$ 0.	25	1.25%	\$1,195.75							
Experiential Learning Initiatives	\$ 0	.75	3.75%	\$3,587.25							
First Year Initiatives	\$ 0.	50	2.50%	\$2,391.50							
Department of Y2Q2	\$ O.	.25	1.25%	\$1,195.75							
Totals	\$ 20.	00	100.00%	\$95,660.00	Totals	4783	100.00%	\$6,696.20	\$10,044.30	\$16,740.50	
					Total (non-first-year)	3461					

ESS Budget 23/24 with Proposed Fee ESS

1.x.x President	Jayden Brooks & Katherine Lam-Tran			REVENUE				PROJECT	TED COST		
LINE REFERENCE	DEPARTMENT	INITIATIVE/PROJECT/ENTITY	ITEM	AMOUNT	NOTES	ITEM	AMOUNT		NOTES	NET TOTAL	
					Office of th	e President					
1.0.0	Office of the Elections	ESS Sr. Exec Elections				Campaign expenses- President	\$	50.00	\$25.00 per campaign period (should a by-election need to occur)		
1.0.1						Campaign expenses- VP Internal	\$	50.00	\$25.00 per campaign period (should a by-election need to occur)		
1.0.2	2					Campaign expenses- VP External	\$	50.00	\$25.00 per campaign period (should a by-election need to occur)		
1.0.3	L					Campaign expenses- VP Finance	\$	50.00	\$25.00 per campaign period (should a by-election need to occur)		
1.0.4	•					Campaign expenses- VP Academic	\$	50.00	\$25.00 per campaign period (should a by-election need to occur)		
1.0.5	i					Campaign expenses- VP Social	\$	50.00	\$25.00 per campaign period (should a by-election need to occur)		
1.0.6	i l					Campaign expenses- VP Communications	\$	50.00	\$25.00 per campaign period (should a by-election need to occur)		
1.0.7	7					Campaign expenses- VP Community	\$	50.00	\$25.00 per campaign period (should a by-election need to occur)		
1.0.8						Elections Forums	\$	500.00	Catering and logistics		
1.0.9						CRO Honorarium	\$	300.00	per February 2023 BoD Meeting		
1.0.10						DRO Honorarium	\$	200.00	\$100.00/DRO, 2 DRO Maximum per February 2023 BoD Meeting		
1.0.1	1	Expense Contingency				Portfolio Expense Contingency	\$	300.00			
		Sub-total for department:		\$ -			\$	1,700.00		-\$	1,700.00
1.1.1	Executive Assistant					BoD Meetings Catering	\$	700.00	6 meetings @ \$175 each		
1.1.2	2					BoD Dinner	\$	750.00	1x Engineering Leadership Dinner in September		
1.1.3	k					Exec Meetings Catering & Team Bonding	Ś	1.500.00	2 meetings @ \$350 each and overhead for team building activities		
1.1.4						Fall AGM Catering		1,000.00			
1.1.5	5					Winter AGM Catering	\$	500.00			
1.1.6	j					AGM Poster Printing	\$	50.00	\$25 allotted to each AGM		
1.1.7	1					Office Supplies	Ś	100.00			
1.1.8	8					Revamping ESS Office	s 2	2,000.00	Investing into long-term items (ie:mini fridge) for the executive of	fice	
1.1.9		Expense Contingency				Portfolio Expense Contingency	\$	300.00	Various		
		Sub-total for department:		\$ -			\$ 6	5,900.00		-\$	6,900.00
1.2.0	Director of Research and Advocacy		TD Grant	\$ -	More info needed	Advocacy and Research	\$	200.00	For FOIP requests, surveys, grant applications, and general research		
1.2.1	-		SU Event Grant	\$ 2,000.00			•		·····, ····, ····, ····, ····, ····, ····, ···· ····, ·····, ·····, ·····, ·····, ·····, ·····, ·····, ·····, ·····, ·····, ·····, ·····, ·····, ·····, ·····, ·····, ·····, ·····, ···, ····, ···, ···, ···, ···, ···, ···, ···, ···, ···, ···, ···, ···	1	
		Sub-total for department:		\$ 2,000.00			\$	200.00		\$	1,800.00
1.3.0	Orientation and Annual Strategic Plan	•	FoE Orientation Grant	\$ 800.00		Engineering Orientation	\$	800.00	All costs endured by the Faculty of Engineering.		,
1.3.1	Ū					ESS Supplementary Fund			Any ESS portofolio could request for funds to balance the budget. F	inds shall be r	maiorly support a
		Sub-total for department:		\$ 800.00				3,800.00	····) F	-\$	3,000.00
1.4.0	President	Oilers Games		\$ 2.750.00	Oct. 14 (\$110 x 25 t	Vancouver		,	Oct. 14 (\$104 x 25 tickets)		
1.4.1		oner 3 dames	Seattle		Nov. 15 (\$95 x 25 t			,	Nov. 15 (\$88 x 25 tickets)		
1.4.2			Calgary	. ,	Feb. 24 (\$165 x 25			'	Feb. 24 (\$161 x 25 tickets)		
1.4.3			Colorado		Mar. 16 (\$105 x 25		+	,	Mar. 16 (\$98 x 25 tickets)		
1.4.4		Experiential Learning Initiatives	FAMF Allocation 24/25		Proposed FAMF			6,385.30			
1.4.5		Discipline Club Insurance	FAMF Allocation 24/25		Proposed FAMF			7,174.50			
1.4.6		Graduation Banquets Fund	FAMF Allocation 24/25		Proposed FAMF			9,566.00			
1.4.0		Sub-total for department:		\$ 35,000.80	ToposedTAM			4,400.80		s	600.00
		sub total for department.	I	\$ 55,000.00		l	÷)-	.,		×	500.00
Deathfalia Cult Tail				\$ 37,800.80			\$ 47	7,000.80		-\$	9,200.00
Portfolio Sub-Total:				\$ 57,600.80			ې 4	7,000.80		-2	9,200.00

ESS Budget 23/24 with Proposed Fee ESS

2.x.x Finance	Harrison Pang & Cade Mah			RE	VENUE		PROJECTED COST					
LINE REFERENCE	DEPARTMENT	INITIATIVE/PROJECT/ENTITY	ITEM	AMOUNT		NOTES	ITEM	AMOUNT		NOTES	NET TOTAL	
					Office of Fir	ance						
2.0.0	Vice President of Finance	FAMF Allocations	Chemical Engineering Club	\$	3,590.27		Chemical Engineering Club	\$	3,590.27			
2.0.1			Civil Engineering Club	\$	5,134.20		Civil Engineering Club	\$	5,134.20			
2.0.2			Computer Engineering Club	\$	4,174.56		Computer Engineering Club	\$	4,174.56			
2.0.3			Electrical Engineering Club	\$	4,399.00		Electrical Engineering Club	\$	4,399.00			
2.0.4			Engineering Physics Club	\$	2,541.63		Engineering Physics Club	\$	2,541.63			
2.0.5			Material Engineering Club	\$	2,649.97		Material Engineering Club	\$	2,649.97			
2.0.6			Mechanical Engineering Club	\$	5,900.37		Mechanical Engineering Club	\$	5,900.37			
2.0.7			Mining Engineering Club	\$	2,580.32		Mining Engineering Club	\$	2,580.32			
2.0.8			Petroleum Engineering Club	\$	2,510.67		Petroleum Engineering Club	\$	2,510.67			
2.0.9			First Year Engineering Club			Based on 2022/23 Enrollment N	First Year Engineering Club			Based on 2022/23 Enrollment Numbers		
2.0.10		Expense Contingency										
		Sub-total for department:	2	\$	33,481.00			\$	33,481.00		\$	-
2.1.0	Directorship of Auditing And Finance	Accounting Service					Financial statements	\$	4,935.00	Yearly financial review and bookkeeping		
2.1.1							Accounting services	\$	230.00	Accounting Sage subscription - \$18.90 pe	2	
2.1.3		Insurance					Insurance Renewal/Change	\$	2,400.00	Organization insurance coverage		
		Sub-total for department:		\$	-			\$	7,565.00		-\$	7,565.00
2.2.0	Directorship of Funding	g Engineering Student Group Fund	FAMF Allocation 24/25	\$	33,481.00	Restricted Fund	Grants	\$	33,481.00	Restricted Fund		
2.2.1		Engineering Student Activity Fund	FAMF Allocation 24/25	\$	31,567.80	Restricted Fund	Grants	\$	31,567.80	Restricted Fund		
2.2.2		Engineering Student Public Good Fund	FAMF Allocation 24/25	\$	4,783.00	Restricted Fund	Grants	\$	4,783.00	Restricted Fund		
2.2.3		Funding Committee Meeting Meals And Material					Food And Material	\$	300.00			
		Sub-total for department:		\$	69,831.80			\$	70,131.80		-\$	300.00
2.3.0	Directorship of Sponsorship	Sponsorship	Handbook Advertising	\$	7,417.50						1	
2.3.1			EnggLink Advertising	\$	500.00							
2.3.2			Event Advertising	\$	7,000.00	More event sponsors needed.						
		Sub-total for department:	Ŭ	\$	14,917.50	-		\$	-		\$	14,917.50
		•			-		1					
		Portfolio Sub-Total:		Ś	118,230,30			Ś	111.177.80		Ś	7.052.50

3.x.x External	Mikael Schmidtke & Aamir Mohamed			PROJECTED REVEN	NUE		PROI	CTED COST	
LINE REFERENCE	DEPARTMENT	INITIATIVE/PROJECT/ENTITY	ITEM	AMOUNT		ITEM	AMOUNT	NOTES	NET TOTAL
Office Of External Relation		······							
3.0.0	Vice President of External Relations	WESST	FAMF Allocation - Conf/Comp	\$ 9,566.00		WESST Membership	\$ 1,200.00	0.25 each - 4800 students	
3.0.1		FoE	Faculty Sponsorship (TBD)		Maximum of \$22,000		. ,		
3.0.2		CFES	·;	+,	···,,	CFES Membership	\$ 3,600,00	0.75 each - 4800 students	
3.0.3						er zo memoeromp	\$ 5,000.0		
3.0.4		PM – Ottawa				PM Delegate Fee	\$ 400.00	2 delegates	
3.0.5		FM - Ottawa						https://www.google.com/travel/flights/search?tfs=CI	
									9
3.0.6						PM Contingency	\$ 100.00		
3.0.7									
3.0.8		AGMR - London					\$ 345.00		
3.0.9							\$ 430.00		
3.0.10						AGMR Contingency	\$ 100.00		
3.0.11									
3.0.12		CDE – Kitchener	CDE Student Payments (25% of Cost)	\$ 648.00		CDE Delegate Fee	\$ 900.00	3 delegates	
3.0.13						CDE Travel	\$ 2,000.00	https://www.google.com/travel/flights/search?tfs=Cl	8
3.0.14						CDE Contingency	\$ 100.00		
3.0.15									
3.0.16		CELC - St. Johns	CELC Student Payments (25% of Cost)	\$ 1,359.00		CELC Delegate Fee	\$ 2,500.00	4 delegates, will decrease to 3 due to budgetary constra	
3.0.17				,,				need to search flights	
3.0.18							\$ 100.00		
3.0.19						erecontingency	- 100.00		
3.0.20		CSE - Toronto	CSE Student Payments (25% of Cost)	\$ 808.00		CSE Delegate Fee	¢ 1.000.00	4 delegates	
		CSE - Toronto	CSE Student Payments (25% of Cost)	\$ 808.00		_		4 delegates	
3.0.21								https://www.google.com/travel/flights/search?tfs=Cl	1
3.0.22						CSE Contingency	\$ 100.00		
3.0.23									
3.0.24		EM - Victoria	EM Student Payment (25% of Cost)	\$ 140.00		EM Delegate Fee	\$ 250.00		
3.0.25						EM Travel	\$ 250.00)	
3.0.26						EM Contingency	\$ 100.00		
3.0.27									
3.0.28		Contingency				Contingency	\$ 200.00)	
3.0.29									
		Sub-total for department		\$ 22,521.00			\$ 20,875.00)	\$1,646.00
3.1.0	Division of Career Fair	Career Fair	Booth Sales		\$900 each booth - 40 each day for 3 days (40 booths - \$250 per	
3.1.1			Info Session Sales		3 sessions - \$200			\$5,000 per day - 3 days	
3.1.2				\$ 000.00	536330113 \$200			pamphlets, posters	
3.1.3							\$ 400.00		
3.1.4									
							\$ 200.00 \$ 200.00		
3.1.5							+		
3.1.6						Other Supplies (name tags, stickers,			
3.1.7						Expense Contingency	\$ 200.0		
3.1.8									
		Sub-total for department	:	\$ 97,800.00			\$ 27,700.00		\$70,100.00
3.2.0	Division of Competitions	UAEC				Competition Materials	\$ 1,000.00		
3.2.1						Catering	\$ 1,500.00		
3.2.2						APEGA Rep Hospitality	\$ 100.00		
3.2.3							\$ 500.00		
3.2.4							\$ 700.00		1
3.2.6							\$ 200.00		
3.2.7						0.,			
3.2.8		WEC - Winnipeg				WEC Delegate Fees	\$ 10 400 0	26 attendees	
3.2.9		minipeg					\$ 13,000.00		
3.2.9									
						WEC Contingency	\$ 100.00		
3.2.11							¢		
3.2.12		CEC - Calgary					\$ 3,600.00		
3.2.13							\$ 500.00		
						CEC Contingency	\$ 100.00		
3.2.14									
3.2.14 3.2.15		Sub-total for department	:				\$ 31,700.00		-\$31,700.00
3.2.14	Division of Institutional Outreach	Sub-total for department Transfer Relations	:				\$ 31,700.00 \$ 200.00		-\$31,700.00
3.2.14 3.2.15	Division of Institutional Outreach		:			General			-\$31,700.00
3.2.14 3.2.15 3.3.0	Division of Institutional Outreach					General	\$ 200.00		-\$31,700.00

3.x.x External	Mikael Schmidtke & Aamir Mohame	d		PROJECTED REV	ENUE		PRO	JECTED COST	
LINE REFERENCE	DEPARTMENT	INITIATIVE/PROJECT/ENTITY	ITEM	AMOUNT	NOTES	ITEM	AMOUNT	NOTES	NET TOTAL
3.3.4						Contingency	\$ 50.	00	
3.3.5									
3.3.6		High School Project Group Demo Day				Project Demos	\$ 1,500.	00	
3.3.7						Food/Beverage	\$ 1,500.	00	
3.3.8						Contingency	\$ 150.	00	
3.3.9									
		Sub-total for department:	:	\$ -			\$ 3,650.	00	-\$3,650.00
3.4.0	Division of Project Group Services	Fall Workshop				Demonstration Resources	\$ 500.	00 material cost	
3.4.1						Handouts	\$ 200.	00	
3.4.2						Food/Beverages	\$ 200.	00	
3.4.3						Contingency	\$ 100.	00	
3.4.4									
3.4.5		Winter Workshop				Demonstration Resources	\$ 300.	00 material cost, include leftover from last Winter	
3.4.6						Handouts	\$ 200.	00	
3.4.7						Food/Beverages	\$ 200.	00	
3.4.8						Contingency	\$ 100.	00	
3.4.9									
3.4.10		ESS Project Lead Meeting				Food/Beverages	\$ 400.	00	
3.4.11									
3.4.13		ESS Involvement in Faculty Initiatives				Sponsorship Pitch Night	\$ 100.	00	
3.4.15									
		Sub-total for department:	:	\$ -			\$ 2,300.	00	-\$2,300.00
		Portfolio Sub-Total:		\$ 120,321.00	0		\$ 86,225.	00	\$34,096.00

4.x.x Internal	Shreya and Aneesha			REV	ENUE			PROJECTED COST	
LINE REFERENCE	DEPARTMENT	INITIATIVE/PROJECT/ENTITY	ITEM	AMOUNT	NOTES	ITEM	AMOUNT	NOTES	NET TOTAL
					Office of Inter	nal			
4.0.0	Vice President of Internal Relations	Portfolio Expense Contingency				Expense Contingency	\$ 500.00		
		Sub-total for department:		\$ -			\$ 500.00		-\$ 500.00
4.1.0	Directorship of Recruitment	Recruitment				Advertising/Marketing	\$ 100.00		
		Sub-total for department:		\$ -			\$ 100.00		-\$ 100.00
4.2.0	Directorship of Human Resources	Volunteer Appreciation				VOTM	\$ 210.00	\$30 per month	
4.2.1						GEER Store Merchandise	\$ 250.00	Volunteer discount amount for merch	-
4.2.2						VAP #1	\$ 1,750.00	ESS Wide	_
4.2.3						VAP #2	\$ 1,750.00	ESS Wide	
4.2.4						VAP #3	\$ 162.50	President Portfolio	
4.2.5						VAP #4	\$ 100.00	Finance Portfolio	
4.2.6						VAP #5	\$ 350.00	External Portfolio	
4.2.7						VAP #6	\$ 425.00	Internal Portfolio	
4.2.8						VAP #7	\$ 387.50	Social Portfolio	
4.2.9						VAP #8	\$ 287.50	Academics Portfolio	
4.2.10						VAP #9	\$ 562.50	Communications Portfolio	
4.2.11						VAP #10	\$ 225.00	Community Portfolio	
		Sub-total for department:		\$ -			\$ 6,460.00		-\$ 6,460.00
4.3.0	Directorship of Operations	Storage Space				Supplies	\$ 100.00		1
4.3.1		Merchandise for Events				General Merchandise	\$ 300.00		
4.3.2		Locker Sales		\$ 2,000.00	138 lockers, \$10 per semester,	Locks	\$ 330.00	\$8 per lock, need to check specific number of new locks needed, budgeted for 40	
4.3.3						Upkeep & Upgrades	\$ 2,000.00	Paint, brushes, tarps, lights for GEER Store	
4.3.4		GEER Store				Events	\$ 1,000.00	\$200 for decoration, \$800 for snacks for volunteers	
4.3.5		Expense Contingency				Expense Contingency	\$ 100.00		
		Sub-total for department:		\$ 2,000.00			\$ 3,830.00		-\$ 1,830.00
4.4.0	Directorship of Merchandise	Costs Of Goods Sold		\$ 50,400.00	\$40 per hoodie for 1400 [10%	Hoodies	\$ 35,000.00	Increased from last year (600 for both terms) to 800 Fall and 600 Winter at \$25 pe	1
4.4.1				\$ 2,860.00		Stationary	\$ 2,500.00		
4.4.2				\$ 7,425.00	\$5 per pad, excluding rollover	Engineering Pads	\$ 5,500.00	200 pads are \$684 + GST (\$3.42 per for 300 pads)	
4.4.3				\$ 13,000.00	\$29 per [10% margin]	Calculators	\$ 10,500.00	Tx TI-36 at \$20 per, 500 in total	
4.4.4				\$ 21,900.00	Crewnecks: \$35,	Other Merch/Clothing	\$ 15,000.00	Crewnecks: \$20.25, patches: \$1,500 for social	
		Sub-total for department:		\$ 95,585.00			\$ 68,500.00		\$ 27,085.00
4.5.0	Directorship of First Year	First Year Retreat	Ticket Sales	\$ 13,752.64	Check ticket prices for indoor/	Camp Warwa Accomodation	\$ 10,880.00		
4.5.1						Activity Supplies	\$ 600.00		
4.5.2						Transportation	\$ 6,130.18		
4.5.3		First Year Elections				First Year Transition Dinner	\$ 200.00		
4.5.4		First Year Bonfire				Bonfire (supplies)	\$ -	Covered by FYEC funds	
		First Year Initiatives		\$ 4,783.00	FAMF		\$ 4,783.00		
		Sub-total for department:		\$ 18,535.64			\$ 22,593.18		-\$ 4,057.54
		Portfolio Sub-Total:		\$ 116,120.64			\$ 101,983.18		\$ 14,137.46

	Ciara & Michael			REVEN					CTED COST	
INE REFERENCE	DEPARTMENT	INITIATIVE/PROJECT/ENTITY	ITEM	AMOUNT	NOTES	ITEM	AMOUNT	Г 	NOTES	NET TOTAL
					Office of Social Events					
5.0.0	Vice President of Social Events						\$ 3,0			
5.0.1		Various						257.25	\$35 x 7 months + GST	
5.0.2			Donations to charity (e.g. Dunk Tank donation			Donations to charity (e.g. Dunk Tank	\$	-		
5.0.3		Department of Social Events		\$ 9,566.00	FAMF					
		Sub-total for departmen	t:	\$ 9,566.00			\$ 3,2	257.25		\$ 6,308.7
5.1.0	Director of GEER Week	FAMF Allocation	FAMF Allocation 23/24	\$ 23,915,00	Estimate based on 2022/2023 year					
5.1.1	Director of GLER Week	Engineering Banquet	Ticket Sales		200 Tix at \$45 each					-
5.1.2		Engineering builduct	Liquor Sales	\$ 3,000.00	200 11/20 949 Cacin					-
5.1.3			SGS Event Grant	\$ 5,000.00	Maximum of \$2,000	Venue Rental & Food	\$ 17,5	500.00		-
5.1.4			SGS Event Grant	\$ -	Maximum of \$2,000					
								00.00		
5.1.5								200.00		
5.1.6									To be planned	
5.1.7						Decoration	\$ 1,5	500.00		
5.1.8						DJ, Lights, Equipment Rental	\$ 3,0	00.00	\$ 28,200.00	
5.1.9		Battle of the Bands	Ticket Sales	\$ 5,500.00	550 tickets at \$10 each	Venue	\$	-		
5.1.10						Insurance	\$ 6	650.00		
5.1.11								00.00		
5.1.12								500.00		
5.1.13								500.00		
5.1.14		Panda's Game						100.00		1
			T 1 (c)	¢						
5.1.15		Opening Ceremony	Ticket Sales	\$ 315.00	70 tickets sold for \$5 each [10% margin]				For ESS VP Soc, and GEER Week Vols - Its gonna be a long	e
5.1.16			Liquor Sales					150.00		
5.1.17						Venue Rental	\$ 1,0	00.00		
5.1.18		Dodgeball				Venue Rental	\$ 7	750.00		
5.1.19						Equipment Rental	\$	-		
5.1.20		Tug of War					\$	150.00		
5.1.21		0				Venue Rental	\$ 4	+00.00		
5.1.22								100.00		
5.1.23		Service gos Hunt						50.00		
5.1.24		Scavenger Hunt								
		Pancake Breakfast						500.00		
5.1.25							\$	-		
5.1.26		Obstacle Course						500.00		
5.1.27						Venue Rental	\$ 4	400.00		
5.1.28						Supplies	\$ 2	200.00		
5.1.29		Movie Night				Food	\$	-	Popcorn	
5.1.30		Toboggan Races				Food/Supplies	\$ 1	100.00		
5.1.31								250.00		
5.1.32		AYSTAFY	Ticket Sales	\$ 1350.00	100 tickets sold for \$15 each [10% margin]			100.00		
		ATSTAFT		\$ 1,550.00	Too tickets sold for \$15 each[10%margh1]					
5.1.33			Liquor Sales					250.00		
5.1.34								500.00		1
5.1.35		Design Competition						200.00		
5.1.36		Spelling Bee	Ticket Sales	\$ 450.00	100 tickets sold for \$5 each [10% margin]		\$ 8	300.00		
5.1.37						Drink tickets	\$	-		
5.1.38		Large Posters				Fireproofing	\$	55.00		
5.1.39		General Expenses						200.00		
5.1.40								100.00		
5.1.41									Stickers, Patches, Jerseys, Volunteer T-shirts	
5.1.42								200.00	Success, ratches, Jerseys, volunteer I-Stiffts	-
2.1.42						Meeting Materials	ə 2	200.00		
5.1.43						Registration	\$ 4	+00.00	https://www.uline.ca/BL_821/Tyvek-Wristbands?pricode=DD5378 Wristbands	<u>&u</u>
									WHStudius	1
5.1.44			T 1 (c)	¢ 0				250.00		
5.1.45		Beer Tasting	Ticket Sales	\$ 800.00	100 tickets sold for \$10 each [20% margin]			500.00		1
5.1.46								500.00		_
5.1.47						Venue	\$ 5	500.00		
5.1.48		Drag Show	Ticket Sales	\$ 1,000.00	100 tickets sold at \$10 each	Drag Show Reimburments	\$ 2,0	00.00		
5.1.49								+00.00		1
5.1.50								500.00		1
5.1.50		Tech Display						200.00		1
		reen Display						500.00		-
								200.00		
5.1.52 5.1.53		Points						200.00		

INE REFERENCE				REVEN			PROJE		_
	DEPARTMENT	INITIATIVE/PROJECT/ENTITY	ITEM	AMOUNT	NOTES		AMOUNT	NOTES	NET TOTAL
1.55		Contingency	/			GEER Week Contingency	\$ 5,000.00		
1.56									
		Sub-total for department:	:	\$45,330.00			\$ 51,870.00		-\$ 6,540.
.2.0	Director of Sporting Events	Ski Trip	Ticket Sales	\$ 31,800,00	50 Attendees, 20 @600 (Shared bed), 30@660 (Singl	Package Cost	\$ 25.000.00	50 Attendees, 20@ 430 (Share bed), 30 @ 490 (Single Be	e
.2.1	1 0	•		,		Insurance	\$ 600.00		
5.2.2						Contingency	\$ 3,000.00		
5.2.3							1		_
						Busses		1 bus, 50 people MAX	
5.2.4		eSports	Ticket Sales	\$ 500.00	100 people, \$5 per player	Venue Rental		OKG rental estimate	_
5.2.5						Prizing	\$ 200.00		_
5.2.6		Intramurals	Futsal Tournament		10 Teams \$50 per team	Venue Rental		Overall Venues for ESS Intramurals	
5.2.7			Dodgeball Tournament	\$ 500.00	10 Teams \$50 per team	Equipment	\$ 300.00		
5.2.8			Walleyball Tournament	\$ 500.00	10 Teams \$50 per team	Insurance	\$ 150.00		
5.2.9						Posters	\$ 150.00	For Sporting Events Portfolio	
5.2.10		Sponsored Intramurals	Red Eye team	\$ 200.00	Fall	Red Eye team	\$ 200.00		-
5.2.11			Big Pink Volleyball Tournament team	\$ 42.00		Big Pink Volleyball Tournament team			
5.2.12			Inflatables Tournament team	\$ 42.00		Inflatables Tournament team	\$ 42.00		-
									-
5.2.13			Red Eye team	\$ 200.00		Red Eye team	\$ 200.00		
5.2.14			Big Pink Volleyball Tournament team	\$ 42.00		Big Pink Volleyball Tournament team		Winter	-
5.2.15			Inflatables Tournament team	\$ 42.00	Winter	Inflatables Tournament team		Winter	+
		Sub-total for department:		\$34,368.00			\$ 40,418.00		-\$ 6,050
5.3.0	Director of Social Events	Engineering Carnival	FAMF Allocation 23/24	\$ 9,566.00	Estimates based on 2023/2024 enrollment numbers	Dunk Tank, Inflatables, Utilities, Ent	\$ 2,100.00		
5.3.1			Ticket Sales	\$ 366.87		Carnival Games & Prizes	\$ 450.00		
5.3.2						Printing	\$ 100.00		-
5.3.3						-	\$ 100.00		_
5.3.4						Carnival Contingency			_
		Halloween				Candy			
5.3.5		Christmas Market	Table Sales		40 tables @ \$10	Craft Supplies	\$ 100.00		_
5.3.6			Sponsorships		Drink Sponsorships / Craft Sponsorships				_
5.3.7		Glow Party	Ticket Sales	\$ 3,500.00	250Tickets @ \$15 each, \$1 per ticket will be donated to Charity	Venue Rental	\$ 150.00		
5.3.8						Insurance	\$ 200.00		
5.3.9						Drink Tickets	\$ -		
5.3.10						Supplies	\$ 500.00	Glowy things	
5.3.11		Passive & Active Events				Prizing	\$ 500.00		-
5.3.12		Paint-balling	Ticket Sales	\$ 2,000,00	50 Tickets at \$40	Tickets		50 Tickets at \$30 - https://www.780paintball.com/pain	athall
5.3.13			Ticket Sales	\$ 1,500.00		Tickets		60 Tix @ \$22	
		Escape Room					, ,		_
5.3.14		Faculty Mixer	Ticket Sales	\$ 3,500.00	250 Tickets @ \$15 each, \$1 per ticket to charity	Venue Rental	\$ 150.00		_
5.3.15						Insurance	\$ 200.00		
5.3.16						Supplies	\$ 500.00		
5.3.17		Special Events				Venue Rentals	\$ 200.00		
5.3.18						Rentals	\$ 50.00		
5.3.19		General Portfolio				Printing Material	\$ 500.00		
		Sub-total for department:		\$ 21,032.87		5	\$ 8,670.00		\$ 12,362
5.4.0	Director of Y2Q2	Social Event #1	Faculty Funding	\$ -		Food/Beverages	\$ 200.00		+,502
5.4.1	51101011202	Social LVCIIL #1		<u>ې</u>					
		Cardial Event #2				Advertising	\$ 25.00		+
5.4.2		Social Event #2				Food/Beverages	\$ 200.00		-
5.4.3						Advertising	\$ 25.00		
5.4.4		Social Event #3				Food/Beverages	\$ 200.00		_
5.4.5						Advertising	\$ 25.00		
5.4.6		Social Event #4				Food/Beverages	\$ 200.00		
5.4.7						Advertising	\$ 25.00		
5.4.8		GEER Week Team	Refundable Deposit	\$ 200.00		Team Flag	\$ 50.00		
5.4.9						Props/Decorations	\$ 100.00		
5.4.10						Refundable Deposit	\$ 200.00		-
5.4.11							\$ 100.00		
						Costume Supplies			-
5.4.12						Team Supplies	\$ 300.00		_
5.4.13						Keg and other Supplies	\$ 200.00		_
5.4.14		Department of Y2Q2		\$ 2,391.50	FAMF		\$ 2,391.50		
						Contingency	\$ 150.00		
.4.15									
		Sub-total for department:	:	\$ 2,591.50			\$ 4,391.50		-\$ 1,800

ESS Budget 23/24 with Proposed Fee ESS

	Tri Nguyen and Carlo Suante			REVENU	E	PROJECTE	DCOST		
LINE REFERENCE	DEPARTMENT	INITIATIVE/PROJECT/ENTITY	ITEM	AMOUNT	NOTES	ITEM	AMOUNT	NOTES	NET TOTAL
				Office of A	cademic Services				
6.0.0	Vice President of Academic Relations	Expense Contingency				Various	\$ 1,000.00		
6.0.1		Advertising fees				Online and offline advertising (Instagram or posters)	\$ 250.00		
6.0.2		Mailing Fees				Envelopes, Stamps, Packages, etc.	\$ 50.00		
6.0.3		Volunteer Appreciation				Incentives for portfolio	\$ 200.00		
6.0.4		Workshop Deposits		\$ -			\$ -		
		Sub-total for department:		\$ -			\$ 1,500.00		-\$1,500.00
6.1.0	Directorship of Health And Wellness		FAMF Allocation 22/23	\$ 3,826.40	Estimates based on 2022/202	2			
6.1.1		Physical challenges				First aid kit 1 x \$40 + Electrolytes for crampings 10 x \$10	\$ 140.00		
6.1.2									
6.1.3		Midterms and Finals Snacks and Drinks				Various snacks (Rice krispies, etc) ~9000pcs of snacks required	\$ 1,000.00	15 Best Bulk Snacks To Get at Costco For Unc	i
6.1.4		Geer Lounge Night				Catering for event (3 pizzas/event x 8 events)	\$ 480.00	repeated monthly	
6.1.5						Gifts for presenters / guest speaker	\$ 400.00	\$50/gift	
6.1.6						Supplies for monthly challenges	\$ 240.00	\$30/event	
6.1.7						Gaming prizes	\$ 100.00	Potential collaboration with the E-Sports	
6.1.9		Advocacy Incentives				Incentives for mental health surveys/events	\$ 100.00		
6.1.10		Stationary				Construction paper/markers	\$ 50.00		
		Sub-total for department:		\$ 3,826.40			\$ 2,510.00		\$ 1,316.40
6.2.0	Directorship of Academics	GAP Program Kick-Off Events (Fall/Winter)				Snacks/Pizza (\$250) x 2	\$ 500.00	In-person/Online: Money goes towards doo	r
6.2.1	· ·	Mid-program prizes and incentives				Gift cards, trophy, etc	\$ 500.00	1 , , , , , , , , , , , , , , , , , , ,	
6.2.5									
6.2.6		USRIs and Database (Fall/Winter)				Gift cards, prizes, etc	\$ 400.00	Prizes (4 x \$50 gift cards) + (8 x \$25 prizes)	
6.2.8									
		Sub-total for department:		\$ -			\$ 1,400.00		-\$1,400.00
6.3.0	Directorship of Professional Developme	nt	FAMF Allocation 22/23	\$ 4,783.00	Estimates based on 2022/202				
6.3.1		Elko Garage Training				\$100 in incentives and gifts for presenters	\$ 100.00		
6.3.2						Catering (\$130) if in person	\$ 100.00		
6.3.3		Engineers in Diverse Fields (Fall)				\$100 in incentives and gifts for presenters	\$ 100.00		
6.3.4						\$150 in catering	\$ 150.00	if in person	
6.3.5		Excel Workshops (Fall, Online)				Instructor Fees (9 hrs) (around \$900)	\$ 900.00		
6.3.6						Survey Incentives/Prizes (\$100)	\$ 100.00		
6.3.7		Additional Workshop (Winter, Topic TBD)				Instructor Fees (9 hrs) (around \$900)	\$ 900.00		
6.3.8						Survey Incentives/Prizes (\$100)	\$ 100.00		
6.3.9		Leadership / Networking possible collab with APEGA				\$100 in incentives and gifts for presenters	\$ 100.00		
6.3.10						\$150 in catering	\$ 150.00	if in person	
		Sub-total for department:		\$ 4,783.00		-	\$ 2,700.00		\$ 2,083.00
6.4.0	Directorship of E&I	How2 Workshops				Pamphlet Printing (200 x \$1.50)	\$ 300.00		
6.4.1	· · · · · · · · · · · · · · · · · · ·	•				Snacks/Pizza (8 x \$100) or Incentive prizes (8 x \$100)	\$ 800.00		
6.4.2						Gifts for presenters (2 x \$100)	\$ 200.00		
6.4.3						Door gifts (8 x \$25)	\$ 200.00		
6.4.4						Shipping fees	\$ 100.00		
		Sub-total for department:		\$ -			\$ 1,600.00		-\$1,600.00
		Portfolio Sub-Total:		\$ 8,609.40			\$ 9,710.00		-\$ 1,100.6

7.x.x Communications	s Taha & Megan			REVENUE				PROJECTED COST	
INE REFERENCE	DEPARTMENT	INITIATIVE/PROJECT/ENTITY	ITEM	AMOUNT	NOTES	ITEM	AMOUNT	NOTES	NET TOTA
						Office of Communication			1
7.0.0	Vice President of Communications	Design				Canva	\$ 157.49	Annual	
7.0.1		Contingency					\$ 100.00		
		Sub-total for department:	:	\$ -			\$ 257.49		-\$ 257.4
7.1.0	Directorship of Photography	Camera Equipment				GEEKOTO Softbox Lighting*	\$ 120.00		
7.1.1						NEEWER Camera Stabilizer*	\$ 85.00		
7.1.2						Zhiyun Smooth Q3 Gimbal Stabilizer Combo - Grey*	\$ 125.00		
7.1.3						Camera tripod/monopod*	\$ 140.00	https://www.amazon.ca/Concept-Aluminum-Monopod-Carrying-Capacity/dp/B088FNBZJL?th=	=
7.1.4						2x Canon 50mm 1.8 lenses*	\$ 650.00		
7.1.5									
7.1.6		Contingency					\$ 100.00		
		Sub-total for department:	:	\$ -			\$ 1,220.00		-\$ 1,220.
7.2.0	Directorship of Outreach	Printing				Poster Printing	\$ 200.00	Advertisment posters	
7.2.1						Banner Printing	\$ 1,200.00	GEER Week, Engg Carnival, etc.	
7.2.2						Lamination	\$ 100.00	For any posters that need to stay up year round or can be repeated in the future (i.e recruitment)	
		Sub-total for department:	:	\$ -			\$ 1,500.00		-\$ 1,500.
7.3.0	Directorship of IT	Website				Squarespace Subscription	\$ 264.60	Annual subscription cost	
7.3.1									
		Sub-total for department:	:	\$ -			\$ 264.60		-\$ 264.6
7.4.0	Directorship of Branding	General Organization Branding				Adobe Suite	\$ 1,473.81	3 Licenses (annual)	
7.4.1									
		Sub-total for department:	:	\$ -			\$ 1,473.81		-\$ 1,473.
7.5.0	Directorship of Publications	Handbook		\$ -		Printing	\$ 9,750.00	Takes into account inflation + new spring/summer section. If all goes to plan, this also means anot	t ł
7.5.1		Yearbook	Yearbooks sold	\$ 25,000.00	\$25 pre-order, \$30	Printing	\$15,650.00	~ 1000 prints? ~ 100 pages at 15.65\$/book but 2 pages reserved for advertisements:)	
7.5.2			Advertising	\$ -	potential sponsors				
		Sub-total for department:		\$ 25,000.00			\$ 25,400.00)	-\$ 400.
			·			·			
		Portfolio Sub-Total:		\$ 25,000.00			\$ 30,115.90		-\$ 5,115.9

*Capital improvement items, will depend on budget constraints but accouting as expenses for now

8.x.x Community	Elly and Micah		REVENUE			PROJECTED COST			
LINE REFERENCE	DEPARTMENT	INITIATIVE/PROJECT/ENTITY	ITEM	AMOUNT	NOTES	ITEM	AMOUNT	NOTES	NET TOTAL
Office of Community									
8.0.0	Vice President of Community	Community Intiatives				First Year Brochures	\$ 341.25		
8.0.1						MecE 5 Lounge	\$ 1,158.75		
	·	Sub-total for department:		\$ -			\$ 1,500.00		-\$ 1,500.00
8.1.0	Directorship of Engineering Art Show	Engineering Art Show	Faculty Grant	\$ 3,000.00					
8.1.1			FAMF Allocation	\$ 2,391.50					
8.1.2						Opening Ceremony (Paint by circles)	\$ 500.00		
8.1.3			\$5 per student	\$ 250.00		Bob Ross Paint Night	\$ 300.00		
8.1.4			\$10 per student	\$ 500.00		Plant & Paint	\$ 350.00		
8.1.5			\$7 per student	\$ 250.00		Photo Walk	\$ 300.00		
8.1.6			\$5 per student	\$ 250.00		Crochet Workshop	\$ 100.00		
8.1.7			\$10 per student	\$ 900.00		Closing ceremonies and Talent Show	\$ 1,500.00		
8.1.8						Misc (printing, cleaning supplies, etc)	\$ 300.00		
8.1.9		Contingency					\$ 100.00		
		Sub-total for department:		\$ 7,541.50			\$ 3,450.00		\$ 4,091.50
8.2.0	Directorship of Sustainability	DishZero Collab (potential)					\$ 500.00		
8.2.1		Ewaste Collection				Advertising	\$ 50.00		
8.2.2		Sustainability Initiatives TBD					\$ 1,500.00		
8.2.3									
		Sub-total for department:		\$ -			\$ 2,050.00		-\$ 2,050.00
8.3.0	Directorship of Philanthropy	Pi Throw				Supplies	\$ 400.00	March 14	
8.3.1						Advertising/Printing	\$ 100.00		
8.3.2		Headshave				Appreciation Stickers	\$ 50.00		
8.3.3						Food	\$ 200.00		
8.3.4						Advertising/Printing	\$ 50.00		
8.3.5						Prize	\$ 100.00		
8.3.6		BSA X ESS Smas a Car				Supplies	\$ 500.00		
8.3.7						Advertising/Printing	\$ 25.00		
8.3.8		Contingency					\$ 300.00		
		Sub-total for department:		\$ -			\$ 1,725.00		-\$ 1,725.00
8.4.0	Directorship of EDID	General Organization Branding				Misc EDID initiaives	\$ 500.00		
		Sub-total for department:		\$ -			\$ 500.00		-\$ 500.00
			·			·			
		Portfolio Sub-Total:		\$ 7,541.50			\$ 9,225.00		-\$ 1,683.50

Winter 2019		24428			2018/2019 Enrollment numbers			\$4,285.7
Intramural Sports fund	\$	0.10	1.43%	\$348.97	chemical	436	9.64%	\$412.9
Bridge	\$	0.15	2.14%	\$523.46	civil	663	14.65%	\$627.9
Engineering carnival	\$	0.15	2.14%	\$523.46	comp E	298	6.59%	\$282.2
Health and Wellness services	\$	0.25	3.57%	\$872.44	electrical	500	11.05%	\$473.5
Spring Formal	\$	0.30	4.29%	\$1,046.91	en ph	94	2.08%	\$89.0
Bandanas	\$	0.40	5.71%	\$1,395.89	materials	110	2.43%	\$104.18
Geer Week	\$	0.50	7.14%	\$1,744.86	mechanical	996	22.01%	\$943.3
Engineering handbook	\$	0.65	9.29%	\$2,268.31	mining	111	2.45%	\$105.1
Discipline Clubs	\$	1.00	14.29%	\$3,489.71	pet e	122	2.70%	\$115.5
Student group funds	\$	1.00	14.29%	\$3,489.71	qualifying	1195	26.41%	\$1,131.8
Engineering student activities fund	\$	1.00	14.29%	\$3,489.71		4525	100.00%	\$4,285.7
Conference and competition	\$	1.50	21.43%	\$5,234.57				
	\$	7.00	100.00%	\$24,428.00				
Fall 2019/Winter 2020		54.28571			2018/2019 Enrollment numbers			\$10,885.60
Intramural sports fund	\$	0.10	1.00%	\$777.54	chemical	436	9.64%	\$1,048.8
Engineering public good fund	\$	0.50	5.00%	\$3,887.71	civil	663	14.65%	\$1,594.9
Discipline clubs	\$	1.40	14.00%	\$10,885.60	comp E	298	6.59%	\$716.89
Engineering student group	\$	1.90	19.00%	\$14,773.31	electrical	500	11.05%	\$1,202.8
Engineering student activities	\$	1.90	19.00%	\$14,773.31	en ph	94	2.08%	\$226.1
Conference and competition	\$	1.50	15.00%	\$11,663.14	materials	110	2.43%	\$264.62
Engineering handbook	\$	0.75	7.50%	\$5,831.57	mechanical	996	22.01%	\$2,396.0
GEER week	\$	1.00	10.00%	\$7,775.43	mining	111	2.45%	\$267.0
Spring formal	\$	0.30	3.00%	\$2,332.63	pet e	122	2.70%	\$293.49
Health and wellness	\$	0.30	3.00%	\$2,332.63	qualifying	1195	26.41%	\$2,874.70
Engineering carnival	\$	0.20	2.00%	\$1,555.09		4525	100.00%	\$10,885.60
bridge	\$	0.15	1.50%	\$1,166.31		90500		
	\$	10.00	100.00%	\$77,754.27		0.8787200251		
Fall 2020/WInter 2021	795	24.16227			2019/2020 Enrollment numbers	;		\$11,133.38
Intramural sports fund	\$	0.10	1.00%	\$795.24	chemical	397	8.58%	\$955.0

Engineering public good fund	\$	0.50	5.00%	\$3,976.21	civil	659	14.24%	\$1,585.33
Discipline clubs	\$	1.40	14.00%	\$11,133.38	comp E	385	8.32%	\$926.18
Engineering student group	\$	1.90	19.00%	\$15,109.59	electrical	522	11.28%	\$1,255.75
Engineering student activities	\$	1.90	19.00%	\$15,109.59	en ph	98	2.12%	\$235.75
Conference and competition	\$	1.50	15.00%	\$11,928.62	materials	134	2.90%	\$322.36
Engineering handbook	\$	0.75	7.50%	\$5,964.31	mechanical	984	21.26%	\$2,367.17
GEER week	\$	1.00	10.00%	\$7,952.42	mining	125	2.70%	\$300.71
Spring formal	\$	0.30	3.00%	\$2,385.72	pet e	111	2.40%	\$267.03
Health and wellness	\$	0.30	3.00%	\$2,385.72	qualifying	1213	26.21%	\$2,918.06
Engineering carnival	\$	0.20	2.00%	\$1,590.48		4628	100.00%	\$11,133.38
bridge	\$	0.15	1.50%	\$1,192.86				
	\$	10.00	100.00%	\$79,524.16				
Fall 2020/WInter 2021 (Post Reallocation)	795	24.16227	,		2019/2020 Enrollment numbers			\$13,121.49
Intramural sports fund	\$	-	0.00%	\$0.00	chemical	397	8.58%	\$1,125.59
Engineering public good fund	\$	_	0.00%	\$0.00	civil	659	14.24%	\$1,868.42
Discipline clubs	\$	1.65	16.50%	\$13,121.49	comp E	385	8.32%	\$1,091.57
Engineering student group	\$	1.90	19.00%	\$15,109.59	electrical	522	11.28%	\$1,479.99
Engineering student activities	\$	0.50	5.00%	\$3,976.21	en ph	98	2.12%	\$277.85
Conference and competition	\$	1.00	10.00%	\$7,952.42	materials	134	2.90%	\$379.92
Engineering handbook	\$	_	0.00%	\$0.00	mechanical	984	21.26%	\$2,789.88
GEER week	\$	2.25	22.50%	\$17,892.94	mining	125	2.70%	\$354.40
Spring formal	\$	1.50	15.00%	\$11,928.62	pet e	111	2.40%	\$314.71
Health and wellness	\$	1.20	12.00%	\$9,542.90	qualifying	1213	26.21%	\$3,439.15
Engineering carnival	\$	-	0.00%	\$0.00		4628	100.00%	\$13,121.49
bridge	\$	_	0.00%	\$0.00				
	\$	10.00	100.00%	\$ 79,524.16				
Fall 2021/Winter 2022 (New FAMF)		85938.4			2021/2022 Enrollment numbers	updated		\$25,781.52
Discipline Clubs	\$	3.00	30.00%	\$25,781.52	chemical	312	6.53%	\$1,666.08
ESGF	\$	2.00	20.00%	\$17,187.68	civil	778	16.29%	\$4,154.52
EPGF	\$	0.50	5.00%	\$4,296.92	comp E	503	10.53%	\$2,686.02
ESAF	\$	1.25	12.50%	\$10,742.30	electrical	564	11.81%	\$3,011.76

GEER Week	\$ 1.25	12.50%	\$10,742.30	en ph	81	1.70%	\$432.54
Health and Wellness	\$ 0.80	8.00%	\$6,875.07	materials	111	2.32%	\$592.74
Professional Development	\$ 0.50	5.00%	\$4,296.92	mechanical	973	20.37%	\$5,195.82
Conferences and competitions	\$ 0.50	5.00%	\$4,296.92	mining	97	2.03%	\$517.98
Engineering Carnival	\$ 0.20	2.00%	\$1,718.77	pet e	105	2.20%	\$560.70
	\$ 10.00	100.00%	\$85,938.40	qualifying	1304	27.30%	\$6,963.36
					4828	101.07%	\$25,781.52
Fall 2022/Winter 2023	4777	85030.6		2022/2023 Enrollment numbers	updated		\$25,509.18
Discipline Clubs	\$ 3.00	30.00%	\$25,509.18	chemical	357	7.47%	\$1,906.38
ESGF	\$ 2.00	20.00%	\$17,006.12	civil	772	16.16%	\$4,122.48
EPGF	\$ 0.50	5.00%	\$4,251.53	comp E	448	9.38%	\$2,392.32
ESAF	\$ 1.25	12.50%	\$10,628.83	electrical	554	11.60%	\$2,958.36
GEER Week	\$ 1.25	12.50%	\$10,628.83	en ph	84	1.76%	\$448.56
Health and Wellness	\$ 0.80	8.00%	\$6,802.45	materials	102	2.14%	\$544.68
Professional Development	\$ 0.50	5.00%	\$4,251.53	mechanical	928	19.43%	\$4,955.52
Conferences and competitions	\$ 0.50	5.00%	\$4,251.53	mining	81	1.70%	\$432.54
Engineering Carnival	\$ 0.20	2.00%	\$1,700.61	pet e	91	1.90%	\$485.94
	\$ 10.00	100.00%	\$85,030.60	qualifying	1360	28.47%	\$7,262.40
					4777	100.00%	\$25,509.18
Fall 2023/Winter 2024	4777	85030.6		2023/2024 Enrollment numbers	2022/23		\$25,509.18
Discipline Clubs	\$ 3.00	30.00%	\$25,509.18	Chemical	357	7.47%	\$1,906.38
ESGF	\$ 2.00	20.00%	\$17,006.12	Civil	772	16.16%	\$4,122.48
EPGF	\$ 0.50	5.00%	\$4,251.53	Computer	448	9.38%	\$2,392.32
ESAF	\$ 1.25	12.50%	\$10,628.83	Electrical	554	11.60%	\$2,958.36
GEER Week	\$ 1.25	12.50%	\$10,628.83	Eng. Phys.	84	1.76%	\$448.56
Health and Wellness	\$ 0.80	8.00%	\$6,802.45	Materials	102	2.14%	\$544.68
Professional Development	\$ 0.50	5.00%	\$4,251.53	Mechanical	928	19.43%	\$4,955.52
Conferences and competitions	\$ 0.50	5.00%	\$4,251.53	Mining	81	1.70%	\$432.54
Engineering Carnival	\$ 0.20	2.00%	\$1,700.61	Petroleum	91	1.90%	\$485.94
				Qualifying	1360	28.47%	\$7,262.40

Total \$ 10.00 \$85,030) Total	4777 100.00% \$25,509.18
-------------------------	---------	--------------------------

2. The website will contain information relevant to its members and be updated often by the Director of IT and Website Coordinator.

(Amended - February 1, 2017 - Board of Directors)

C.2. Funding Bodies and Sponsorship

C.2.1. Funding Bodies

Preamble:

Funding bodies are a merit-based way of distributing money.

Policy:

- 1. The Department of Finance and the UFC shall operate the following funding bodies:
 - a. the Engineering Student Groups Fund,
 - b. the Engineering Students' Activities Fund,
 - c. the Engineering Public Good Fund, and
 - d. the Intramural Sports Fund
- 2. Funding bodies shall have a separate bank account from that of the Society
- 3. All surplus funds shall be deposited into the funding account and its allocation shall be determined by the UFC.

(Amended - February 2, 2016 - Board of Directors) (Amended - November 25 2019 - Board of Directors) (Amended - August 27, 2020 - Board of Directors)

C.2.2. The Engineering Students' Activities Fund

Preamble:

The purpose of the Engineering Students' Activities Fund (ESAF) is to help engineering students attend seminars, conferences or sessions related to their engineering education.

- 1. The Vice-President (Finance), President, and another Senior Executive shall have signing authority. All transactions require two of the aforementioned as signers.
- 2. ESAF proposals must be made by a full time undergraduate engineering student.
 - a. Each student may only access the fund once per academic year.
 - b. If a submission is rejected, a second proposal (for the same or a different activity), may be put forward.
 - c. Members representing engineering student groups must apply on an individual basis. Engineering student groups applying for ESAF risk being ineligible for ESGF funding as stated in policy C.2.4.1.b.

- 3. The proposal must be submitted before the activity takes place. Activities which take place between the submission date and prior to the decision of the committee are valid for consideration.
- 4. Any proposal deemed incomplete by the UFC shall be automatically rejected
- 5. The following expenses are approved for reimbursement up to \$800 for events within Canada, and up to \$1000 for events outside of Canada:
 - a. 100% of delegate fees
 - i. If accommodation is included in the delegate fee, it may still be covered 100%
 - b. Travel expenses up to 50%
 - c. Accommodation up to 50%
- 6. The UFC shall review the proposals as follows:
 - a. Each committee member shall receive and review a copy of the proposals.
 - b. The proposals will be evaluated according to (but not necessarily in the order of):
 - i. Student impact
 - ii. Economic sensibility
 - iii. Willingness to share the knowledge learned during the activity with students
 - iv. Other criteria at the discretion of the UFC
- 7. Awarded ESAF monies will not be distributed until after the activity has taken place. The following criteria must be met within 28 days of completion of the activity:
 - a. Completion of the ESAF post-conference form included in the application package
 - b. A blog post for the ESAF Blog
 - i. Can include text, images, video links, or other media at the discretion of the Director of Publications.
 - c. Completion of the other ways in which the recipient plans to share their ESAF experience as outlined in their proposal.
 - i. If these actions fall outside the above stated 28 days, reasonable action to complete them (scheduling, greater activity detail) should be provided in lieu.
 - d. Monies will only be reimbursed to the applicant whose name appears on the application form.

(Amended - February 2, 2016 - Board of Directors) (Amended - April 5, 2016 - Board of Directors) (Amended - August 27, 2020 - Board of Directors)

C.2.3. The Engineering Student Groups Fund

Preamble:

Non-discipline club engineering student groups contribute to student life in the Faculty of Engineering and are worthy of financial support through the Faculty Association Membership Fee. Accordingly, the Engineering Student Groups Fund provides financial support to assist these groups.

- 1. Qualifications to receive grant:
 - a. The student group must be registered with the Students' Union and be affiliated with the Faculty of Engineering.

- b. The student group must not receive funds via the Engineering Students' Activities Fund Committee.
- 2. All grants will be judged on the merit of the project, including the following criteria:
 - a. how the funds will contribute to the success of the student group's event or function;
 - b. how the student group, engineering students, and the Engineering Students' Society will benefit from the funding;
 - c. how the money will improve the operations of the student group; and
 - d. financial need.
- 3. Applicant organizations are required to provide:
 - a. a complete annual budget for the current year
 - b. contact information for a representative of the student group ;
 - c. a detailed budget for the specific request, including description and receipts (if applicable), and
 - d. a description of current fundraising activities including details of all funding currently received with respect to the request. All donations including labour and/or parts must be included in revenue.
- 4. Any proposal deemed incomplete by the UFC shall be automatically rejected
- 5. Documentation of revenues and expenses must be submitted within ninety (90) days of holding or attending an event, or at the time of the granting if it is for a past event. Failure to do so will result in a grant being converted into a loan which will be immediately repayable to the Engineering Students' Society.
- 6. A member of the Undergraduate Funding Committee that is a member of a group which has submitted a proposal or who has a conflict of interest concerning a proposal shall, at the meeting where that group's proposal is being considered, inform the Committee of that fact.
- 7. The committee shall evaluate and approve proposals as follows:
 - a. The committee shall determine which proposals are considered acceptable for voting; and if the sum of grants deemed acceptable for voting does not exceed the total available for granting, then the grants shall be awarded.
 - b. In the event that the sum of grants deemed acceptable for voting exceeds the sum available for granting the following procedures will be followed:
 - i. Each committee member shall rank each proposal (1. being the first choice, 2. being the second choice, etc.) until all proposals have been ranked; and
 - ii. After each committee member has ranked their choices, points shall be totaled and funds shall be awarded starting from the least total points and continuing until either the funds available for the current granting session are exhausted or no further proposals require funding.
- 8. Policy surrounding the meetings and composition of the Undergraduate Funding Committee are laid out in section B.1.3

(Adopted - March 24, 2003 - Board of Directors) (Amended - April 11, 2012 - Board of Directors) (Amended - February 2, 2016 - Board of Directors) (Amended - August 27, 2020 - Board of Directors)

C.2.4. Engineering Public Good Fund

Preamble:

Student life in the Faculty of Engineering is driven by the entire undergraduate engineering population, and any student who believes that they can better improve the day to day experience if their degree should have a process by which to realize their vision. The Engineering Public Good Fund (EPGF) is purposed to help improve the quality of life of engineering students.

- 1. The allocation of the Engineering Public Good Fund shall be determined by the Engineering Undergraduate Funding Committee.
- 2. Qualifications to receive the grant
 - a. The proposal must be submitted by a full member of the Engineering Students' Society.
 - b. The proposal may not receive any funding from other sources within the Society
- 3. All grants shall be judged on the merit of the project, including the following criteria:
 - a. How the project will contribute to the improvement of the quality of life of the engineering student body;
 - b. Duration of the project;
 - c. How the project will be maintained throughout the first (1) year of operation and, if applicable, how the project will be transitioned into further years of operation;
 - d. Any consultations with other third parties outside of the Engineering Students' Society.
- 4. Applicant groups are required to provide
 - a. Contact information for a representative of the applicant group;
 - b. A detailed budget for the specific request, including descriptions and items (if applicable);
 - c. A description of other funding activities pertaining to the project. All donations including labour and/or parts must be included.
- 5. A member of the Engineering Undergraduate Funding Committee that is a member of the applicant group which has submitted a proposal or who has a conflict of interest concerning a proposal shall, at the meeting where that group's proposal is being considered, inform the Committee of that fact.
- 6. The committee shall evaluate and approve proposals as follows:
 - a. The committee shall determine which proposals are considered acceptable for voting; and if the sum of the grants deemed acceptable for voting does not exceed the total amount available for granting, then the grants shall be awarded;
 - b. In the event that the sums of grants deemed acceptable for voting exceed the sum available for granting, the following procedures will be followed:
 - i. Each Committee member shall rank each proposal (1. Being the first choice, 2. Being the second choice, etc) until all proposals have been ranked; and
 - ii. After each committee member has ranked their choices, points shall be totalled and funds shall be awarded starting from the greatest total points and continuing until either the funds available for the current granting session are exhausted or no further proposals require funding.
- 7. Once a proposal is accepted, the applicant group must meet the following requirements:

- A monthly meeting with two (2) or more members of the Senior Executive for the duration of the approved proposal, unless otherwise requested upon the discretion of the UFC;
- b. Monthly spending reports until the funded amount is completely utilized;
- c. At the end of the duration of the proposal report must be presented to the Undergraduate Funding Committee detailing the following:
 - i. Total spending
 - ii. Usage or engagement numbers for the project
 - iii. Reception of the student body to the project
 - iv. Feedback collected from the student body about the project
- d. For services resulting from the EPGF,
 - i. Any and all services shall include the name of the Society in its title;
 - ii. The details of the stewardship of the service must be included;
 - iii. A timeline of the service, no greater than one (1) year must be defined as the scope of the funding (maintenance cost would result in a re-application).
- e. For Events resulting from the EPGF,
 - i. Any and all events shall include the name of the Society in its title;
 - ii. Events shall not be eligible for a second EPGF application in the year following its Funding Year without the consultation of the Board of Directors.
- 8. Failure to meet the requirements of funding shall result in the grant being converted into a loan which will be immediately repayable to the Society and future proposals from the applicant group shall be denied for the next academic year.
- 9. A report for each approved project shall be presented to the Board of Directors once per academic term by the chair of the UFC.

(Adopted - November 25, 2019 - Board of Directors) (Amended - August 27, 2020 - Board of Directors)

C.2.5. Intramural Funding

Preamble:

Undergraduate engineering students wishing to participate in intramural sports can apply to this fund to help cover the cost.

- 1. This fund will reimburse up to 50% of the cost of an intramural sport per student. It is awarded on an individual basis and each student qualifies for a maximum of \$20 per semester. Funds are not guaranteed and are dependent on the ESS budget.
- 2. Application procedure
 - a. Create an account on imleagues.com. Payment and registration must be completed before applying as this fund reimburses only.
 - b. Download the Intramural Funding Request Application form and complete it.
 - c. Return the completed form to the Vice-President Finance of the ESS at <u>vp.finance@ess.ualberta.ca</u>.
- 3. Applications will be evaluated by the Undergraduate Funding Committee. Policy surrounding the meetings and composition of the Undergraduate Funding Committee are laid out in section B.1.3



C.2 - Funding Bodies & Sponsorship

C.2.1 - Funding Bodies

Preamble:

Funding bodies are a merit-based way of distributing various funds through a philosophy of fairness and equal opportunity.

Policy:

- 1. The Department of Finance and the UFC shall operate the following funding bodies:
 - a. Engineering Student Groups Fund (ESGF).
 - b. Engineering Students' Activities Fund (ESAF). Engineering Public Good Fund (EPGF).
- 2. Funding bodies shall have a separate bank account from that of the Society.
- 3. Any surplus funds from any of the funding bodies from the previous fiscal year shall be deposited into a collective funding account that may be allocated to any of the funding bodies of the current fiscal year.

C.2.2 - Engineering Students' Activities Fund

Preamble:

The purpose of the Engineering Students' Activities Fund (ESAF) is to help engineering students attend seminars, conferences, and sessions related to their engineering education.

Policy:

- 1. ESAF proposals must be made by a full- or part-time undergraduate engineering student.
 - a. Each student may only access the fund once per academic year.
 - b. If a submission is rejected, a second proposal (for the same or a different activity) may be put forward.
 - c. Members representing an engineering student group may not apply on an individual basis; the aforementioned student group must apply for the Engineering Student Groups Fund.
- 2. The proposal must be submitted before the activity takes place. Activities which take place between the submission date and before the decision of the committee are valid for consideration.
- 3. Any proposal deemed incomplete by the UFC shall be automatically rejected.
- 4. The following expenses are approved for reimbursement up to \$800 for events/activities within Canada, and up to \$1000 for events/activities outside of Canada:







- a. One hundred percent (100%) of delegate fees.
 - i. Should an accommodation be included in delegation fees, an itemized receipt or financial statement must be provided to allow for accommodation to be covered up to the standard fifty percent (50%).,
- b. Travel expenses up to fifty percent (50%) including taxis, buses, vehicle rentals (if eligible), and flights.
- c. Accommodation up to fifty percent (50%).
- 5. The UFC shall review the proposals as follows:
 - a. Each committee member shall receive and review a copy of the proposals, including any presentations or written proposals.
 - b. The proposals will be evaluated according to Table 1 and any other criteria at the discretion of the UFC.
- 6. Awarded ESAF funding will not be distributed until after the activity has taken place. The following criteria must be met within twenty-eight (28) days of completion of the activity:
 - a. Completion of the ESAF post-activity form included in the application package. The ESAF post-activity form shall include but is not limited to:
 - *i.* The outcome of the event.
 - *ii.* How do you (the applicant) see your student experience changing following attendance at the activity/event?
 - iii. Interesting things you (the applicant) learned throughout the experience.
 - b. Completion of the ways the recipient planned to share their ESAF experience as outlined in the proposal, including the ESAF Blog if applicable.
 - If these actions fall outside the above-stated twenty-eight (28) days, reasonable action to complete them (scheduling, greater activity detail) should be provided in lieu.
 - c. Funding will only be reimbursed to the applicant whose name appears on the application form.





UNIVERSITY OF ALBERTA ENGINEERING STUDENTS' SOCIETY Est. 1920

Policy Manual C

Page 6

Criteria:	Weighting:	Score: (1 - 5)	Total:
The funding will have a positive impact on the individual student applying for funds.	4.5		
The application is economically sensible and shows consideration for economic alternatives to reasonably minimize costs.	4		
The applicant seems willing to share knowledge learned during the activity with the Society and fellow students. The applicant has a comprehensive, reasonable, and achievable plan to share such knowledge.	5		
The funding will support an activity in alignment with non-technical learning such as EDID, leadership, etc.	1.5		
The funding requested will be adequate to reasonably cover the activity expenses within the constraints of the ESAF.	2		
The activity positively portrays the Engineering Students' Society, the University of Alberta, the Faculty of Engineering, and the engineering program at the University of Alberta more broadly.	0.5		
The presentation of the activity to the UFC is high-quality and presents all the required information.	0.5		
The funding amount leaves room for other applications to be considered and funded.	2		
		Total: (/100)	

Table 1 - ESAF Decision Matrix







C.2.3 - Engineering Student Groups Fund

Preamble:

Non-discipline club engineering student groups contribute to student life in the Faculty of Engineering and are worthy of financial support through the Faculty Association Membership Fee. Accordingly, the Engineering Student Groups Fund provides financial support to assist these groups.

Policy:

- 1. Qualifications to receive funding:
 - a. The student group must be registered with the Students' Union and be affiliated with the Faculty of Engineering. If the student group is registered as a project team with the Faculty of Engineering, they do not have to be registered with the Students' Union.
 - b. The student group may not have individual members of the group apply to and receive funding from the Engineering Students' Activities Fund where during such activity, they will be representing the student group.
- 2. All grants will be judged on the merit of the project and evaluated according to Table 2 and other criteria at the discretion of the UFC.
- 3. Applicant organizations are required to provide:
 - a. annual budget for the current year.
 - b. Contact information for a representative of the student group, ideally a Vice President of Finance or equivalent.
 - c. Detailed budget for the specific request, including description and receipts (if applicable).
 - d. Description of current fundraising activities including details of all funding currently received concerning the request. All donations including labour and/or parts must be included in revenue.
- 4. Any proposal deemed incomplete by the UFC shall be automatically rejected.
- 5. Documentation of revenues and expenses must be submitted within ninety (90) days of holding or attending an event if applicable, or at the time of the granting if it is for a past event.
 - a. Failure to do so will result in a grant being converted into an interest-free loan which will be immediately repayable to the Engineering Students' Society. The terms of the loan shall be set by the Vice President of Finance.





UNIVERSITY OF ALBERTA ENGINEERING STUDENTS' SOCIETY Est. 1920

Policy Manual C

Page 8

Criteria:	Weighting:	Score: (1 - 5)	Total:
The application is economically sensible and alternatives have been considered.	5		
The initiative fosters and promotes sustainability in its work.	0.5		
Engineering students will benefit from the funding.	2		
The initiative makes efforts to include students from a diversity of backgrounds (such as sexual orientation, ethnicity, etc.) and promotes inclusivity in alignment with the ESS EDID direction.	3		•
The requested funds will improve the operations of the student group or the student group will benefit from the funding.	1		
The student group demonstrates a strong financial need for the requested funding and has exhausted or explored alternative funding routes, including sponsorships or revenue generation.	4		
The initiative positively portrays the Engineering Students' Society, the University of Alberta, the Faculty of Engineering, and the engineering program at the University of Alberta more broadly.	0.5		
The presentation of the activity to the UFC is high-quality and presents all the required information.	0.5		
The funding amount leaves room for other applications to be considered and funded.	3.5		
		Total: (/100)	



2-300 Donadeo Innovation Centre for Engineering • University of Alberta • Edmonton, AB T6G 1H9

🕀 🛅 🎯 🗗



C.2.4 - Engineering Public Good Fund

Preamble:

Student life in the Faculty of Engineering is driven by the entire undergraduate engineering population, and any student who believes that they can better improve the day to day experience- if their degree should have a process by which to realize their vision. The Engineering Public Good Fund (EPGF) is purposed to help improve the quality of life of engineering students.

- 1. The allocation of the Engineering Public Good Fund shall be determined by the Engineering Undergraduate Funding Committee.
- 2. Qualifications to receive the grant:
 - a. The proposal must be submitted by a full member of the Engineering Students' Society or a student group prominent within the engineering student body, including Discipline Clubs.=
 - i. A student group's prominence within the engineering student body shall be determined by the UFC but are assumed to include, at the minimum, the Discipline Clubs and engineering student project teams.
 - b. The proposal/initiative may shall not receive any direct funding from other funding bodiessources within the Society.
 - c. A student group may not receive funds for the purpose of using them on operations or other expenses not directly related to the proposal that were illustrated to the UFC.
- 3. All grants will be judged on the merit of the project and evaluated according to Table 3 and other criteria at the discretion of the UFC. All grants shall be judged on the merit of the project, including the following criteria:¶
 - a. How the project will contribute to the improvement of the quality of life of the engineering student body.;¶
 - b. Duration of the project.;¶
 - c. How the project will be maintained throughout the first (1) year of operation and, if applicable, how the project will be transitioned into further years of operation.;¶
- 4. Any consultations with other third parties outside of the Engineering Students' Society.
- 5. Applicants -groups are required to provide:
 - a. Contact information for a representative of the applicant group.,
 - b. A detailed budget for the specific request, including descriptions and items (if applicable).,
 - c. A description of other funding activities pertaining to the project. All donations including labour and/or parts must be included.

²⁻³⁰⁰ Donadeo Innovation Centre for Engineering • University of Alberta • Edmonton, AB T6G 1H9







UNIVERSITY OF ALBERTA ENGINEERING STUDENTS' SOCIETY Est. 1920

- d. A member of the Engineering Undergraduate Funding Committee whothat is a member of the applicant student group or is the individual applicant which has submitted a proposal or who has a conflict of interest concerning a proposal shall, at the meeting where that group's proposal is being considered, inform the Committee of that fact.¶
- 6. The committee shall evaluate and approve proposals as follows:
 - a. The committee shall determine which proposals are considered acceptable for voting; and if the sum of the grants deemed acceptable for voting does not exceed the total amount available for granting, then the grants shall be awarded.;
 - b. In the event that the sums of grants deemed acceptable for voting exceed the sum available for granting, the following procedures will be followed:
 - i. Each Committee member shall rank each proposal (1. Being the first choice, 2. Being the second choice, etc) until all proposals have been ranked; and ¶
- 7. After each committee member has ranked their choices, points shall be totalled and funds shall be awarded starting from the greatest total points and continuing until either the funds available for the current granting session are exhausted or no further proposals require funding.
- 8. Once a proposal is accepted, the applicant or applicant group must meet the following requirements:
 - a. Monthly meetings with the Vice President of Finance for the duration of the approved proposal, unless otherwise requested upon the discretion of the UFC.A-monthly meeting with two (2) or more members of the Senior Executive for the duration of the approved proposal, unless otherwise requested upon the discretion of the UFC;
 - b. Monthly spending reports until the funded amount is completely utilized.
 - c. At the end of the duration of the proposal report must be presented to the Undergraduate Funding Committee detailing the following.
 - i. Total spending illustrating where all funds went and any excess funds.
 - ii. Usage or engagement numbers for the project, if applicable.
 - iii. Reception of the student body to the project.
 - iv. Feedback collected from the student body about the project.
 - d. For services resulting from the EPGF:,
 - i. Any and all services shall include the name of the Society in its title.
 - ii. The details of the stewardship of the service must be included.
 - iii. A timeline of the service, no greater than one (1) year must be defined as the scope of the funding (maintenance cost would result in a re-application).
 - e. For eEvents resulting from the EPGF:,







Page 11

- i. Any and all events shall include the name of the Society in its title.
- ii. Events shall not be eligible for a second EPGF application in the year following its Funding Year without the consultation of the Board of Directors.
- 9. Failure to meet the requirements of funding shall result in the grant being converted into an interest-free loan which will be immediately repayable to the Society and future proposals from the applicant or applicant group group shall be denied indefinitely.for the next academic year.
 - a. The terms of the loan shall be set by the Vice President of Finance.
- 10. A report for each approved project shall be presented to the Board of Directors once per academic term by the chair of the UFC.





UNIVERSITY OF ALBERTA ENGINEERING STUDENTS' SOCIETY Est. 1920

Policy Manual C

Page 12

Criteria:	Weighting:	Score: (1 - 5)	Total:
The application is economically sensible and alternatives have been considered.			
The requested funds are necessary to the success of the initiative or greatly improve the initiative compared to without.			
The initiative makes efforts to include students from a diversity of backgrounds (such as sexual orientation, ethnicity, etc.) and promotes inclusivity in alignment with the ESS EDID direction.	1.5		
The project will benefit engineering students for the long-term (two to four years minimum) assuming continued funding.			
Applicants have a strong plan to maintain the project throughout the first year of operation.			
Applicants have a strong plan to transition the project into future years of operation.			
The initiative demonstrates a strong financial need for the requested funding.			
The initiative positively portrays the Engineering Students' Society, the University of Alberta, the Faculty of Engineering, and the engineering program at the University of Alberta more broadly.			
The presentation of the activity to the UFC is high-quality and presents all the required information.information.	0.5		
The funding amount leaves room for other applications to be considered and funded.	3.5		
		Total: (/100)	
Table 3 - EPGF [Decision Matrix-		1





Policy Manual C

Page 13





C.2.5 - Decision Processes

Preamble:

Decision matrices for the ESAF, ESGF, and EPGF enable year-by-year consistencies in allocating the various funding bodies to students, groups, and more.

Policy:

- 1. All applicants for the Engineering Students' Activity Fund, Engineering Student Groups Fund, or Engineering Public Good Fund shall be initially assessed through decision matrices for the relevant funding body.
- 2. All voting members of the UFC shall submit their filled-out decision matrices for the Chair of the UFC to average each result and determine the applicant's total points.
- 3. Each decision matrix will have a criteria, its associated weighting, the UFC voting member's score, and its total.
 - a. Criteria and associated weighting are pre-determined and standard for each funding body.
 - b. The score is inputted by the UFC voting member following the applicant's presentation and UFC deliberation on such. Scores range from zero (0) which represents "strongly disagree" to five (5) which represents "strongly agree". Three (3) represents "neutral", for reference.
 - c. The total score for each criterion is the weighting multiplied by the score.
 - d. The application's total score is the sum of all the total scores for each criterion.
- 4. The total score for an applicant shall be compared to Table 4 to determine the percentage of maximum funding awarded ("Initial Funding Awarded") to be awarded to the applicant.
 - a. Maximum Funding Awarded is the theoretical maximum the Society may provide or the maximum the applicant requested, whichever is lesser. For the EPGF, the Maximum Funding Awarded is the amount requested by the Applicant, as approved by the Vice President of Finance.
- 5. Following determining the Initial Funding Awarded, the UFC may vote to either release the initial funding awarded or veto the decision to make manual adjustments or allow for further discussion.
 - a. Should the Initial Funding Awarded be vetoed for release, the Chair of the UFC shall inform the applicant of the situation and its reasoning.
 - b. The UFC shall deliberate and determine the awarded funding (if any) in the event of the initial funding awarded being vetoed within a reasonable timeframe. Any decision by the UFC shall abide by the standard guidelines for the specific funding body.





- 6. Should a voting member of the Undergraduate Funding Committee have a conflict of interest concerning a proposal at the meeting where that proposal is being considered, the member shall inform the Committee of that fact.
 - a. Should the Chair of the Undergraduate Funding Committee deem the conflict of interest substantial or otherwise damaging to the decision-making processes of the committee, the Chair may void the conflicted voting member's vote and ability to deliberate.

Score	Percentage of Maximum Funding Awarded
0 - 29	0
30 - 49	20
50 - 59	35
60 - 69	60
70 - 79	75
80 - 100	100

Table 4 - UFC Funding Scoring Brackets



	Revenue	Costs	Net
	Office of the President		
Portfolio Sub-Total:	\$ 5,300.00	\$ 9,400.00	-\$ 4,100.00
	Office of Finance		
Portfolio Sub-Total:	\$ 67,060.92	\$ 65,888.42	\$ 1,172.50
	Office Of External Relations		
Portfolio Sub-Total:	\$ 70,596.92	\$ 57,346.70	\$ 13,250.22
	Office of Internal		
Portfolio Sub-Total:	\$82,200.00	\$ 63,385.00	\$ 18,815.00
	Office of Social Events		
Portfolio Sub-Total:	\$ 77,191.76	\$ 92,954.20	-\$ 15,762.44
	Office of Academic Services		
Portfolio Sub-Total:	\$ 11,171.99	\$ 8,753.00	\$ 2,418.99
	Office of Communications		
Portfolio Sub-Total:	\$ -	\$ 12,218.60	-\$ 12,218.60
	Office of Community		
Portfolio Sub-Total:	\$ 5,250.00	\$ 8,250.00	-\$ 3,000.00
	TOTALS		
Total:	\$ 318,771.59	\$ 318,195.92	\$ 575.67

Summary Sheet

Fall 2	2023		Discipline Club Allocations							
Initiative	Allo	ocation	Allocation (%)	Allocation (\$)	Club	Students	Students (%)	Proportional Allocation	Equal Allocation	Total Allocation
Discipline Club Proportional	\$	1.50	15.00%	\$12,890.76	Chemical	312	8.58%	\$1,105.80	\$1,289.08	\$2,394.8
Discipline Club Equal	\$	1.50	15.00%	\$12,890.76	Civil	778	14.24%	\$1,835.57	\$1,289.08	\$3,124.6
Engineering Student Group Fund	\$	2.00	20.00%	\$17,187.68	Computer	503	8.32%	\$1,072.37	\$1,289.08	\$2,361.4
Engineering Student Activities Fund	\$	1.25	12.50%	\$10,742.30	Electrical	564	11.28%	\$1,453.97	\$1,289.08	\$2,743.0
Engineering Public Good Fund	\$	0.50	5.00%	\$4,296.92	Engineering Physics	81	2.12%	\$272.97	\$1,289.08	\$1,562.0
Conferences & Competitions	\$	0.50	5.00%	\$4,296.92	Materials	111	2.90%	\$373.24	\$1,289.08	\$1,662.3
Health & Wellness	\$	0.80	8.00%	\$6,875.07	Mechanical	973	21.26%	\$2,740.82	\$1,289.08	\$4,029.8
Engineering Carnival	\$	0.20	2.00%	\$1,718.77	Mining	97	2.70%	\$348.17	\$1,289.08	\$1,637.2
GEER Week	\$	1.25	12.50%	\$10,742.30	Petroleum	105	2.40%	\$309.18	\$1,289.08	\$1,598.2
Professional Development	\$	0.50	5.00%	\$4,296.92	First Year	1304	26.21%	\$3,378.67	\$1,289.08	\$4,667.7
Totals	\$	10.00	100.00%	\$85,938.40	Totals	4296.92	100.00%	\$12,890.76	\$12,890.76	\$25,781.5

FAMF

		REVENUE				PROJECTED COST				
REFERENCE DEPARTMENT	INITIATIVE/PROJECT/ENTITY	ITEM	AMOUNT	NOTES	ITEM	AMOUN	T NOTES	NET TOTAL	L	
					Office of the President					
1.0.0	President ESS Sr. Exec & Councilor Elections				Campaign expenses- President		\$50.00 Per updated section B.3.3.30 of the ESS Policy Manual January 18, 2022 proposed by the PRC.			
1.0.1					Campaign expenses- VP Internal		\$50.00 Per updated section B.3.3.30 of the ESS Policy Manual January 18, 2022 proposed by the PRC.			
1.0.2					Campaign expenses- VP External		\$50.00 Per updated section B.3.3.30 of the ESS Policy Manual January 18, 2022 proposed by the PRC.			
1.0.3					Campaign expenses- VP Finance		\$50.00 Per updated section B.3.3.30 of the ESS Policy Manual January 18, 2022 proposed by the PRC.			
1.0.4					Campaign expenses- VP Academic		\$50.00 Per updated section B.3.3.30 of the ESS Policy Manual January 18, 2022 proposed by the PRC.			
1.0.5					Campaign expenses- VP Social		\$50.00 Per updated section B.3.3.30 of the ESS Policy Manual January 18, 2022 proposed by the PRC.			
1.0.6					Campaign expenses- VP Communi	cations	\$50.00 Per updated section B.3.3.30 of the ESS Policy Manual January 18, 2022 proposed by the PRC.			
1.0.7					Campaign expenses- VP Communi	ty	\$50.00 Per updated section B.3.3.30 of the ESS Policy Manual January 18, 2022 proposed by the PRC.			
1.0.8					Campaign expenses- Indigenous C	ouncilor	\$30.00 Per updated section B.3.3.30 of the ESS Policy Manual January 18, 2022 proposed by the PRC.			
1.0.9					Campaign expenses- International	Councilor	\$30.00 Per updated section B.3.3.30 of the ESS Policy Manual January 18, 2022 proposed by the PRC.			
1.0.10					Campaign expenses- Y2Q2 Counci	or	\$30.00 Per updated section B.3.3.30 of the ESS Policy Manual January 18, 2022 proposed by the PRC.			
1.0.11					Campaign expenses- General Cour	cilors (2)	\$60.00 Per updated section B.3.3.30 of the ESS Policy Manual January 18, 2022 proposed by the PRC.			
1.0.12					Elections Forums		\$500.00 Catering and logistics			
1.0.13	Expense Contingency						\$300.00			
	Sub-total for department:	:	\$	-			\$1,350.00	-\$	1,35	
1.1.0 Ex	xecutive Assistant				BoD Meetings Catering		\$700.00 6 meetings @ \$175 each			
1.1.1					BoD Dinner		\$750.00 1x Engineering Leadership Dinner in September			
1.1.2					Exec Meetings Catering		\$600.00 6 meetings @ \$100 each			
1.1.3					Fall AGM Catering		\$325.00			
1.1.4					Winter AGM Catering		\$325.00			
1.1.5					Office Supplies		\$100.00			
1.1.6	Expense Contingency						\$300.00 Various			
	Sub-total for department:	:	\$	-			\$3,100.00	-\$	3,10	
1.2.0 Directorship of Resea	arch and Advocacy	TD Grant	\$	2,000.00	Advocacy and Research		\$200.00 For FOIP requests, surveys, grant applications, and general research.			
1.2.1		SU Operational Grant	\$	500.00	Faculty Relations		\$500.00 Faculty relationship purposes.			
1.2.2		SU Event Grant	\$	2,000.00						
	Sub-total for department:	:	\$	4,500.00			\$700.00	\$	3,80	
1.3.0 Orientation an	d Annual Strategy	FoE Orientation Grant	\$	800.00	EngineeringOrientation	\$	1,250.00 All major expences covered by faculty. Still few expences needed to be covered by us.			
1.3.1					ESS Supplementary Fund	\$	3,000.00 Any ESS portofolio could request for funds to balance the budget. Funds shall be majorly support annual strategy.			
	Sub-total for department:		\$	800.00			\$4,250.00	-\$	3,4	
	Portfolio Sub-Total:			5,300.00			\$9,400.00	-\$	4,1	

2.x.x Finance	.x.x Finance Eric and Philip			REVENUE			PROJECTED COST					
LINE REFERENCE	DEPARTMENT	INITIATIVE/PROJECT/ENTITY	ITEM	AMOUNT		NOTES	ITEM	AMOUNT		NOTES	NET TOTAL	
						Office of Finance						
2.0.0	Vice President	t of Finance FAMF Allocations	Chemical Engineering Club	\$	2,394.87		Chemical Engineering Club	\$	2,394.87			
2.0.1			Civil Engineering Club	\$	3,124.64		Civil Engineering Club	\$	3,124.64			
2.0.2			Computer Engineering Club	\$	2,361.45		Computer Engineering Club	\$	2,361.45			
2.0.3			Electrical Engineering Club	\$	2,743.05		Electrical Engineering Club	\$	2,743.05			
2.0.4			Engineering Physics Club	\$	1,562.04		Engineering Physics Club	\$	1,562.04			
2.0.5			Material Engineering Club	\$	1,662.32		Material Engineering Club	\$	1,662.32			
2.0.6			Mechanical Engineering Club	\$	4,029.89		Mechanical Engineering Club	\$	4,029.89			
2.0.7			Mining Engineering Club	\$	1,637.25		Mining Engineering Club	\$	1,637.25			
2.0.8			Petroleum Engineering Club	\$	1,598.25		Petroleum Engineering Club	\$	1,598.25			
2.0.9			First Year Engineering Club	\$	4,667.75	Based on 2021/22 Enrollment Numbers	First Year Engineering Club	\$	4,667.75	Based on 2021/22 Enrollment Numbers		
2.0.10		Expense Contingency						\$	300.00			
		Sub-total for depar	tment:	\$	25,781.52			\$	26,081.52		-\$	300.0
2.1.0	Directorship of Auditing A	And Finance Accounting Service					Financial statements	\$	3,100.00	Yearly financial review and bookkeeping		
2.1.1							Accounting services	\$	1,200.00	Accounting software subscription		
2.1.2		Accounting Software					Software	\$	230.00			
2.1.3		Insurance					Insurance Renewal/Change	\$	2,400.00	5		
		Sub-total for depar	tment:	\$	-			\$	6,930.00		-\$	6,930.0
2.2.0	Directorship	of Funding Engineering Student Group Fund	FAMF Allocation 21/22	\$	17,187.68	Restricted Fund, inclusive of rollover	Grants	\$	17,187.68	Restricted Fund, inclusive of rollover		
2.2.1		Engineering Student Activity Fund	FAMF Allocation 21/22	\$	10,742.30	Restricted Fund, inclusive of rollover, \$5000 rem	Grants	\$	10,742.30	Restricted Fund, inclusive of rollover, \$5000 rem	\$	5,000.0
2.2.2		Engineering Student Public Good Fund	FAMF Allocation 21/22	\$	4,296.92	Restricted Fund, inclusive of rollover	Grants	\$	4,296.92	Restricted Fund, inclusive of rollover		
2.2.3		Funding Committee Meeting Meals And Ma					Food And Material	\$	150.00			
		Sub-total for depar	tment:	\$	32,226.90			\$	32,376.90		-\$	150.0
2.3.0	Directorship of S	ponsorship Sponsorship	Handbook Advertising	\$	7,052.50							
2.3.1			EnggLink Advertising	\$	500.00							
2.3.2			Event Advertising	\$	1,500.00		GEER Card printing	\$	500.00			
		Sub-total for depar	tment:	\$	9,052.50			\$	500.00		\$	8,552.5
		Portfolio Sub	-Total:	Ś	67,060.92			Ś	65,888.42		Ś	1,172.5

x.x External	Everett and Vienna				REVENUE			PROJECTED			
IE REFERENCE	DEPARTMENT	INITIATIVE/PROJECT/ENTITY	ITEM	AMOUNT	NOTES	ITEM	AMOUNT		NOTES	NET TOTAL	
.0	Vice President of External Relations	FAMFAllocation	FAMF Allocation 21/22	\$ 4 296 92	Office Of External Relations Estimates based on 2021/2022 enrollment numbers						
0.1			Faculty Sponsorship (TBD)	\$ 10,000.00	-						
0.2		WESST				WESST Membership	\$	1,200.00			
0.3		CFES				CFES Membership	\$	3,600.00			
0.4		PM – Vancouver				PM Delegate Fee	\$	345.00			
0.5						PM Travel	\$	380.00			
0.6						PM Contingency	\$	50.00			
0.7		CDE - Winnipeg				CDE Delegate Fee	\$	630.00	Covered \$9/0 (\$1/90/2) = 5545		
0.8 0.9						CDE Travel CDE Contingency	¢	100.00	Covered \$840 (\$1680/2) in ESAF		
0.10		CELC - Calgary				CELC Delegate Fee	ŝ	1,418.00			
0.11						CELC Travel	\$	130.00			
0.12						CELC Contingency	\$	50.00			
0.13		CSE – Vancouver				CSE Delegate Fee	\$	473.00			
0.14						CSE Travel			Covered \$189 (\$378/2) in ESAF		
0.15						CSE Contingency	\$	100.00			
0.16		Expense Contingency		<u></u>			\$	300.00			
1.0		Sub-total for departmen		\$14,296.92		Death Catalon	\$	8,776.00		\$	5,520.9
1.0	Directorship of Career Fair	Career Fair	Booth Sales	\$ 55,000.00		Booth Set-up Catering	\$ ¢	9,000.00			
1.1 1.2						Advertising	s s	11,100.00 1,000.00			
1.2						Client Hospitality	ş S	500.00			
1.4						Booth Supplies	\$	200.00			
1.5						Misc. Decorations	\$	300.00			
1.6						Other Supplies (name tags, stickers, e	e \$	200.00			
1.7		Expense Contingency					\$	250.00			
		Sub-total for departmen		\$ 55,000.00			\$	22,550.00		\$	32,450.00
2.0	Directorship of Competition	UAEC	Sponsorship (TBD)	\$ 500.00		Materials for Design Competition	\$	500.00			
2.1						Catering	Ş	600.00			
2.2 2.3						APEGA Rep Hospitality Client Hospitality	\$ ¢	120.00 500.00			
2.5 2.4						Marketing/Printing	s ¢	250.00			
2.5						Prizes	ŝ	500.00			
2.6						UAEC Contingency	\$	100.00			
2.7		WEC				WEC Delegate Fees	\$	8,400.00			
2.8						WEC Travel Fees	\$	11,750.70	Covered \$4713.3 from ESAF (\$23,520 * 0.7 - \$4713.3)		
2.9						WECContingency	\$	100.00			
2.10		CEC				CEC Delegate Fees	\$	360.00			
2.11						CEC Travel Fees	\$	840.00			
2.12		Sub-total for departmen	**	\$ 500.00		CEC Contingency	\$ \$	100.00 24,120.70		-\$	23,620.7
3.0	Directorship of Y2Q2	Social Event #1		\$ 500.00		Food/Beverages	\$	24,120.70		- 2	25,020.7
3.1	Directorship of 12Q2	Social Event #1				Advertising	s ¢	10.00			
3.2		Social Event #2				Food/Beverages	\$	230.00			
3.3						Advertising	\$	10.00			
3.4		GEER Week Team	Refundable Deposit	\$ 200.00		Refundable Deposit	\$	200.00			
3.5						Team Flag	\$	20.00			
3.6						Props/Decorations	\$	50.00			
3.7						Costume Supplies	\$	100.00			
3.8		C				Team Supplies	Ş	300.00			
3.9		Contingency Sub-total for departmer	nt•	\$ 200.00			\$ \$	150.00		-\$	1,100.0
4.0	Directorship of Project Group Services	Workshop #1	Faculty Funding (TBD)	\$ 200.00		Food/Beverages	\$	1,300.00		~	1,100.0
4.0 4.1				÷ 200.00		Contingency	\$	50.00			
4.2		Workshop #2	Faculty Funding (TBD)	\$ 200.00		Food/Beverages	\$	150.00			
4.3		·				Contingency	\$	50.00			
4.4		Project Lead Meeting	Faculty Funding (TBD)	\$ 200.00		Food/Beverages	\$	150.00			
4.5						Contingency	\$	50.00			
		Sub-total for department	it:	\$ 600.00			\$	600.00		\$	-
				6 70 504 55			ć	53 3 4 4 3 5		ć	10.056.5
		Portfolio Sub-Tot	ai:	\$ 70,596.92			\$	57,346.70		\$	13,250.22

4.x.x Internal	Holly and Zack			REV	ENUE				PROJE	CTED COST		
INE REFERENCE	E DEPARTMENT	INITIATIVE/PROJECT/ENTITY	ITEM	AMOUNT		NOTES	ITEM	AMOUNT		NOTES	NET TOTA	۰L
					C	ffice of Internal						
ı.0.0	Vice President of Internal Relations	Slack Pro	-			-		\$	100.00	used for a month, deemed unworthy		
r.0.1		Portfolio Expense Contingency						\$	500.00			
		Sub-total for department:		\$	-			\$	600.00		-\$	600.00
.1.0	Directorship of Recruitment	Recruitment					Advertising/Marketing	\$	150.00			
		Sub-total for department:		\$	-			\$	150.00		-\$	150.00
.2.0	Directorship of Human Resources	Volunteer Appreciation					Volunteer Appreciation Parties	\$	4,000.00			
.2.1							GEER Store Merchandise	\$	250.00			
		Sub-total for department:		\$	-			\$	4,250.00		-\$	4,250.00
.3.0	Directorship of Operations	Storage Space					Supplies	\$	100.00			
.3.1		Merchandise for Events					General Merchandise	\$	300.00			
.3.2		Locker Sales		\$	700.00							
.3.3							Locks	\$	330.00			
.3.4		GEER Store Space					Upkeep & Upgrades	\$	1,250.00			
.3.6							Events	\$	800.00			
.3.8		Point Of Sale Software					Subscription			Square is Free!		
4.3.9		Expense Contingency						\$	75.00			
		Sub-total for department:		\$	700.00			\$	2,855.00		-\$	2,155.00
.4.0	Directorship of Merchandise	Costs Of Goods Sold	Hoodies	\$	30,000.00		Hoodies	\$	20,000.00			
.4.1			Stationary	\$	5,500.00		Stationary	\$	5,000.00			
.4.2			Engineering Pads	\$	12,000.00							
.4.3			Calculators	\$	12,000.00		Calculators	\$	9,900.00			
.4.4			Other Merch/Clothing	\$	6,000.00		Other Merch/Clothing	\$	5,000.00			
		Sub-total for department:		\$	65,500.00			\$	39,900.00		\$	25,600.00
4.5.0	Directorship of First Year	First Year Retreat	Ticket Sales	\$	16,000.00							
.5.1							Camp Warwa Accomodation	\$	9,945.00			
.5.2							Activity Supplies	\$	500.00			
.5.3												
.5.4							Transportation	\$	5,035.00			
.5.5		First Year Elections					First Year Transition Dinner	\$	150.00			
		Sub-total for department:		\$	16,000.00			\$	15,630.00		\$	370.00
		Portfolio Sub-Total:		\$	82,200.00			\$	63,385.00		\$	18,815.00

4.x.x Internal

i.x.x Social Events	Cameron and Roanne			REVENUE		PROJECTED COST	
E REFERENCE	DEPARTMENT	INITIATIVE/PROJECT/ENTITY	ITEM	AMOUNT NOTES	ITEM	AMOUNT NOTES	NET TOTAL
				Office of Social Events			
0	Vice President of Social Ever					\$4,000.00	
		Sub-total for department	t:	\$ -		\$4,000.00	-\$ 4,000.0
0	Director of GEER Week	FAMF Allocation	FAMF Allocation 21/22	\$10,742.30 Estimates based on 2021/2022 enrollment numbers			
.1		Engineering Banquet	Ticket Sales	\$9,000.00			
1.2			Liquor Sales	\$ 5,000.00			
1.3					Venue Rental & Food	\$ 17,597.50 STAR Edmonton	
.4					Liquor	\$ 3,000.00	
.5					Insurance	\$ 156.00	
.6					Casino Rental	\$3,000.00	
.7					Decoration	\$ 1,500.00	
.8					DJ	\$ 1,500.00 \$ 26,753.50	
.8 .9		Pattle of the Pands	Ticket Sales	Ś 5 500 00	6)	\$ 1,500.00 \$ 20,755.50	
		Battle of the Bands	Ticket Sales	\$ 5,500.00		t (20.00	
.10					Insurance	\$ 630.00	
.11					Instrument Rentals	\$ 1,000.00	
.12					Sound Engineer	\$ 550.00	
.13					Busing	\$ 500.00	
.14		Panda's Game			Food	\$ 100.00	
.15		Opening Ceremony			Food	\$ 150.00	
.16		-			Drink Tickets	\$ 150.00	
.17		Dodgeball			Venue Rental	\$ 250.00	
.18		Tug of War			Insurance	\$ 150.00	
.19					Venue Rental	\$ 250.00	
.20						\$ 100.00	
		Conveniently			Safety Gear		
.21		Scavenger Hunt				\$-	
.22		Pancake Breakfast			Food/Supplies	\$ 500.00	
1.23		Obstacle Course			Insurance	\$ 150.00	
.24					Venue Rental	\$ 250.00	
.25		Movie Night			Food	\$ 300.00	
1.26		Toboggan Races			Food/Supplies	\$ 100.00	
1.27					Insurance	\$ 235.20	
1.28		AYSTAFY	Ticket Sales	\$ 1,000.00			
1.29					Venue Rental	\$ 250.00	
.30					Bar Tab	\$2,000.00	
1.31		Design Competition			Supplies	\$ 100.00	
						\$ 100.00	
1.32		Spelling Bee			Venue Rental		
1.33					Drink tickets	\$ 200.00	
.34		Large Posters			Fireproofing	\$ 10.00	
.35		General Expenses			Advertising/Printing	See Comms	
.36					Rulebook	\$ 100.00	
.37					Merchandise	\$ 500.00	
.38					Meeting Materials	\$ 200.00	
.39					Registration	\$ 100.00	
.40					Video	\$ 250.00	
		Sub-total for department	t:	\$ 31,242.30		\$ 35,928.70	-\$ 4,686.40
2.0	Directorship of Sporting Eve		Ticket Sales	\$ 42,000.00 70 Attendees at \$600 each			
.0					Package Cost	\$41,145.50 70 Attendees at \$550 + Admin and GST	
2.3					Insurance	\$ 600.00	
2.4					Contingency	\$3,000.00	
2.5					Busses	\$4,200.00 each, 2 busses for 70 people (35/bus to avoid fees)	
2.6		eSports			Venue Rental	\$ 500.00 OKG rental estimate	
2.7					Food	\$ 100.00	
		Sub-total for department		\$ 42,000.00		\$ 49,545.50	-\$ 7,545.5
.0	Director of Social Events	Engineering Carnival	FAMF Allocation 20/21	\$ 1,699.46 Estimates based on 2019/2020 enrollment numbers			
.1		-			Bubble Soccer Balls	\$ 330.00 4 balls	
.2					Bouncy Castle	\$ 275.00	
3.3					Small Games	\$ 260.00 Potato Sacks/Bean Bag toss/Large Chess, etc	
					Tables	\$ 615.00	
.5					Garbage Bins	\$ 70.00	
3.6					Beverage Recycling	\$ 15.00	
3.7					Stickers	\$ 220.00 Stickers - Place order at same time as halloween	
3.8		Halloween			Candy	\$ 50.00	
3.9			1		Stickers	\$ 30.00 100 Stickers	

5.x.x Social Events Cameron and Roanne			REVE	NUE		PRC	JECTED COST	
INE REFERENCE DEPARTMENT	INITIATIVE/PROJECT/ENTITY	ITEM	AMOUNT	NOTES	ITEM	AMOUNT	NOTES	NET TOTAL
5.3.10	Christmas Dinner	Ticket Sales	\$ 1,000.00	40 attendees at \$25 a person				
5.3.11					Catering	\$ 1,250.00	1	
5.3.12					Decoration	\$ 100.00	1	
5.3.13					Utensils	\$ 20.00	1	
5.3.14	Glow Party	Ticket Sales	\$ 1,250.00					
5.3.15					Venue Rental	\$ -	TBD	
5.3.16					Insurance	\$ 120.00	1	
5.3.17					Drink Tickets	\$ -		
5.3.18					Supplies	\$ 100.00	Glowy things	
5.3.19					Advertising/Printing	\$ 25.00	1	
	Sub-total for departmen	t:	\$ 3,949.46			\$ 3,480.00		\$ 469.46
	Portfolio Sub-Tota	l:	\$ 77,191.76			\$ 92,954.2	0	-\$ 15,762.44
- Ticket sales for AYSTAFY								
Adjusted Liquor Sales for Banquet								
Got rid of prizes for headshave (use GEER Week ones)								

Removed Godiva printing (do it digital)
 Cut pancake breakfast in half

- Added ticket sales for Glow Party"

5.x.x Academic Services	Anushka and Ugochi			REVENU	Ε		PROJE	ECTED COST	
NE REFERENCE	DEPARTMENT	INITIATIVE/PROJECT/ENTITY	ITEM	AMOUNT	NOTES	ITEM	AMOUNT	NOTES	NET TOTA
				Of	fice of Academic Services				
0.0	Vice President of Academic Relations	Expense Contingency				Various	\$ 500.00		
0.1		Academic Support Fee Campaign				Survey Rewards, Advertising, etc.	\$ 200.00)	
.0.2		Mailing Fees				Envelopes, Stamps, Packages, etc.	\$ 100.00)	
.0.3								See Internal for VAP	
		Sub-total for department:	:	\$ -			\$ 800.00)	-\$ 800.0
.1.0	Directorship of Health And Wellness		FAMF Allocation 21/2	2 \$ 6,875.07	Estimates based on 2021	/2			
1.1		Running Challenge				First aid kit 1 x \$32.99 + Electrolytes for crampings 10 x \$10	\$ 133.00	0	
1.2						Snacks for after running sessions 5 x \$50	\$ 250.00	0	
1.3						Incentive for running (Geer Store Merch) 2 x \$100	\$ 200.00	0	
1.4		Board Game				Various board games	\$ 200.00	0	
1.5						Items to protect the games (Clear tape)	\$ 20.00)	
1.6						Hand sanitizer/cleaning supplies/masks	\$ 50.00	0	
1.7		Mental Health Burnout Workshops				Catering for events and workshops (5 pizzas/event x 2 events)			
1.8		•				Gifts for presenters	\$ 100.00		
1.9		Terrarium Night				Supplies (succulents, soil, rocks, etc. \$25.00 x 50 participants)			
1.10		Drop-in Art Event				Art supplies (paints, brushes, paper, etc.)		 Potential collaboration with Engineering Art Show 	
1.11						Catering for event (snacks and drinks) or incentives	\$ 100.00		
1.12		Advocacy Incentives				Incentives for mental health surveys/events	\$ 100.00		
1.13		Stationary				Construction paper/markers	\$ 50.00		
		Sub-total for department:		\$ 6,875.07	1		\$ 1,953.00		\$ 4,922.0
2.0	Directorship of Academics	Mentorship Program Kick-Off Events (Fall/Winter)		\$ 0,075.07		Snacks/Pizza (\$125) x 2	-	In-person/Online: Money goes towards door Incentives/prizes (5 x \$25) x 2	
	Directorship of Academics	Mentorship Program Rick-On Events (Pail/Winter)				Presenters honorarium (1 x \$25) x 2			
2.1							\$ 50.00		
2.2						Program training lead honorarium (1 x \$25) x 2	\$ 50.00		
2.3		Study Buddies Program Kick-Off Events (Fall/Winter)				Snacks/Pizza (\$125) x 2		0 In-person/Online: Money goes towards door Incentives/prizes (5 x \$25) x 2	
2.4						Presenters honorarium (1 x \$25) x 2	\$ 50.00		
2.5		Stress-Less for Success (monthly: #1 – #8)				Snacks/Pizza (\$100 x 8)		0 In-person/Online: Money goes towards door Incentives/prizes (4x \$25) x 8	
.2.6		USRIs (Fall/Winter)				Snacks (\$125) x 2		0 In-person/Online: Money goes towards door Incentives/prizes (5 x \$25) x 2	
.2.7		PASS Services (Fall/Winter)				(\$25) x 2 gift card draw for PASS tutor at end of each semester			
.2.8		Mailing Fees		-		Stamps and envelopes		0 To deliver incentives to participants.	-
		Sub-total for department:		\$ -			\$ 1,800.00	0	-\$ 1,800.0
.3.0	Directorship of Professional Development		FAMF Allocation 21/2	2 \$ 4,296.92	Estimates based on 2021	/			
.3.1		Elko Garage Training				\$100 in incentives and gifts for presenters	\$ 100.00	0	
.3.2									
.3.3		Engineers in Diverse Fields (Fall)				\$100 in incentives and gifts for presenters	\$ 100.00	0	
3.4						\$150 in catering	\$ 150.00	D if in person	
3.5		Excel Workshops (Fall, Online)				Instructor Fees (9 hrs) (around \$900)	\$ 900.00	0	
3.6						Survey Incentives/Prizes (\$100)	\$ 100.00	0	
3.7		Additional Workshop (Winter, Topic TBD)				Instructor Fees (9 hrs) (around \$900)	\$ 900.00)	
3.8						Survey Incentives/Prizes (\$100)	\$ 100.00)	
3.9		Leadership / Networking possible collab with APEGA				\$100 in incentives and gifts for presenters	\$ 100.00	0	
3.10						\$150 in catering	\$ 150.00	D if in person	
		Sub-total for department:	:	\$ 4,296.92			\$ 2,600.00		\$ 1,696.9
4.0	Directorship of Entrepreneurship and Innovation		1	,		Pamphlet Printing (200 x \$1.50)	\$ 300.00		
4.1		1				Snacks/Pizza (8 x \$100) or Incentive prizes (8 x \$100)	\$ 800.00		
4.2						Gifts for presenters	\$ 100.00		
4.3						Door gifts (8 x \$25)	\$ 200.00		
4.5						Shipping fees	\$ 200.00		
4.4		Sub-total for department:		\$ -		Subburg lees	\$ 200.00		-\$ 1,600.0

7.x.x Communications	Taha				REVENUE		PROJEC	TED COST			
LINE REFERENCE	DEPARTMENT	INITIATIVE/PROJECT/ENTITY	ITEM	AMOUNT	NOTES	ITEM	AMOUNT		NOTES	NET TOTAL	
			•		Office of Commu	nication					
7.0.0	Vice President of Communications	Design				Canva	\$	149.99	Annual		
7.0.1		Expense Contingency					\$	500.00			
		Sub-total for department	:	\$	-		\$	649.99		-\$	649.99
7.1.0	Directorship of Photography	Camera Equipment				Miscellaneous	\$	1,500.00	Lenses, microphones, etc.		
7.1.1		Contingency					\$	100.00			
		Sub-total for department	:	\$	-		\$	1,600.00		-\$	1,600.00
7.2.0	Directorship of Outreach	Printing				Poster Printing	\$	300.00	advertisment posters (not including	the	
7.2.1						Banner Printing	\$	600.00	GEER Week, Engg Carnival, etc.		
7.2.2						Lamination	\$	100.00	For any posters that need to stay up y	ear round or ca	n be repeated in t
		Sub-total for department	:	\$	_		\$	1,000.00		-\$	1,000.00
7.3.0	Directorship of IT	Website				Squarespace Subscription	\$	226.80	Annual subscription cost		
7.3.1						Domain	\$	40.00	Registration and protection		
7.3.2						Website Resources	\$	50.00			
		Sub-total for department	:	\$	-		\$	316.80		-\$	316.80
7.4.0	Directorship of Branding	General Organization Branding				Adobe Suite	\$	1,473.81	3 Licenses (annual)		
7.4.1		Social Media Advertising					\$	50.00			
		Sub-total for department	:	\$	_		\$	1,523.81		-\$	1,523.81
7.5.0	Directorship of Publications	Bridge Publications				Printing	\$	90.00			
7.5.1		Handbook				Printing	\$	7,038.00			
		Sub-total for department	:	\$	_		\$	7,128.00		-\$	7,128.00
		Portfolio Sub-Total	:	\$	-		\$	12,218.60		-\$	12,218.60

8.x.x Community	Elly and Micah				REVENUE		PRO	DJECTED COST			
INE REFERENCE	DEPARTMENT	INITIATIVE/PROJECT/ENTITY	ITEM	AMOUNT	NOTES	ITEM	AMOUN	т	NOTES	NET TOTAL	
					Office of Community						
.0.0	Vice President of Community	Community Intiatives				First Year Brochures	\$	500.00			
3.0.1						MecE 5 Lounge	\$	2,000.00	Can dip if funds available		
		Sub-total for department:		\$	-		\$	2,500.00		-\$	2,500.00
3.1.0	Directorship of Engineering Art Show	Engineering Art Show	Faculty Grant	\$	3,000.00						
3.1.1			Last year Art Show grant	\$	1,000.00						
8.1.2			Art show 21/22 funds	\$	600.00	Opening Ceremony (Paint by circles) \$	150.00			
3.1.3			\$5 per student	\$	250.00	Bob Ross Paint Night	\$	100.00			
3.1.4			\$5 per student	\$	150.00	Indigenous Art Night	\$	150.00			
8.1.5			\$5 per student	\$	250.00	Pottery Night	\$	300.00			
8.1.6						Closing ceremonies and Talent Sho	v \$	1,200.00			
8.1.7						Gallery Budget	\$	200.00			
		Sub-total for department:		\$	5,250.00		\$	2,100.00		\$	3,150.00
8.2.0	Directorship of Sustainability										
8.2.1		Sustainability Initiative	1				\$	500.00			
3.2.2		E-Waste program				Bins and Ads	\$	200.00			
8.2.3		Dorm Donation Program				Big Cartoons	\$	200.00			
8.2.4		U U				Ads	\$	25.00			
8.2.5		EOF Speaker Nights				Pizza	\$	250.00			
8.2.6						Ads	\$	25.00			
8.2.7		Contingency				Extra people, unanticipated costs (l	ike \$	100.00			
		Sub-total for department:		\$	-		\$	1,300.00		-\$	1,300.0
8.3.0	Directorship of Philanthropy	Pi Throw				Supplies	Ś	400.00	March	14	
8.3.1						Advertising/Printing	Ś	100.00			
8.3.2		Headshave				Appreciation Stickers	Ś	50.00			
3.3.3						Stage Rental	Ś	100.00			
8.3.4						Food	ŝ	350.00			
8.3.5						Advertising/Printing	ŝ	25.00			
8.3.6		Smash a Car				Supplies	Ś	500.00			
8.3.7						Advertising/Printing	ŝ	25.00			
8.3.8		Contingency				/	ŝ	300.00			
		Sub-total for department:		\$	-		ŝ	1,850.00		-\$	1,850.00
3.4.0	Directorship of EDID	General Organization Branding				EDID initiaives	\$	500.00			.,
	Directorship of Lord	Sub-total for department:		\$	-		\$	500.00		-\$	500.0
			I	÷			÷	500.00			500.00
		Portfolio Sub-Total:		\$	5,250.00		\$	8,250.00		-\$	3,000.00

Winter 2019		24428		
Intramural Sports fund	\$	0.10	1.43%	\$348.97
Bridge	\$	0.15	2.14%	\$523.46
Engineering carnival	\$	0.15	2.14%	\$523.46
Health and Wellness services	\$	0.25	3.57%	\$872.44
Spring Formal	\$	0.30	4.29%	\$1,046.91
Bandanas	\$	0.40	5.71%	\$1,395.89
Geer Week	\$	0.50	7.14%	\$1,744.86
Engineering handbook	\$	0.65	9.29%	\$2,268.31
Discipline Clubs	\$	1.00	14.29%	\$3,489.71
Student group funds	\$	1.00	14.29%	\$3,489.71
Engineering student activities fund	\$	1.00	14.29%	\$3,489.71
Conference and competition	\$	1.50	21.43%	\$5,234.57
	\$	7.00	100.00%	\$24,428.00
Fall 2019/Winter 2020	7775	54.28571		
Intramural sports fund	\$	0.10	1.00%	\$777.54
Engineering public good fund	\$	0.50	5.00%	\$3,887.71
Discipline clubs	\$	1.40	14.00%	\$10,885.60
Engineering student group	\$	1.90	19.00%	\$14,773.31
Engineering student activities	\$	1.90	19.00%	\$14,773.31
Conference and competition	\$	1.50	15.00%	\$11,663.14
Engineering handbook	\$	0.75	7.50%	\$5,831.57
GEER week	\$	1.00	10.00%	\$7,775.43
Spring formal	\$	0.30	3.00%	\$2,332.63
Health and wellness	\$	0.30	3.00%	\$2,332.63
Engineering carnival	\$	0.20	2.00%	\$1,555.09
bridge	\$	0.15	1.50%	\$1,166.31
	\$	10.00	100.00%	\$77,754.27
Fall 2020/WInter 2021	7952	24.16227		
Intramural sports fund	\$	0.10	1.00%	\$795.24
Engineering public good fund	\$	0.50	5.00%	\$3,976.21
Discipline clubs	\$	1.40	14.00%	\$11,133.38
Engineering student group	\$	1.90	19.00%	\$15,109.59
Engineering student activities	\$	1.90	19.00%	\$15,109.59
Conference and competition	\$	1.50	15.00%	\$11,928.62
Engineering handbook	\$	0.75	7.50%	\$5,964.31
GEER week	\$	1.00	10.00%	\$7,952.42
Spring formal	\$	0.30	3.00%	\$2,385.72
Health and wellness	\$	0.30	3.00%	\$2,385.72
Engineering carnival	\$	0.20	2.00%	\$1,590.48
bridge	\$	0.15	1.50%	\$1,192.86
	\$	10.00	100.00%	\$79,524.16

2018/2019	Enrollme	nt number	\$4,285.71		
chemical	436	9.64%	\$412.94		
civil	663	14.65%	\$627.94		
comp E	298	6.59%	\$282.24		
electrical	500	11.05%	\$473.56		
en ph	94	2.08%	\$89.03		
materials	110	2.43%	\$104.18		
mechanica	996	22.01%	\$943.33		
mining	111	2.45%	\$105.13		
pet e	122	2.70%	\$115.55	24428.59	3489.8
qualifying	1195	26.41%	\$1,131.81	3	34638.59
	4525	100.00%	\$4,285.71	3	31148.79
2018/2019	Enrollme	nt number	\$10,885.60		
chemical	436	9.64%	\$1,048.87		
civil	663	14.65%	\$1,594.95		
comp E	298	6.59%	\$716.89		
electrical	500	11.05%	\$1,202.83		
en ph	94	2.08%	\$226.13		
materials	110	2.43%	\$264.62		
mechanica	996	22.01%	\$2,396.03		
mining	111	2.45%	\$267.03		
pet e	122	2.70%	\$293.49		
qualifying	1195	26.41%	\$2,874.76		
	4525	100.00%	\$10,885.60		
	90500				
0	.878720(

2019/2020 Er	rollme	nt number	\$11,133.38
chemical	397	8.58%	\$955.05
civil	659	14.24%	\$1,585.33
comp E	385	8.32%	\$926.18
electrical	522	11.28%	\$1,255.75
en ph	98	2.12%	\$235.75
materials	134	2.90%	\$322.36
mechanica	984	21.26%	\$2,367.17
mining	125	2.70%	\$300.72
pet e	111	2.40%	\$267.03
qualifying	1213	26.21%	\$2,918.06
	4628	100.00%	\$11,133.38

FAMF Allocation By Year

- 38)5 33 8 ′5 75 36 .7 11)3)6 88

Fall 2020/WInter 2021 (Post Reallocation)	795	24.16227				2019/2020 E	Inrollme	nt number	\$13,121.49
Intramural sports fund	\$	-	0.00%	\$0.00		chemical	397	8.58%	\$1,125.59
Engineering public good fund	\$	-	0.00%	\$0.00		civil	659	14.24%	\$1,868.42
Discipline clubs	\$	1.65	16.50%	\$13,121.49		comp E	385	8.32%	\$1,091.57
Engineering student group	\$	1.90	19.00%	\$15,109.59		electrical	522	11.28%	\$1,479.99
Engineering student activities	\$	0.50	5.00%	\$3,976.21		en ph	98	2.12%	\$277.85
Conference and competition	\$	1.00	10.00%	\$7,952.42		materials	134	2.90%	\$379.92
Engineering handbook	\$	-	0.00%	\$0.00		mechanica	984	21.26%	\$2,789.88
GEER week	\$	2.25	22.50%	\$17,892.94		mining	125	2.70%	\$354.40
Spring formal	\$	1.50	15.00%	\$11,928.62		pet e	111	2.40%	\$314.71
Health and wellness	\$	1.20	12.00%	\$9,542.90		qualifying	1213	26.21%	\$3,439.15
Engineering carnival	\$	-	0.00%	\$0.00			4628	100.00%	\$13,121.49
bridge	\$	-	0.00%	\$0.00					
	\$	10.00	100.00%	\$ 79,524.16					
									-
Fall 2021/Winter 2022 (New FAMF)		85938.4			84186.49	2021/2022 E			\$25,781.52
Discipline Clubs	\$	3.00	30.00%	\$25,781.52	0.9796143517	chemical	312	6.53%	\$1,666.08
ESGF	\$	2.00	20.00%	\$17,187.68		civil	778	16.29%	\$4,154.52
EPGF	\$	0.50	5.00%	\$4,296.92		comp E	503	10.53%	\$2,686.02
ESAF	\$	1.25	12.50%	\$10,742.30		electrical	564	11.81%	\$3,011.76
GEER Week	\$	1.25	12.50%	\$10,742.30		en ph	81	1.70%	\$432.54
Health and Wellness	\$	0.80	8.00%	\$6,875.07		materials	111	2.32%	\$592.74
Professional Development	\$	0.50	5.00%	\$4,296.92		mechanica	973	20.37%	\$5,195.82
Conferences and competitions	\$	0.50	5.00%	\$4,296.92		mining	97	2.03%	\$517.98
Engineering Carnival	\$	0.20	2.00%	\$1,718.77		pet e	105	2.20%	\$560.70
	\$	10.00	100.00%	\$85 <i>,</i> 938.40		qualifying	1304	27.30%	\$6,963.36
							4828	101.07%	\$25,781.52
Fall 2022/Winter 2023		4777	85030.6			2021/2022 E	Inrollme	nt number	\$25,509.18
Discipline Clubs	\$	3.00	30.00%	\$25,509.18		chemical	357	7.47%	\$1,906.38
ESGF	\$	2.00	20.00%	\$17,006.12		civil	772	16.16%	\$4,122.48
EPGF	\$	0.50	5.00%	\$4,251.53		comp E	448	9.38%	\$2,392.32
ESAF	\$	1.25	12.50%	\$10,628.83		electrical	554	11.60%	\$2,958.36
GEER Week	\$	1.25	12.50%	\$10,628.83		en ph	84	1.76%	\$448.56
Health and Wellness	\$	0.80	8.00%	\$6,802.45		materials	102	2.14%	\$544.68
Professional Development	\$	0.50	5.00%	\$4,251.53		mechanica	928	19.43%	\$4,955.52
Conferences and competitions	\$	0.50	5.00%	\$4,251.53		mining	81	1.70%	\$432.54
Engineering Carnival	\$	0.20	2.00%	\$1,700.61		pet e	91	1.90%	\$485.94
	\$	10.00	100.00%	\$85,030.60		qualifying	1360	28.47%	\$7,262.40
							4777	100.00%	\$25,509.18

FAMF Allocation By Year

1.49	
5.59	
8.42	
1.57	
9.99	
7.85	
9.92	
9.88	
4.40	
4.71	
9.15	
1.49	
1.52	
6.08	
4.52	
6.02	
1.76	
2.54	
2.74	
5.82	
7.98	
0.70	
3.36	
1.52	
9.18	
6.38	
2.48	
2.32	
8.36	
8.56	
4.68	
5.52	
2.54	
5.94	
2.40	

	Office of the President		
Portfolio Sub-Total:	\$ 3,380.00	\$ 11,020.36	-\$ 7,640.36
	Office of Finance		
Portfolio Sub-Total:	\$ 57,356.64	\$ 65,316.64	-\$ 7,960.00
	Office Of External Relations		·
Portfolio Sub-Total:	\$ 59,643.64	\$ 33,061.55	\$ 26,582.09
	Office of Internal		
Portfolio Sub-Total:	\$ 68,180.00	\$ 62,355.00	\$ 5,825.00
	Office of Student Life		·
Portfolio Sub-Total:	\$ 79,821.60	\$ 91,693.70	-\$ 11,872.10
	Office of Academic Services		
Portfolio Sub-Total:	\$ 11,046.46	\$ 9,733.00	\$ 1,313.46
	Office of Communications		
Portfolio Sub-Total:	\$ -	\$ 4,419.55	-\$ 4,419.55
	TOTALS		
Total:	\$ 279,428.34	\$ 277,599.80	\$ 1,828.54

E REFERENCE DEPART	TMENT INITIATIVE/PROJECT/ENTITY	ITEM	AMOUNT		NOTES	ITEM	AMOU	NT	NOTES	NET TOTAL	L
			741100111			the President	741100			1121 101/14	-
1.0.0	President Elections					Campaign expenses- President	\$	60.00	Per section B.3.3.30, ESS Policy Manual February 11, 2019		
1.0.1						Campaign expenses - VP Interna			Per section B.3.3.30, ESS Policy Manual February 11, 2019		
1.0.2						Campaign expenses - VP Externa			Per section B.3.3.30, ESS Policy Manual February 11, 2019		
1.0.3						Campaign expenses - VP Finance			Per section B.3.3.30, ESS Policy Manual February 11, 2019		
1.0.4						Campaign expenses - VP Acaden			Per section B.3.3.30, ESS Policy Manual February 11, 2019		
1.0.5						Campaign expenses - VP Studen			Per section B.3.3.30, ESS Policy Manual February 11, 2019		
1.0.6						Campaign expenses - VP Commu			Per section B.3.3.30, ESS Policy Manual February 11, 2019		
1.0.7	Expense Contingency					Portfolio Expense Contingency	s s	500.00	refiseeton b.s.s.o, Ess roney manual replacity (1, 201)		
1.0.7	Sub-total for department:		Ś	-		i ortrono Expense contingency	\$	800.00		-\$	800
1.1.0	Executive Assistant		+			BoD Meetings Catering	\$	600.00	6 meetings @ \$100 each		
1.1.1						Exec Meetings Catering	ŝ	600.00			
1.1.2						Fall AGM Catering	ŝ	100.00	4 meetings (0 \$150 each		
1.1.2						Winter AGM Catering	ŝ	100.00			
1.1.5						Office Supplies	s s	100.00	Various		
1.1.4	Sub-total for department:		Ś	-		Office supplies	\$	1,500.00	Valious	-\$	1,500
	Directorship of Artshow Engineering Art Show	Faculty Grant		3,000.00			Ş	1,500.00		->	1,500
1.2.0	Directorship of Artshow Engineering Art Show		\$ \$,							
1.2.1		Backfill from Bank Account	\$	380.00							
1.2.2						Opening Ceremony (Paint by cire		30.00			
1.2.3						Bob Ross Paint Night	\$	100.00			
1.2.4						Talent Show	\$	500.00			
1.2.5						Indigenous Art Night	\$	150.00			
1.2.6						Pottery Night	\$	300.00			
1.2.7						Indoor Garden at ECERF Closing ceremonies	Ş	500.00			
1.2.8							\$	1,700.00 100.00			
1.2.9	Sub-total for department:		Ś	3,380.00		Sustainability event	\$	3,380.00		Ś	
	•		\$	3,380.00						>	
	Directorship of Sustainability 2020-2021 outstanding payment					DishZero Donation	\$	350.00			
1.3.1	Mug Share					Mug washing (3X a week)	\$		Total for 8 months of washing (extrapolated 1.5months of washing costs from 2020)		
1.3.2	Holiday Gift Wrapping					Thrifted fabric	\$		Based on cost of thrifted fabric from 2019 Beeswax DIY - similar fabric required		
1.3.3						Cookies and drinks	\$		Based on 2019 EOF Daily Grind, and Bloom cookie prices		
1.3.4	Beeswax Wrap EOF DIY					Beeswax wraps	Ş		8 packages @ \$20 - (price from 2019/2020)		
1.3.5						Parchment (Beeswax wraps)	\$		2 packages @ \$4 - (price from 2019/2020)		
1.3.6						Shipping (Beeswax wraps)	Ş		25 parcels @ \$7 - Based on cost to ship up to 100g internationally with Canada Post		
1.3.7	EOF Speaker Nights					Pizza	Ş		Based on 4 events of ~25 people from 2019		
1.3.8	Geer Week or Art Show Event					TBD	\$		Based on 2020 event cost		
1.3.9	Contingency					Broken Mugs, extra people, unar	-	500.00			
	Sub-total for department:	:	\$	-			\$	5,340.36		-\$	5,340
	Portfolio Sub-Total:	:	\$	3,380.00			\$	11,020.36		-\$	7,64

2.x.x Finance E	Ethan		1		REVENUE			PROJECTED COST	1	
LINE REFERENCE	DEPARTMENT	INITIATIVE/PROJECT/ENTITY	ITEM	AMOUNT	NOTES	ITEM	AMOUNT	NOTES	NET TOTAL	
					Office of Finance					
2.0.0	Vice President of Finance	FAMF Allocations	Chemical Engineering Club	\$	2,367.96	Chemical Engineering Club	\$	2,367.96		
2.0.1			Civil Engineering Club	\$	3,089.54	Civil Engineering Club	\$	3,089.54		
2.0.2			Computer Engineering Club	\$	2,334.92	Computer Engineering Club	\$	2,334.92		
2.0.3			Electrical Engineering Club	\$	2,712.23	Electrical Engineering Club	\$	2,712.23		
2.0.4			Engineering Physics Club	\$	1,544.49	Engineering Physics Club	\$	1,544.49		
2.0.5			Material Engineering Club	\$	1,643.64	Material Engineering Club	\$	1,643.64		
2.0.6			Mechanical Engineering Club	\$	3,984.61	Mechanical Engineering Club	\$	3,984.61		
2.0.7			Mining Engineering Club	\$	1,618.85	Mining Engineering Club	\$	1,618.85		
2.0.8			Petroleum Engineering Club	\$	1,580.30	Petroleum Engineering Club	\$	1,580.30		
2.0.9			First Year Engineering Club	\$	4,615.30 Based on 2021/22 Enrollment Numbers	First Year Engineering Club	\$	4,615.30 Based on 2021/22 Enrollment Numbers		
2.0.10		Expense Contingency				Portfolio Expense Contingency	\$	750.00		
		Sub-total for department:		\$	25,491.84		\$	26,241.84	-\$	750.00
2.1.0	Directorship of Auditing And Finance	Accounting Service				Financial statements	\$	3,100.00 Yearly financial review and bookkeeping		
2.1.1						Accounting services	\$	1,200.00 Accounting software subscription		
2.1.2		Accounting Software				Software	\$	360.00		
2.1.3		Insurance				Insurance Renewal/Change	\$	2,400.00 Organization insurance coverage		
		Sub-total for department:		\$	-		\$	7,060.00	-\$	7,060.00
2.2.0	Directorship of Funding	Engineering Student Group Fund	FAMF Allocation 21/22	\$	16,994.56 Restricted Fund, inclusive of rollover	Grants	\$	16,994.56 Restricted Fund, inclusive of rollover		
2.2.1		Engineering Student Activity Fund	FAMF Allocation 21/22	\$	10,621.60 Restricted Fund, inclusive of rollover	Grants	\$	10,621.60 Restricted Fund, inclusive of rollover		
2.2.2		Engineering Student Public Good Fund	FAMF Allocation 21/22	\$	4,248.64 Restricted Fund, inclusive of rollover	Grants	\$	4,248.64 Restricted Fund, inclusive of rollover		
2.2.3		Funding Committee Meeting Meals And Material				Food And Material	\$	150.00		
		Sub-total for department:		\$	31,864.80		\$	32,014.80	-\$	150.00
		Portfolio Sub-Total:		\$	57,356.64		\$	65,316.64	-\$	7,960.00

3.x.x External	Delaney				REVENUE			PROJECTED COST	
LINE REFERENCE	DEPARTMENT	INITIATIVE/PROJECT/ENTITY	ITEM	AMOUNT	NOTES	ITEM	AMOUNT	NOTES	NET TOTAL
					Office Of External Relations				
3.0.0	Vice President of External	FAMF Allocation	FAMF Allocation 21/22	\$ 4,248.64	Estimates based on 2019/2020 enrollment numbers				
3.0.1		Expense Contingency				Portfolio Expense Contingency	\$	500.00	
		Sub-total for department:		\$ 4,248.64			\$	500.00	\$ 3,748.64
3.1.0	Directorship of Career Fair		In-Person Booth Sales	\$ 40,000.00					
3.1.1			Virtual Booth Sales	\$ 5,000.00					
3.1.2						Booth Set-up	\$	4,000.00	
3.1.3						Catering	\$	10,000.00	
3.1.4						Advertising	\$	2,800.00	
3.1.5						Client Hospitality	\$	400.00	
3.1.6						Booth Supplies	\$	40.00	
3.1.7						Misc. Decorations	\$	600.00	
3.1.8						Expense Contingency	\$	250.00	
3.1.9						Contingency	\$	150.00	
		Sub-total for department:		\$ 45,000.00			\$	18,240.00	\$ 26,760.00
3.2.0	Directorship of Sponsorship		Handbook Advertising	\$ 3,895.00		Handbook Printing	\$	6,416.55	
3.2.1			EnggLink Advertising	\$ 500.00		GEER Card Printing	\$	500.00	
		Sub-total for department:		\$ 4,395.00			\$	6,916.55	-\$ 2,521.55
3.3.0	Directorship of First Year & Transfer Stu	udent Relations First Year Retreat	Registration Revenue	\$ 6,000.00	200 registrations at \$30 a person				
3.3.1						Picnic/Campfire Site Booking	\$	400.00	
3.3.2						Food	\$	2,750.00	
3.3.3						Activity Supplies	\$	1,000.00	
3.3.4						Prizes	\$	640.00	
3.3.5						Sponsorship	\$	65.00	
3.3.6		First Year Elections				Transition Dinner	\$	200.00	
		Sub-total for department:		\$ 6,000.00			\$	5,055.00	\$ 945.00
3.4.0	Directorship of Competition	UAEC				Materials For Design Competition	\$	450.00	
3.4.1						Catering	\$	600.00	
3.4.2						APEGA Representative Hospitality	\$	100.00	
3.4.3						Contingency	\$	200.00	
		CanLEAD (Canadian Leadership,						200.00	
3.4.4		Engineering, and Design Conference)				Virtual Platform Contingency (TBD)	Ş	300.00	
3.4.5		concrence)				Prizes Contingency (TBD)	s	500.00	
3.4.6						General Contingency	ŝ	200.00	
		Sub-total for department:		\$ -			ş	2,350.00	-\$ 2,350.00
				Ŧ		1			
		Portfolio Sub-Total:		\$ 59,643.64			Ś	33,061.55	\$ 26,582.09
		rontono Sub-Total.		\$ 57,045.04		1	2	55,001.00	20,502.09

4.x.x Internal	Zack and Johnny			REVE	ENUE		1		PROJ	ECTED COST			1
LINE REFERENC	E DEPARTMENT	INITIATIVE/PROJECT/ENTITY	ITEM	AMOUNT	N	OTES	ITEM	AMOUNT		NOTES	NE	T TOTAL	
					Office	of Internal							
4.0.0	Vice President of Internal Relations	Portfolio Expense Contingency					Expense Contingency	\$	500.00				
		Sub-total for department:		\$	-			\$	500.00		-\$		500.00
4.1.0	Directorship of Recruitment	Recruitment					Advertising/Marketing	\$	150.00				
		Sub-total for department:		\$	-			\$	150.00		-\$		150.00
4.2.0	Directorship of Human Resources	Conflict Resolution					Conflict Resolution Training	\$	100.00				
4.2.1		Volunteer Appreciation					Lunches - Catering	\$	2,000.00				
4.2.2							GEER Store Merchandise	\$	250.00				
4.2.3							Events - General Volunteer	\$	2,000.00				
4.2.4							Nominated Awards	\$	400.00				
		Sub-total for department:		\$	-			\$	4,750.00		-\$		4,750.00
4.3.0	Directorship of Operations	Storage Space					Supplies	\$	100.00				
4.3.1		Merchandise for Events					General Merchandise	\$	300.00				
4.3.2		Locker Sales	Revenue	\$	700.00								
4.3.3							Locks	\$	330.00				
4.3.4		GEER Store Space					Upkeep & Upgrades	\$	2,500.00				
4.3.6							Events	\$	1,000.00				
4.3.8		Point Of Sale Software					Subscription	\$	1,500.00				
4.3.9		Expense Contingency					Expense Contingency	\$	75.00				
		Sub-total for department:		\$	700.00			\$	5,805.00		-\$		5,105.00
4.4.0	Directorship of Merchandise	Costs Of Goods Sold	Clothing	\$	36,330.00		Clothing	\$	21,000.00				
4.4.1			Stationary	\$	5,500.00		Stationary	\$	5,000.00				
4.4.2			Engineering Pads	\$	20,500.00		Engineering Pads	\$	20,000.00				
4.4.3			Calculators	\$	5,000.00		Calculators	\$	5,000.00				
4.4.4			Spirit Merchandise	\$	150.00		Spirit Merchandise	\$	150.00				
		Sub-total for department:		\$	67,480.00			\$	51,150.00		\$		16,330.00
		Portfolio Sub-Total:		\$	68,180.00			\$	62,355.00		\$		5,825.00

			1			1			1 1
5.x.x Student Life				REVEN				DJECTED COST	
LINE REFERENCE	DEPARTMENT	INITIATIVE/PROJECT/ENTITY	ITEM	AMOUNT	NOTES	ITEM	AMOUNT	NOTES	NET TOTAL
5.0.0	Miss Dessident of Student Life		4		Office of Student Life	Doutfelie Centingency	\$ 1,000.00		
5.0.0	Vice President of Student Life			\$ -		Portfolio Contingency	\$ 1,000.00		-\$ 1,000,00
		Sub-total for department:					\$ 1,000.00		-\$ 1,000.00
5.1.0	Director of GEER Week	FAMF Allocation	FAMF Allocation 20/21		0 Estimates based on 2019/2020 enrollment numbers				
5.1.1		Engineering Banquet	Ticket Sales	\$ 7,700.00					
5.1.2			Liquor Sales	\$ 5,000.00			·		
5.1.3						Venue Rental & Food		0 STAR Edmonton	
5.1.4						Liquor	\$ 3,000.00		
5.1.5						Insurance	\$ 156.00		
5.1.6						Casino Rental	\$ 3,000.00		
5.1.7						Decoration	\$ 1,500.00		
5.1.8		· · · · ·				DJ	\$ 1,500.00		
5.1.9		Battle of the Bands	Ticket Sales	\$4,200.00					
5.1.10						Insurance	\$ 630.00		
5.1.11						Instrument Rentals	\$ 1,000.00		
5.1.12						Sound Engineer	\$ 550.00		
5.1.13						Busing	\$ 500.00		
5.1.14		Panda's Game				Food	\$ 100.00		
5.1.15		Opening Ceremony				Food	\$ 150.00		
5.1.16						Drink Tickets	\$ 150.00		
5.1.17		Dodgeball				Venue Rental	\$ 250.00		
5.1.18		Tug of War				Insurance	\$ 150.00		
5.1.19						Venue Rental	\$ 250.00		
5.1.20						Safety Gear	\$ 100.00	,	
5.1.21		Scavenger Hunt					\$ -		
5.1.22		Pancake Breakfast				Food/Supplies	\$ 500.00	,	
5.1.23		Obstacle Course				Insurance	\$ 150.00	,	
5.1.24						Venue Rental	\$ 250.00	,	
5.1.25		Movie Night				Food	\$ 300.00	,	
5.1.26		Toboggan Races				Food/Supplies	\$ 100.00		
5.1.27						Insurance	\$ 235.20		
5.1.28		AYSTAFY	Ticket Sales	\$ 500.00	,				
						Venue Rental	\$ 250.00	,	
5.1.29						Bar Tab	\$ 2,000.00		
5.1.30		Design Competition				Supplies	\$ 100.00		
5.1.31		Spelling Bee				Venue Rental	\$ 100.00		
5.1.32						Drink tickets	\$ 200.00		
5.1.33		Large Posters				Fireproofing	\$ 10.00		
5.1.35		General Expenses				Advertising/Printing	\$ 400.00		
5.1.36						Rulebook	\$ 100.00		
5.1.37						Merchandise	\$ 500.00		
5.1.38						Meeting Materials	\$ 200.00		
5.1.39						Registration	\$ 100.00		
5.1.40						Video	\$ 250.00		
5		Sub-total for department:		\$ 28,021.60	0		\$ 36,328.70		-\$ 8,307.10
5.2.0	Directorship of Sporting Event		Ticket Sales		00 100 Attendees at \$500 each	+			
5.2.0	Director sinp or sporting	1 3 Ki III P	Titket Sales	÷ > • ,• •	100 Attendees at \$500 cach	Package Cost	\$ 46,410.0	00 100 Attendees at \$439 + Admin and GST	
5.2.3						Insurance	\$ 600.00		
5.2.4						Contingency	\$ 3,000.00		
5.2.4		Sub-total for department:		\$ 50,000.00	10		\$ 50,010.00		-\$ 10.00
5.3.0	Directorship of Philantropy	Pi Throw	+		<u>,</u>	- Cumpling	\$ 400.00		· · · · · · · · · · · · · · · · · · ·
	Directorship or Philance opy	PLINTOW				Supplies			
5.3.1 5.3.2		11				Advertising/Printing	\$ 25.00 \$ 200.00		
		Headshave				Merchandise Stage Pental			
5.3.3						Stage Rental	\$ 100.00		
5.3.4 5.3.5						Food		D Popcorn	
						Advertising/Printing	\$ 25.00		1

5.x.x Student Life	Holly and Polina			REVE	ENUE			PRO	DJECTED COST	
LINE REFERENCE	DEPARTMENT	INITIATIVE/PROJECT/ENTITY	ITEM	AMOUNT	NOTES	ITEM	AMC	DUNT	NOTES	NET TOTAL
5.3.6		Candy Grams				Supplies	\$	50.00	O Candy/Cards	
5.3.7						Advertising/Printing	\$	25.00)	
		Sub-total for department		\$ -			\$	875.00)	-\$ 875.00
5.4.0	Director of Social Events	Engineering Carnival	FAMF Allocation 20/21	\$ 1,699.40	6 Estimates based on 2019/2020 enrollment numbers					
5.4.1						Bubble Soccer Balls	\$	330.00	0 4 balls	
5.4.2						Bouncy Castle	\$	275.00)	
5.4.3						Small Games	\$	260.00	Potato Sacks/Bean Bag toss/Large Chess, etc	
5.4.4						Tables	\$	615.00)	
5.4.5						Garbage Bins	\$	70.00)	
5.4.6						Beverage Recycling	\$	15.00)	
5.4.7						Stickers	\$	220.00	Stickers - Place order at same time as halloween	
5.4.8		Halloween				Candy	\$	50.00)	
5.4.9						Stickers	\$	30.00	0 100 Stickers	
5.4.10		Christmas Dinner	Ticket Sales	\$ 800.00	0 40 attendees at \$20 a person					
5.4.11						Catering	\$1	,250.00)	
5.4.12						Decoration	\$	100.00)	
5.4.13						Utensils	\$	20.00)	
5.4.14		Glow Party	Ticket Sales	\$ 1,000.00	D					
5.4.15						Venue Rental	\$	-	Round 2	
5.4.16						Insurance	\$	120.00)	
5.4.17						Drink Tickets	\$	-		
5.4.18						Supplies	\$	100.00	0 Glowy things	
5.4.19						Advertising/Printing	\$	25.00)	
		Sub-total for department		\$ 1,800.00	0		\$3	,480.00)	-\$ 1,680.00
		Portfolio Sub-Total		\$ 79,821.6	50		\$9	1,693.7	0	-\$ 11,872.10
- Ticket sales for AY	STAFY									
- Adjusted Liquor Sa	les for Banquet									
	r headshave (use GEER Week ones	s)								
 Removed Godiva p Cut pancake break 	finting (do it digital)									
- Added ticket sales										
			•			1				1

6.x.x Academic Services					REVENUE			PROJECTED COST			
LINE REFERENCE	DEPARTMENT	INITIATIVE/PROJECT/ENTITY	ITEM	AMOUNT	NOTES		ITEM	AMOUNT	NOTES	NET TOTAL	
						Office of Acad	emic Services				
6.0.0	Vice President of Academic Relations	Expense Contingency					Various		500.00		
6.0.1		Academic Support Fee Campaign					Survey Rewards, Advertising, etc.	\$	200.00		
6.0.2		Mailing Fees					Envelopes, Stamps, Packages, etc.	\$	100.00		
6.0.3		Volunteer Appreciation					Incentives for portfolio	\$	100.00		
		Sub-total for department	:	\$	-			\$	900.00	-\$	900.00
6.1.0	Directorship of Health And Wellness		FAMF Allocation 20/21	\$ 6,7	97.82 Estimates based on 2019/2	020 enrollment numbers					
6.1.1		Running Challenge					First aid kit 1 x \$32.99 + Electrolytes for crampings 10 x \$10	\$	133.00		
6.1.2							Snacks for after running sessions 5 x \$50	\$	250.00		
6.1.3							Incentive for running (Geer Store Merch) 2 x \$100	\$	200.00		
5.1.4		Board Game					Various board games	\$	200.00		
6.1.5							Items to protect the games (Clear tape)	\$	20.00		
6.1.6							Hand sanitizer/cleaning supplies/masks	s	50.00		
6.1.7		Mental Health Burnout Workshops					Catering for events and workshops (5 pizzas/event x 2 events)	s	200.00		
6.1.8							Gifts for presenters		100.00		
6.1.9		Terrarium Night					Supplies (succulents, soil, rocks, etc. \$25.00 x 50 participants) in-person and if online		,250.00 Potential collaboration with Sustainability, maybe a \$5 ticket fee		
6.1.10		Drop-in Art Event					Art supplies (paints, brushes, paper, etc.)	s	50.00 Potential collaboration with Engineering Art Show		
6.1.11		biop invitation					Catering for event (snacks and drinks) or incentives	č	100.00		
6.1.12		Advocacy Incentives					Incentives for mental health surveys/events		100.00		
6.1.13		Stationary					Construction paper/markers	с с	50.00		
0.1.15		Sub-total for department		\$ 6.7	97.82			\$ 2	,703.00	<	4,094.82
6.2.0	Directorship of Academics	Mentorship Program Kick-Off Events (Fall/Winter)	-	\$ 0,7	,				250.00 In-person/Online: Money goes towards door Incentives/prizes (5 x \$25) x 2		4,074.02
	Directorship of Academics	mentorship Program Kick=On Events (Pail/Winter)					Presenters honorarium (1 x \$25) x 2	\$	50.00 In-person/online: woney goes towards door incentives/prizes (5x \$25) x 2		
6.2.1 6.2.2								\$	50.00		
6.2.2							Program training lead honorarium (1 x \$25) x 2	\$			
		Study Buddies Program Kick-Off Events (Fall/Winter)					Snacks/Pizza (\$125) x 2	5	250.00 In-person/Online: Money goes towards door Incentives/prizes (5x \$25) x 2		
6.2.4							Presenters honorarium (1 x \$25) x 2	5	50.00		
6.2.5		Stress-Less for Success (monthly: #1 - #8)					Snacks/Pizza (\$100 x 8)		800.00 In-person/Online: Money goes towards door Incentives/prizes (4x \$25) x 8		
6.2.6		USRIs (Fall/Winter)					Snacks (\$125) x 2	\$	250.00 In-person/Online: Money goes towards door Incentives/prizes (5 x \$25) x 2		
6.2.7		PASS Services (Fall/Winter)					(\$25) x 2 gift card draw for PASS tutor at end of each semester	\$	50.00		
6.2.8		Mailing Fees						\$	50.00 To deliver incentives to participants.	-	
		Sub-total for department		\$	-			\$ 1	800.00	-\$	1,800.00
6.3.0	Directorship of Professional Development		FAMF Allocation 20/21	\$ 4,24	48.64 Estimates based on 2019/	2020 enrollment numbers					
6.3.1		Elko Garage Training					\$100 in incentives and gifts for presenters		100.00		
6.3.2							Catering (\$130) if in person		130.00		
6.3.3		Engineers in Diverse Fields (Fall)					\$100 in incentives and gifts for presenters		100.00		
6.3.4							\$150 in catering		150.00 if in person		
6.3.5		Excel Workshops (Fall, Online)					Instructor Fees (9 hrs) (around \$900)		900.00		
6.3.6							Survey Incentives/Prizes (\$100)	\$	100.00		
6.3.7		Additional Workshop (Winter, Topic TBD)					Instructor Fees (9 hrs) (around \$900)	\$	900.00		
6.3.8							Survey Incentives/Prizes (\$100)	\$	100.00		
6.3.9		Leadership / Networking possible collab with APEGA					\$100 in incentives and gifts for presenters	\$	100.00		
6.3.10							\$150 in catering	\$	150.00 if in person		
		Sub-total for department	:	\$ 4,24	48.64			\$ 2	,730.00	\$	1,518.64
6.4.0	Directorship of Public Speaking	Public Speaking Program					Pamphlet Printing (200 x \$1.50)	\$	300.00		
6.4.1							Snacks/Pizza (8 x \$100) or Incentive prizes (8 x \$100)	\$	800.00		
6.4.2							Gifts for presenters	\$	100.00		
6.4.3							Door gifts (8 x \$25)	s	200.00		
6.4.4							Shipping fees		200.00		
		Sub-total for department		\$	-		11 W	\$ 1	600.00	-\$	1,600.00
		•					1			1	_

7.x.x Communications	Breanne				REVENUE			PROJE	CTED COST		
LINE REFERENCE	DEPARTMENT	INITIATIVE/PROJECT/ENTITY	ITEM	AMOUNT	NOTES		ITEM	AMOUNT	NOTES	NET TOTAL	
					Office of Comm	nunication	·				
6.0.0	Vice President of Communications	Design					Adobe Suite	\$	311.88		
6.0.1		Expense Contingency					Portfolio Expense Contingency	\$	500.00		
		Sub-total for department:	:	\$	-			\$	811.88	-\$	811.88
6.1.0	Directorship of Photography	Camera Equipment					Miscellaneous	\$	1,226.03 Lenses, microphones, etc.		
6.1.1		Contingency					Expense Contingency	\$	100.00		
		Sub-total for department:	:	\$	-			\$	1,326.03	-\$	1,326.03
6.2.0	Directorship of Outreach	Printing					Poster Printing	\$	300.00		
6.2.1		-					Banner Printing	\$	560.00 GEER Week, Engg Carnival, etc.		
6.2.2							Lamination	\$	100.00		
		Sub-total for department:	:	\$	-			\$	960.00	-\$	960.00
6.3.0	Directorship of IT	Website					Squarespace Subscription	\$	216.00 Annual subscription cost		
6.3.1							Domain	\$	40.00 Registration and protection		
6.3.2							Website Resources	\$	50.00		
		Sub-total for department:	:	\$	-			\$	306.00	-\$	306.00
6.4.0	Directorship of Branding	General Organization Branding					Adobe Suite	\$	935.64 3 Licenses		
		Sub-total for department:	:	\$	-			\$	935.64	-\$	935.64
6.5.1	Directorship of Publications	Bridge Publications					Printing	\$	80.00		
	•	Sub-total for department:	:	\$	-		-	\$	80.00	-\$	80.00
										·	
		Portfolio Sub-Total:	:	\$	-			\$	4,419.55	-\$	4,419.55

Fall 202	21/Wi	inter 20	022		Discipline Club Allocations							
Initiative	Allo	ocation	Allocation (%)	Allocation (\$)	Club	Students	Students (%)	Proportional Allocation	Equal Allocation	Total Allocation		
Discipline Club Proportional	\$	1.50	15.00%	\$12,745.92	Chemical	312	8.58%	\$1,093.37	\$1,274.59	\$2,367.96		
Discipline Club Equal	\$	1.50	15.00%	\$12,745.92	Civil	778	14.24%	\$1,814.94	\$1,274.59	\$3,089.54		
Engineering Student Group Fund	\$	2.00	20.00%	\$16,994.56	Computer	503	8.32%	\$1,060.32	\$1,274.59	\$2,334.92		
Engineering Student Activities Fund	\$	1.25	12.50%	\$10,621.60	Electrical	564	11.28%	\$1,437.63	\$1,274.59	\$2,712.23		
Engineering Public Good Fund	\$	0.50	5.00%	\$4,248.64	Engineering Physics	81	2.12%	\$269.90	\$1,274.59	\$1,544.49		
Conferences & Competitions	\$	0.50	5.00%	\$4,248.64	Materials	111	2.90%	\$369.05	\$1,274.59	\$1,643.64		
Health & Wellness	\$	0.80	8.00%	\$6,797.82	Mechanical	973	21.26%	\$2,710.02	\$1,274.59	\$3,984.61		
Engineering Carnival	\$	0.20	2.00%	\$1,699.46	Mining	97	2.70%	\$344.26	\$1,274.59	\$1,618.85		
GEER Week	\$	1.25	12.50%	\$10,621.60	Petroleum	105	2.40%	\$305.70	\$1,274.59	\$1,580.30		
Professional Development	\$	0.50	5.00%	\$4,248.64	First Year	1304	26.21%	\$3,340.71	\$1,274.59	\$4,615.30		
Totals	\$	10.00	100.00%	\$84,972.80	Totals	4248.64	100.00%	\$12,745.92	\$12,745.92	\$25,491.84		

\$4,285.71

\$412.94 \$627.94

\$282.24 \$473.56

\$89.03

\$104.18

\$943.33

\$105.13

\$115.55

\$1,131.81

\$4,285.71

\$10,885.60

\$1,048.87

\$1,594.95

\$1,202.83

\$716.89

\$226.13

\$264.62

\$267.03

\$293.49

\$2,874.76

\$10,885.60

\$2,396.03

Winter 2019		24428	3		2018/2019	Enrollme	ent
Intramural Sports fund	\$	0.10	1.43%	\$348.97	chemical	436	
Bridge	\$	0.15	2.14%	\$523.46	civil	663	
Engineering carnival	\$	0.15	2.14%	\$523.46	comp E	298	
Health and Wellness services	\$	0.25	3.57%	\$872.44	electrical	500	
Spring Formal	\$	0.30	4.29%	\$1,046.91	en ph	94	
Bandanas	\$	0.40	5.71%	\$1,395.89	materials	110	
Geer Week	\$	0.50	7.14%	\$1,744.86	mechanica	996	
Engineering handbook	\$	0.65	9.29%	\$2,268.31	mining	111	
Discipline Clubs	\$	1.00	14.29%	\$3,489.71	pet e	122	
Student group funds	\$	1.00	14.29%	\$3,489.71	qualifying	1195	
Engineering student activities fund	\$	1.00	14.29%	\$3,489.71		4525	
Conference and competition	\$	1.50	21.43%	\$5,234.57			
	\$	7.00	100.00%	\$24,428.00			
Fall 2019/Winter 2020	7775	54.28571			2018/2019	Enrollme	٩
Intramural sports fund	\$	0.10	1.00%	\$777.54	chemical	436	
Engineering public good fund	\$	0.50	5.00%	\$3,887.71	civil	663	
Discipline clubs	\$	1.40	14.00%	\$10,885.60	comp E	298	
Engineering student group	\$	1.90	19.00%	\$14,773.31	electrical	500	
Engineering student activities	\$	1.90	19.00%	\$14,773.31	en ph	94	
Conference and competition	\$	1.50	15.00%	\$11,663.14	materials	110	
Engineering handbook	\$	0.75	7.50%	\$5,831.57	mechanica	996	
GEER week	\$	1.00	10.00%	\$7,775.43	mining	111	
Spring formal	\$	0.30	3.00%	\$2,332.63	pet e	122	
Health and wellness	\$	0.30	3.00%	\$2,332.63	qualifying	1195	
Engineering carnival	\$	0.20	2.00%	\$1,555.09		4525	
bridge	\$	0.15	1.50%	\$1,166.31		90500	

Fall 2020/WInter 2021

79524.16227

2019/2020 Enrollment number \$11,133.38

Intramural sports fund	\$	0.10	1.00%	\$795.24	chemical	397	8.58%	
Engineering public good fund	\$	0.50	5.00%	\$3,976.21	civil	659	14.24%	
Discipline clubs	\$	1.40	14.00%	\$11,133.38	comp E	385	8.32%	
Engineering student group	\$	1.90	19.00%	\$15,109.59	electrical	522	11.28%	
Engineering student activities	\$	1.90	19.00%	\$15,109.59	en ph	98	2.12%	
Conference and competition	\$	1.50	15.00%	\$11,928.62	materials	134	2.90%	
Engineering handbook	\$	0.75	7.50%	\$5,964.31	mechanica	984	21.26%	
GEER week	\$	1.00	10.00%	\$7,952.42	mining	125	2.70%	
Spring formal	\$	0.30	3.00%	\$2,385.72	pet e	111	2.40%	
Health and wellness	\$	0.30	3.00%	\$2,385.72	qualifying	1213	26.21%	
Engineering carnival	\$	0.20	2.00%	\$1,590.48		4628	100.00%	\$
bridge	\$	0.15	1.50%	\$1,192.86				
	\$	10.00	100.00%	\$79,524.16				
Fall 2020/WInter 2021 (Post Reallocation)	7952	24.16227			2019/2020 E	nrollme	nt number	\$2

Fall 2020/WInter 2021 (Post Reallocation)	7952	4.16227			2019/2020	Enrollme	nt number	\$13,121.49
Intramural sports fund	\$	-	0.00%	\$0.00	chemical	397	8.58%	\$1,125.59
Engineering public good fund	\$	-	0.00%	\$0.00	civil	659	14.24%	\$1,868.42
Discipline clubs	\$	1.65	16.50%	\$13,121.49	comp E	385	8.32%	\$1,091.57
Engineering student group	\$	1.90	19.00%	\$15,109.59	electrical	522	11.28%	\$1,479.99
Engineering student activities	\$	0.50	5.00%	\$3,976.21	en ph	98	2.12%	\$277.85
Conference and competition	\$	1.00	10.00%	\$7,952.42	materials	134	2.90%	\$379.92
Engineering handbook	\$	-	0.00%	\$0.00	mechanica	984	21.26%	\$2,789.88
GEER week	\$	2.25	22.50%	\$17,892.94	mining	125	2.70%	\$354.40
Spring formal	\$	1.50	15.00%	\$11,928.62	pet e	111	2.40%	\$314.71
Health and wellness	\$	1.20	12.00%	\$9,542.90	qualifying	1213	26.21%	\$3,439.15
Engineering carnival	\$	-	0.00%	\$0.00		4628	100.00%	\$13,121.49
bridge	\$	-	0.00%	\$0.00				
	\$	10.00	100.00%	\$ 79,524.16				

Fall 2021/Winter 2022 (New FAMF)

79524.16227

Discipline Clubs	\$ 3.00	30.00%	\$23,857.25
ESGF	\$ 2.00	20.00%	\$15,904.83
EPGF	\$ 0.50	5.00%	\$3,976.21
ESAF	\$ 1.25	12.50%	\$9,940.52
GEER Week	\$ 1.25	12.50%	\$9,940.52
Health and Wellness	\$ 0.80	8.00%	\$6,361.93
Professional Development	\$ 0.50	5.00%	\$3,976.21
Conferences and competitions	\$ 0.50	5.00%	\$3,976.21
Engineering Carnival	\$ 0.20	2.00%	\$1,590.48
	\$ 10.00	100.00%	\$79,524.16

Engineering Student's Society of the University of Alberta. Budget for fiscal year May 1st, 2020 to April 30th, 2021 ESS Master Budget Fiscal Year May 01, 2020 to April 30, 2021 REVENUE PROJECTED COST LINE REFERENCE DEPARTMENT INITIATIVE/PROJECT/ENTITY ITEM AMOUNT NOTES ITEM AMOUNT NOTES NET TOTAL Office of the President 1.0.0 President of the ESS Elections 60.00 Per section B.3.3.30, ESS Policy Manual February 11, 2019 Campaign expenses- President \$ 1.0.1 40.00 Per section B.3.3.30. ESS Policy Manual February 11, 2019 Campaign expenses- VP Internal Ś 102 Campaign expenses- VP External Ś 40.00 Per section B 3 3 30 ESS Policy Manual February 11 2019 1.0.3 40.00 Per section B.3.3.30, ESS Policy Manual February 11, 2019 Campaign expenses- VP Finance 1.0.4 Campaign expenses- VP Academic 40.00 Per section B.3.3.30, ESS Policy Manual February 11, 2019 40.00 Per section B.3.3.30, ESS Policy Manual February 11, 2019 1.0.5 Campaign expenses- VP Student Life Ś 1.0.6 Campaign expenses- VP Communications 40.00 Per section B.3.3.30, ESS Policy Manual February 11, 2019 Ś Campaign expenses - FAMF Referendum \$ 75.00 Per Section B.3.3.31, ESS Policy Manual February 11, 2019 1.0.7 1.0.8 Expense Contingency Portfolio Expense Contingency 500.00 Ś 875.00 875.00 Sub-total for department 1.1.0 Executive Assistant Board of Director Meetings 400.00 4 BoD Meetings @ \$100 average Catering Ś 1.1.1 Executive Meetings Catering 600.00 10 Meals @ \$60 average Ś \$ 1,000.00 Sub-total for department Ś 1.000.00 Null 1.2.0 Directorship of Artshow Artshow Artshow has their own account Sub-total for department 1.3.0 Directorship of Sustainability Mug Share (operate in Winter 2021) Remaining Funds 500.00 Ś 1.3.1 Mug Cleaning Ś 800.00 4 months - Based on Myer Horowitz cost for Mug Share washing for 1.5 months (2019/2020) 1.3.2 Beeswax Wrap Livestream Beeswax wraps Ś 160.00 8 packages @ \$20 - (price from 2019/2020) Parchment (Beeswax wraps) 1.3.3 Ś 8.00 2 packages @ \$4 - (price from 2019/2020) 134 Shipping (Beeswax wraps) Ś 175.00 25 parcels @ \$7 - Based on cost to ship up to 100g internationally with Canada Post 1.3.5 Geer Guides Supplies Ś 500.00 Vista print cose for 600 stickers 1.3.6 Shipping \$ 600.00 200 letters @ \$3 Based on cost to ship up to 30g internationally with Canada Post 1.3.7 Contingency 500.00 Sub-total for department: \$ 500.00 \$ 2,743.00 -\$ 2 243 0 Portfolio Sub-Total: 500.00 \$ 4,618.00 Vice President of Finance Chemical Engineering Club \$ 1,125.59 Estimates based on 2019/2020 enrollment numbers Chemical Engineering Club \$ 1,125.59 Estimates based on 2019/2020 enrollment numbers 1.868.42 Estimates based on 2019/2020 enrollment numbers 1.868.42 Estimates based on 2019/2020 enrollment numbers Civil Engineering Club Ś Civil Engineering Club Ś Computer Engineering Club 1.091.57 Estimates based on 2019/2020 enrollment numbers Computer Engineering Club 1.091.57 Estimates based on 2019/2020 enrollment numbers Ś Ś 1,479.99 Estimates based on 2019/2020 enrollment numbers 1,479.99 Estimates based on 2019/2020 enrollment numbers Electrical Engineering Club Electrical Engineering Club Ś Engineering Physics Club 277.85 Estimates based on 2019/2020 enrollment numbers 277.85 Estimates based on 2019/2020 enrollment numbers Ś Engineering Physics Club Ś Material Engineering Club Ś 379.92 Estimates based on 2019/2020 enrollment numbers Material Engineering Club Ś 379.92 Estimates based on 2019/2020 enrollment numbers Mechanical Engineering Club \$ 2,789.88 Estimates based on 2019/2020 enrollment numbers Mechanical Engineering Club Ś 2,789.88 Estimates based on 2019/2020 enrollment numbers 354.40 Estimates based on 2019/2020 enrollment numbers 354.40 Estimates based on 2019/2020 enrollment numbers Mining Engineering Club Mining Engineering Club \$ \$ 314.71 Estimates based on 2019/2020 enrollment numbers Petroleum Engineering Club Petroleum Engineering Club Ś 314.71 Estimates based on 2019/2020 enrollment numbers First Year Engineering Club Ś 3,439.15 Estimates based on 2019/2020 enrollment numbers First Year Engineering Club Ś 3,439.15 Estimates based on 2019/2020 enrollment numbers ortfolio Expense Contingency 750.00 Expense Contingency \$ 13,121.49 Sub-total for department: \$ 13,871.49 -\$ 750.00 Directorship of Auditing And Finance Accounting Service Fianncial statements 3,100.00 Yearly financial review and bookkeeping Ś 1,200.00 Accounting software subscription Accounting services \$ Accounting Software Software 360.00 Ś nsurance Renewal/Change Insurance \$ 2,400.00 Organization insurance coverage Sub-total for department: -\$ 7.060.00 \$ 7,060.00 Directorship of Funding Engineering Student Group Fund FAMF Allocation 20/21 \$ 16340.00 Restricted Fund inclusive of rollover Grants \$ 16340.00 Restricted Fund inclusive of rollover Engineering Student Activity Fund FAMF Allocation 20/21 4,300.00 Restricted Fund, inclusive of rollover 4,300.00 Restricted Fund, inclusive of rollover \$ Grants \$ Intramural Sports Fund FAMF Allocation 20/21 Ś Restricted Fund, inclusive of rollover Grants Ś Restricted Fund, inclusive of rollover Grants Engineering Student Public Good Fund FAMF Allocation 20/21 Ś Restricted Fund, inclusive of rollover Ś Restricted Fund, inclusive of rollover Fund promotion Advertisement 50.00 Ś Funding Committee Meeting Meals And Material Food And Material 150.00 Sub-total for department: \$ 20,640.00 \$ 20,840.00

2.0.0

2.0.1

2.0.2

2.0.3

2.0.4

205

2.0.6

2.0.7

2.0.8

2.0.9

2.1.0

2.1.1

2.1.2

2.1.3

220

2.2.1

222

2.2.3

224

2.2.5

2.0.10

Portfolio Sub-Total: \$ 33,761.49 \$ 41,771.49 Office Of External Relation 3.0.0 Vice President of External FAMF Allocation FAMF Allocation 19/20 8,600.00 Estimates based on 2019/2020 enrollment numbers 3.0.1 WESST WESST General membership Fee \$ 1,125.00 AGMR Delegate Fees 350.00 3.0.2 AGMR \$ 3.0.3 AGMR Delegate Expense Contingency Ś 450.00 1.000.00 3.0.4 Conference Delegate fees Sub-total for department: \$ 8,600.00 2,925.00 \$ 5,675.00 Ś 3.1.0 Directorship of Career Fair Career Fair (Online format) Booth Sales \$ 12,250.00 Hosting Platform 600.00 Ś Contingency 3.1.1 150.00 Sub-total for department: \$ 12,250.00 750.00 \$ 11.500.00 3.2.0 Directorship of Sponsorship Sponsorship Sponsorship \$ 2,500.00 Hospitality Ś 200.00 30.00 3.2.1 Printing Sub-total for department: 2,500.00 230.00 \$ 2,270.00 330 ectorship of First Year & Transfer Student Relations First Year Retreat (Online) Interactive Online Game Service Ś 40.00 3.3.1 Prizes Ś 500.00 3.3.2 Bonding Nights Venue \$ 200.00

				1		leering stadent s society of the oniversity of	Alberta. Budget for fiscal year May 1st, 20	20 to April 30th, 2021.		
	Fiscal Year May 01, 2020 to April 30, 2021				REVENUE				PROJECTED COST	
LINE REFERENCE	DEPARTMENT	INITIATIVE/P	PROJECT/ENTITY	ITEM	AMOUNT	NOTES	ITEM	AMOUNT	NOTES	NET TOTAL
3.3.3							Food	\$ 500.00		
3.3.4			First Year Elections				Contingency	\$ 100.00		
			Sub-total for department:	:	\$ -			\$ 1,340.00		-\$ 1,340.0
3.4.0	Directorship of Competition	UAEC					Materials For Design Competition	\$ 40.00		
3.4.1							Catering	\$ 850.00		
3.4.2							APEGA Representative Hospitality	\$ 160.00		
			Sub-total for department:		\$ -			\$ 1,050.00		-\$ 1,050.00
3.5.0	Directorship of Handbooks	Handbooks		Advertisment	\$ 3,600.00 Per sect	ion E.3.2.1, ESS Policy Manual February 11, 20				
3.5.1							Printing		ection E.3, ESS Policy Manual February 11, 2022	
3.5.2			Sub-total for department		\$ 3,600.00		Expense Contingency	\$ 150.00 \$ 7,150.00		-\$ 3,550.0
			Sub-total for department.		\$ 5,000.00			3 7,130.00		-\$ 5,550.0
			Portfolio Sub-Total:		\$ 26,950.00			\$ 13,445.00		\$ 13,505.0
				·	\$ 20,550.00	Office of Internal		÷ 13,445.00		y 13,303.01
4.0.0	Vice President of Internal Relations	Volunteer Appreciation					Events - General Volunteer	\$ 2,000.00		
4.0.1	vice resident of internal field ons	voluncer appreciation					Nominated Awards	\$ 400.00		
4.0.2		Teleconferencing					Zoom Subscriptions		st for 4 months (\$80) + 2 for 8 months (\$320) + Incidentals	
4.0.3		Expense Contingency					Portfolio Expense contingency	\$ 750.00		
		,,	Sub-total for department:		\$.			\$ 3,610.00		-\$ 3,610.0
4.1.0	Directorship of Recruitment	Recruitment					Contingency	\$ 100.00		
			Sub-total for department:		\$ -			\$ 100.00		-\$ 100.0
4.2.0	Directorship of Human Resources	Conflic Resolution	Sub total for acpartment.		Ŷ		Conflict Resolution	\$ 50.00		ý 100.04
4.2.0	Directorship of Human Resources	connic Resolution	Sub-total for department:		\$ -		connecticoblation	\$ 50.00		-\$ 50.00
4.3.0	Disectorship of Terroldon	ESS Transition Retreat	Sub-total for department.				Retreat Catering	\$ 400.00		-5 50.0
4.3.1	Directorship of Transition	ESS Transition Retreat					Dinner for Executives	\$ 400.00 \$ 350.00		
4.3.2							Materials	\$ 50.00		
4.512			Sub-total for department:		\$ -		Materials	\$ 800.00		-\$ 800.0
4.4.0	Directorship of Archives		Sub-total for department.				Contingency	\$ 20.00		-9 000.00
4.4.0	Directorship of Archives		Sub-total for department:		\$ -		contingency	\$ 20.00		-\$ 20.0
4.5.0	Vice President of Operations	Bandanas	Sub-total for department.		ş -		Purchases	\$ 1,500.00		-3 20.0
4.5.1	 maybe look into changing into director of oper 						Office Supplies	\$ 150.00		
4.5.2	maybe look into changing into director of oper	Storage Space					Supplies	\$ 100.00		
4.5.3		Merchandise for Events					General Merchandise	\$ 300.00		
4.5.4		Expense Contingency					Expense Contingency	\$ 75.00		
		,,	Sub-total for department:		\$ -			\$ 2,125.00		-\$ 2,125.0
4.6.0	Directorship of Operations	GEER Store Space			Ŧ		Upkeep	\$ 100.00		+ -/
4.6.1							Purchases	\$ 200.00		
4.6.3		Point Of Sale Software					Subscription	\$ 1,500.00		
			Sub-total for department:		\$-			\$ 1,800.00		-\$ 1,800.0
4.7.0	Direcotrship of Merchandise	Costs Of Goods Sold		Clothing	\$ 27,500.00		Clothing	\$ 25,000.00		
4.7.1				Stationary	\$ -		Stationary	\$ -		
4.7.2				Engineering Pads	\$ 5,500.00		Engineering Pads	\$ 5,000.00		
4.7.4				Spirit Merchandise	\$ 5,500.00		Spirit Merchandise	\$ 150.00		
			Sub-total for department:		\$ 33,000.00		Spine Merchandise	\$ 30,150.00		\$ 2,850.0
				<u></u>						
			Portfolio Sub-Total	:	\$ 33,000.00			\$ 38,655.00		-\$ 5,655.0
				·		Office of Student Life				· · ·
			Portfolio Sub-Total:	:	\$ 65,438.00			\$ 38,443.92		\$ 26,994.0
						Office of Academic Services				
			Portfolio Sub-Total:	:	\$ 10,320.00			\$ 9,300.00		\$ 1,020.0
						Office of Communication				
			Portfolio Sub-Total:	:	\$-			\$ 3,514.30		-\$ 3,514.30
			Grand Total:	:	\$ 169,969.49			\$ 149,747.71		\$ 20,221.7

President Joey			REVENU	E			PROJECTED COST		
REFERENCE DEPARTM	ENT INITIATIVE/PROJECT/ENTITY	ITEM	AMOUNT	NOTES	ITEM	AMOUNT	NOTES	NET TOTAL	L
					Office of the President				
1.0.0	President of the ESS Elections				Campaign expenses- President	\$	60.00 Per section B.3.3.30, ESS Policy Manual February 11, 2019		
1.0.1					Campaign expenses- VP Internal	\$	40.00 Per section B.3.3.30, ESS Policy Manual February 11, 2019		
1.0.2					Campaign expenses- VP External	\$	40.00 Per section B.3.3.30, ESS Policy Manual February 11, 2019		
1.0.3					Campaign expenses- VP Finance	\$	40.00 Per section B.3.3.30, ESS Policy Manual February 11, 2019		
1.0.4					Campaign expenses- VP Academic	\$	40.00 Per section B.3.3.30, ESS Policy Manual February 11, 2019		
1.0.5					Campaign expenses- VP Student Life	e \$	40.00 Per section B.3.3.30, ESS Policy Manual February 11, 2019		
1.0.6					Campaign expenses- VP Communication	atio \$	40.00 Per section B.3.3.30, ESS Policy Manual February 11, 2019		
1.0.7					Campaign expenses - FAMF Referen	ıdur \$	75.00 Per Section B.3.3.31, ESS Policy Manual February 11, 2019		
1.0.8	Expense Contingency				Portfolio Expense Contingency	\$	500.00		
	Sub-total for department	:	\$	-		\$	875.00	-\$	875
1.1.0	Executive Assistant Board of Director Meetings				Catering	\$	400.00 4 BoD Meetings @ \$100 average		
1.1.1	Executive Meetings				Catering	\$	600.00 10 Meals @ \$60 average		
	Sub-total for department	:	\$	-		\$	1,000.00	-\$	1,00
1.2.0	Directorship of Artshow Artshow				Null	\$	- Artshow has their own account		
	Sub-total for department	:	\$	-		\$		\$	
1.3.0	Directorship of Sustainability Mug Share (operate in Winter 2021)	Remaining Funds	\$	500.00					
1.3.1					Mug Cleaning	\$	800.00 4 months - Based on Myer Horowitz cost for Mug Share washing for 1.5 months (2019/2020)		
1.3.2	Beeswax Wrap Livestream				Beeswax wraps	\$	160.00 8 packages @ \$20 - (price from 2019/2020)		
1.3.3					Parchment (Beeswax wraps)	\$	8.00 2 packages @ \$4 - (price from 2019/2020)		
1.3.4					Shipping (Beeswax wraps)	\$	175.00 25 parcels @ \$7 - Based on cost to ship up to 100g internationally with Canada Post		
1.3.5	Geer Guides				Supplies	\$	500.00 Vista print cose for 600 stickers		
1.3.6					Shipping	\$	600.00 200 letters @ \$3 Based on cost to ship up to 30g internationally with Canada Post		
1.3.7					Contingency	\$	500.00		
	Sub-total for department	:	\$	500.00		\$	2,743.00	-\$	2,24
	Portfolio Sub-Total	:	Ş	500.00		Ş	4,618.00	-\$	4,11

2.x.x Finance	Ethan				REVENUE			PROJECTED COST		
LINE REFERENCE	DEPARTMENT II	NITIATIVE/PROJECT/ENTITY	ITEM	AMOUNT	NOTES	ITEM	AMOUNT	NOTES	NET TOTAL	
					Office of Finance					
2.0.0	Vice President of Finance		Chemical Engineering Club	\$	1,125.59 Estimates based on 2019/2020 enrollment numbers	Chemical Engineering Club	\$	1,125.59 Estimates based on 2019/2020 enrollment numbers		
2.0.1			Civil Engineering Club	\$	1,868.42 Estimates based on 2019/2020 enrollment numbers	Civil Engineering Club	\$	1,868.42 Estimates based on 2019/2020 enrollment numbers		
2.0.2			Computer Engineering Club	\$	1,091.57 Estimates based on 2019/2020 enrollment numbers	Computer Engineering Club	\$	1,091.57 Estimates based on 2019/2020 enrollment numbers		
2.0.3			Electrical Engineering Club	\$	1,479.99 Estimates based on 2019/2020 enrollment numbers	Electrical Engineering Club	\$	1,479.99 Estimates based on 2019/2020 enrollment numbers		
2.0.4			Engineering Physics Club	\$	277.85 Estimates based on 2019/2020 enrollment numbers	Engineering Physics Club	\$	277.85 Estimates based on 2019/2020 enrollment numbers		
2.0.5			Material Engineering Club	\$	379.92 Estimates based on 2019/2020 enrollment numbers	Material Engineering Club	\$	379.92 Estimates based on 2019/2020 enrollment numbers		
2.0.6			Mechanical Engineering Club	\$	2,789.88 Estimates based on 2019/2020 enrollment numbers	Mechanical Engineering Club	\$	2,789.88 Estimates based on 2019/2020 enrollment numbers		
2.0.7			Mining Engineering Club	\$	354.40 Estimates based on 2019/2020 enrollment numbers	Mining Engineering Club	\$	354.40 Estimates based on 2019/2020 enrollment numbers		
2.0.8			Petroleum Engineering Club	\$	314.71 Estimates based on 2019/2020 enrollment numbers	Petroleum Engineering Club	\$	314.71 Estimates based on 2019/2020 enrollment numbers		
2.0.9			First Year Engineering Club	\$	3,439.15 Estimates based on 2019/2020 enrollment numbers	First Year Engineering Club	\$	3,439.15 Estimates based on 2019/2020 enrollment numbers		
2.0.10	E	xpense Contingency				Portfolio Expense Contingency	\$	750.00		
		Sub-total for department:		\$	13,121.49		\$	13,871.49	-\$	750.00
2.1.0	Directorship of Auditing And Finance A	Accounting Service				Fianncial statements	\$	3,100.00 Yearly financial review and bookkeeping		
2.1.1						Accounting services	\$	1,200.00 Accounting software subscription		
2.1.2	А	Accounting Software				Software	\$	360.00		
2.1.3	Ir	nsurance				Insurance Renewal/Change	\$	2,400.00 Organization insurance coverage		
		Sub-total for department:		\$	-		\$	7,060.00	-\$	7,060.00
2.2.0	Directorship of Funding E	ingineering Student Group Fund	FAMF Allocation 20/21	\$	16,340.00 Restricted Fund, inclusive of rollover	Grants	\$	16,340.00 Restricted Fund, inclusive of rollover		
2.2.1	E	ingineering Student Activity Fund	FAMF Allocation 20/21	\$	4,300.00 Restricted Fund, inclusive of rollover	Grants	\$	4,300.00 Restricted Fund, inclusive of rollover		
2.2.2	Ir	ntramural Sports Fund	FAMF Allocation 20/21	\$	- Restricted Fund, inclusive of rollover	Grants	\$	- Restricted Fund, inclusive of rollover		
2.2.3	E	ngineering Student Public Good Fund	FAMF Allocation 20/21	\$	- Restricted Fund, inclusive of rollover	Grants	\$	 Restricted Fund, inclusive of rollover 		
2.2.4	F	und promotion				Advertisement	\$	50.00		
2.2.5	F	unding Committee Meeting Meals And Material				Food And Material	\$	150.00		
-		Sub-total for department:		\$	20,640.00		\$	20,840.00	-\$	200.00
									•	
		Portfolio Sub-Total:		Ś	33,761.49		\$	41,771.49	-\$	8,010.00

3.x.x External	Andrea and Tyler				REVENUE			PROJECTED COST	
LINE REFERENCE	DEPARTMENT	INITIATIVE/PROJECT/ENTITY	ITEM	AMOUNT	NOTES	ITEM	AMOUNT	NOTES	NET TOTAL
					Office Of External Relations				
3.0.0	Vice President of External	FAMF Allocation	FAMF Allocation 19/20	\$	8,600.00 Estimates based on 2019/2020 enrollment numbers				
3.0.1		WESST				WESST General membership Fee	e \$	1,125.00	
3.0.2		AGMR				AGMR Delegate Fees	\$	350.00	
3.0.3						AGMR Delegate Expense Contin	€\$	450.00	
3.0.4		Conference				Delegate fees	\$	1,000.00	
		Sub-total for dep	partment:	\$	8,600.00		\$	2,925.00	\$ 5,675.
3.1.0	Directorship of Career Fair	Career Fair (Online format)	Booth Sales	\$	12,250.00	Hosting Platform	\$	600.00	
3.1.1						Contingency	\$	150.00	
		Sub-total for dep	partment:	\$	12,250.00		\$	750.00	\$ 11,500.
3.2.0	Directorship of Sponsorship	Sponsorship	Sponsorship	\$	2,500.00	Hospitality	\$	200.00	
3.2.1						Printing	\$	30.00	
		Sub-total for dep	partment:	\$	2,500.00		\$	230.00	\$ 2,270.
3.3.0	st Year & Transfer Student Relation	ons First Year Retrea	t (Online)			Interactive Online Game Service	e \$	40.00	
3.3.1						Prizes	\$	500.00 Ski tickets too	
3.3.2		Bondi	ng Nights			Venue	\$	200.00	
3.3.3						Food	\$	500.00	
3.3.4		First Year	Elections			Contingency	\$	100.00	
		Sub-total for dep	partment:	\$			\$	1,340.00	-\$ 1,340.0
3.4.0	Directorship of Competition	UAEC				Materials For Design Competitio	o⊧\$	40.00	
3.4.1						Catering	\$	850.00	
3.4.2						APEGA Representative Hospitali	it \$	160.00	
		Sub-total for dep	partment:	\$			\$	1,050.00	-\$ 1,050.0
3.5.0	Directorship of Handbooks	Handbooks	Advertisment	Ş	3,600.00 Per section E.3.2.1, ESS Policy Manual February 11, 202	2			
3.5.1						Printing	\$	7,000.00 Per section E.3, ESS Policy Manual February 11, 2022	
3.5.2						Expense Contingency	\$	150.00	
		Sub-total for dep	partment:	\$	3,600.00		\$	7,150.00	-\$ 3,550.0
		Portfolio S	Sub-Total:	Ş	26,950.00		\$	13,445.00	\$ 13,505.0

x.x Internal	Rachel and Akhil	1		REVENUE						TED COST		
VE REFERENCE	DEPARTMENT	INITIATIVE/PROJECT/ENTITY	ITEM		NOTES	5 I	TEM	AMOUNT		NOTES	NET TOTAL	
					Office of In	iternal						
0.0	Vice President of Internal Relations	Volunteer Appreciation				E	events - General Volunteer	\$	2,000.00			
0.1		I					Nominated Awards	\$	400.00			
).2		Teleconferencing					oom Subscriptions	\$		1 Host for 4 months (\$80) + 2 for 8 months (\$320) + Incidentals		
0.3		Expense Contingency					Portfolio Expense contingency	\$	750.00		L	
		Sub-total for department:		\$	-			\$	3,610.00		-\$	3,610.00
0	Directorship of Recruitment	Recruitment					Contingency	\$	100.00			
		Sub-total for department:		\$	-			\$	100.00		-\$	100.00
.0	Directorship of Human Resources	Conflic Resolution					Conflict Resolution	\$	50.00			
		Sub-total for department:		\$	-			\$	50.00		-\$	50.00
8.0	Directorship of Transition	ESS Transition Retreat				F	Retreat Catering	\$	400.00		1	
3.1		I				c.	Dinner for Executives	\$	350.00			
3.2						1	Materials	\$	50.00			
		Sub-total for department:		\$	-			\$	800.00		-\$	800.00
.0	Directorship of Archives	i				0	Contingency	\$	20.00			
-	;	Sub-total for department:		\$	-			\$	20.00		-\$	20.00
.0	Vice President of Operations	Bandanas	1			F	Purchases	\$	1,500.00		1	
.1	^ maybe look into changing into director of operation	n Office Space				0	Office Supplies	\$	150.00			
.2		Storage Space				2	Supplies	\$	100.00			
.3		Merchandise for Events				0	General Merchandise	\$	300.00			
.4		Expense Contingency				E	xpense Contingency	\$	75.00			
		Sub-total for department:		\$	-			\$	2,125.00		-\$	2,125.00
.0	Directorship of Operations	GEER Store Space				l	Jpkeep	\$	100.00			
.1						ŧ	Purchases	\$	200.00			
.3		Point Of Sale Software				5	Subscription	\$	1,500.00			
		Sub-total for department:		\$	-			\$	1,800.00		-\$	1,800.00
7.0	Direcotrship of Merchandise	Costs Of Goods Sold	Clothing	\$	27,500.00	0	Clothing	\$	25,000.00			
.1			Stationary	\$	-	9	itationary	\$	-			
.2			Engineering Pads	\$	5,500.00	E	Ingineering Pads	\$	5,000.00			
.4			Spirit Merchandise			2	pirit Merchandise	\$	150.00			
		Sub-total for department:		\$	33,000.00			\$	30,150.00		\$	2,850.00
		Portfolio Sub-Total:		\$	33,000.00			\$	38,655.00		-\$	5,655.00

5.x.x Student Life	Annette and Daniel			REVENU				PROJECTED COST		
LINE REFERENCE	DEPARTMENT	INITIATIVE/PROJECT/ENTITY	ITEM	AMOUNT	NOTES	ITEM	AM	IOUNT NOTES		NET TOTAL
					Office of Student Life		<u> </u>		_	
5.0.0	Vice President of Student Life					Portfolio Contingency		750.00		
		Sub-total for department		\$ -			\$	750.00		-\$ 750.00
5.1.0	Director of GEER Week	FAMF Allocation	FAMF Allocation 20/21		Estimates based on 2019/2020 enrollment numbers					
5.1.1		Engg Ball	FAMF Allocation 20/21	\$ 12,900.00	Estimates based on 2019/2020 enrollment numbers	Venue Rental		1,500.00 Lister Field, Main Quad		
5.1.2						Catering			.7000	
5.1.3			Liquor Sales	\$ 4,500.00		Liquor		3,000.00		
5.1.4			Ticket Sales	\$ 2,888.00	19/20 * 0.5	Insurance	\$	156.00 From GEER Week 78		
5.1.5						Decoration	\$	150.00		
5.1.6						Lighting	\$	50.00		
5.1.7						DJ	\$	1,000.00		
5.1.8		Battle of the Bands	Ticket Sales	\$ 4,200.00	19/20	Venue Rental		Was \$0 at Midway		
5.1.9						Insurance	\$	630.00		
5.1.10						Instrument Rentals		1,500.00		
5.1.11		Closing Party				Slime	\$	200.00		
5.1.12						Tarps	\$	50.00		
5.1.13						Moniters	\$ \$	50.00		
5.1.14		Conversional Users				Dunk Tanks	\$ \$	1,000.00 2 x 350 + taxes, chlorine and incidentals 50.00		
5.1.15		Scavenger Hunt				Printing				
5.1.16 5.1.17		Movie Night AYSTAFY				Incedentals Incedentals	\$ \$	100.00 100.00 Online event		
5.1.18		Debate				Supplies	ş	100.00		
5.1.19		Biking Challange				Incidentals	\$	100.00		
5.1.20		Godiva				Incidentals	ŝ	100.00		
5.1.21		General Expenses				Lighting	Ş	80.00		
5.1.22		General Expenses				Green Screen	\$	100.00		
5.1.23						Video	Ş	250.00		
5.1.25		Sub-total for department	•	\$ 43,838.00	1	Video		12,766.00	-	\$ 31,072.00
5.2.0	Directorship of Sporting Events	· · · · ·	Voucher Sales	\$ 21,600.00		Voucher Purchaes		20,247.92		+
5.2.1	Directorship of Sporting Events	Sin Vouener Flogram	voucher bales	Ç 21,000.00		Advertising	\$	25.00		
5.2.2		Dodgeball Program				Venue Rental	\$	200.00		
5.2.3		bodgeban rogram				Insurance	Ś	150.00		
		Sub-total for department	:	\$ 21,600.00)		\$	20,622.92		\$ 977.08
5.3.0	Directorship of Philantropy	Pi Throw				Supplies	\$	50.00		
5.3.1						Advertising/Printing	\$	25.00		
5.3.2		Headshave				Merchandise	\$	200.00		
5.3.4						Prizes	\$	400.00 Stickers/prize for donating		
5.3.5						Advertising/Printing	\$	25.00		
5.3.7		Candy Grams				Supplies	\$	50.00 Candy/Cards		
5.3.8						Advertising/Printing	\$	25.00		
		Sub-total for department		\$ -			\$	775.00		-\$ 775.00
5.4.0	Director of Social Events	Drive in Movie				Service		3,000.00		
5.4.1						Venue Rental	Ş	150.00		
5.4.2						Advertising/Printing	\$	30.00 FB Ads		
5.4.3						PPE	\$	300.00		
5.4.4		Secret Santa				Advertising/Printing	\$	50.00		
b-total for departme	nt:			\$ -			\$	3,530.00		-\$ 3,530.00
			1							
		Portfolio Sub-Total	:	\$ 65,438.00			\$	38,443.92		\$ 26,9

REFERENCE	Adrian and Amlan DEPARTMENT	INITIATIVE/PROJECT/ENTITY	ITEM	AMOUNT	REVENUE NOTES	ITEM	PROJECTED COST AMOUNT	NOTES	NET TOTAL	
EFERENCE	DEPARTMENT	INITIATIVE/PROJECT/ENTITY	ITEM	AMOUNI		TEM ce of Academic Services	AMOUNI	NUTES	NETIDIAL	
			1		Uffic				1	
	Vice President of Academic Relations	Expense Contingency				Portfolio expense contingency	\$ \$	100.00 100.00		
		Academic Support Fee Campaign				Survey Rewards, Advertising, etc.	+			
		Sub-total for department		\$			\$	200.00	-\$	20
	Directorship of Health And Wellness	General Student Body Wellness	FAMF Allocation 20/21	\$	10,320.00 Estimates based on 2019/2020 enrollment numbers					
		Running Program				First aid kit 1 x \$32.99 + Electrolytes for crampings 2 x \$10	\$	60.00		
						Snacks for after running sessions 5 x \$50	\$	250.00		
						Incentive for running (Geer Store Merch) 2 x \$100	s	200.00 "In person: Board games will be purchased and can be obtained from		
								the Geer Store		
1		Board Game Program				Various board games	\$	200.00 Online: Games will be purchased in online form "		
						Items to protect the games (Clear tape)	\$	20.00		
		Mental Health Training Courses				Catering for events and workshops (5 pizzas/event x 5 events)	\$	570.00		
			1			Gifts for presenters	ş	200.00		
		CPR/Sexual Assualt Training Workshops	1			Training	ş	1,000.00		
						Gift for presenter	\$	100.00		
		Sub-total for department	E	\$	10,320.00		\$	2,600.00	5	7,72
	Directorship of Academics	Fall Study Buddies and Kick-Off Event	1			5 x \$25.00 gift incentives	\$	125.00 Money will go to incentives for participation		
		Fall Study Buddies and Kick-Off Event				1 x honorarium for guest workshop lead	\$	25.00		
		Winter Study Buddies and Kick-Off Event	1			5 x Domino's pizzas	\$	125.00 Money will go to pizza and cutlery.		
		Winter Study Buddies and Kick-Off Event				1 x honorarium for guest workshop lead	\$	25.00		
		Fall Mentorship Program and Kick-Off Event				5 x \$25.00 gift incentives	\$	125.00 Money will go to incentives for participation.		
		Fall Mentorship Program and Kick-Off Event				1 x honorarium for guest workshop lead	\$	25.00		
		Fall Mentorship Program Follow Up Events				4 x \$25.00 gift incentives	\$	100.00 Money will go to incentives for participation.		
		Winter Mentorship Program Kick-Off Event				5 x Domino's pizzas	\$	100.00 Money will go to pizza and cutlery.		
		Winter Mentorship Program Kick-Off Event				1 x honorarium for guest workshop lead	\$	25.00		
		Winter Mentorship Program Follow Up Events				4 x \$25.00 gift incentives	\$	100.00 Money will go to incentives for participation		
D		PASS Services				1 x \$25.00 gift card draw for a PASS tutor at the end of Winter semester	\$	25.00		
L		USRI's Tabling				Costco bulk snacks, popcorn kernels, industrial salt, paper towels, gloves and bags	\$	200.00 \$100.00 per semester. Money to go to incentives for participation for fall (online) an	towards snacks, etc for winte	∴er (in-
2		What is your name? (required to be eligible for	rt			4 x \$25.00 gift incentives for a survey at the Spring/Summer semester	\$	100.00		
3		Academic Survey				4 x \$25.00 gift incentives for a survey at the end of Fall semester	\$	100.00		
		Mailing Fees				Stamps and envelopes	\$	50.00 To deliver incentives to participants.		
		Sub-total for department	b	\$	-		\$	1,250.00	-\$	1,25
	Directorship of Professional Development	Alumni/Professional Talks Fall				3 x \$100 in incentived and gifts for presenters	\$	300.00		
		Alumni/Professional Talks Winter				3 x \$100 in incentived and gifts for presenters	\$	300.00		
			1			3 x \$150 in catering (ONLY IF WINTER 2020 IN PERSON)	\$	450.00		
		Excel Workshops (Fall, Online)	1			Instructor Fees (9 hrs)	\$	1,000.00		
			1			Survey Incentives/Prizes	\$	100.00		
		Additional Workshop (Winter, Topic TBD)				Instructor Fees (9 hrs)	\$	1,000.00		
,			1			Survey Incentives/Prizes	\$	100.00		
						Catering (3 classes x \$130) (ONLY IF WINTER 2020 IN PERSON)	\$	400.00		
		Sub-total for department	8	\$			\$	3,650.00	-\$	3,65
	Directorship	Public Speaking Program	1			Opening Ceremony (Snacks, Decorations)	ş	300.00		
						Expense Contingency	\$	1,000.00		
1			1			Beverages (Coffee, Tea, etc.)	s	300.00		
		Sub-total for department	t	\$	-		\$	1,600.00	-\$	1,60
		Portfolio Sub-Total	. 1	\$	10,320.00		ŝ	9.300.00	1.	1,02

7.x.x Communication	Delaney and Elizabeth		REVENUE				1				
LINE REFERENCE	DEPARTMENT	INITIATIVE/PROJECT/ENTITY	ITEM	AMOUNT	NOTES		ITEM	AMOUNT	NOTES	NET TOTAL	
					Office of Communicat	ition					
6.0.0	Vice President of Communications	Design					Adobe Suite	\$	354.15		
6.0.1		Expense Contingency					Portfolio Expense Contingency	\$	600.00		
		Sub-total for department	e	\$	-			\$	954.15	-\$	954.15
6.1.0	Directorship of Photography	Contingency					Contingency	\$	500.00		
		Sub-total for department	e:	\$	-			\$	500.00	-\$	500.00
6.2.0	Directorship of Outreach	Social Media		-			Social Media Advertising	\$	500.00		
6.2.1							Online Resources	\$	500.00		
		Sub-total for department	c	\$	-			\$	1,000.00	-\$	1,000.00
6.3.0	Directorship of IT	Website					Squarespace Subscription	\$	216.00 Annual subscription cost		
6.3.1							Domain	\$	40.00 Registration and protection		
							Website Resources	\$	50.00		
6.3.2							Division Expense Contingency	\$	200.00		
		Sub-total for department	<i>c</i> :	\$	-			\$	506.00	-\$	506.00
6.4.0	Directorship of Branding	General Organization Branding					Branding	\$	200.00		
							Adobe Suite	\$	354.15		
		Sub-total for department	<i>c</i> :	\$	-			\$	554.15	-\$	554.15
6.5.1	Directorship of Publications	Bridge Publications	FAMF Allocation 20/21	\$	- Estimates based	on 2019/2020 enrollment numb	Bridge Publications	\$	-		
		Sub-total for department	t:	\$	-			\$	-	\$	-
		Portfolio Sub-Total	d:	Ś				Ś	3,514.30	-\$	3,514.3

Fall 2020/WInter 2021 (Post Reallocation)		86000			2019/2020 Enrollment num	bers		\$13,121.49
Intramural sports fund	\$	-	0.00%	\$0.00	chemical	397	8.58%	\$1,125.59
Engineering public good fund	\$	-	0.00%	\$0.00	civil	659	14.24%	\$1,868.42
Discipline clubs	\$	1.65	16.50%	\$14,190.00	comp E	385	8.32%	\$1,091.57
Engineering student group	\$	1.90	19.00%	\$16,340.00	electrical	522	11.28%	\$1,479.99
Engineering student activities	\$	0.50	5.00%	\$4,300.00	en ph	98	2.12%	\$277.85
Conference and competition	\$	1.00	10.00%	\$8,600.00	materials	134	2.90%	\$379.92
Engineering handbook	\$	-	0.00%	\$0.00	mechanical	984	21.26%	\$2,789.88
GEER week	\$	2.25	22.50%	\$19,350.00	mining	125	2.70%	\$354.40
Spring formal	\$	1.50	15.00%	\$12,900.00	pet e	111	2.40%	\$314.71
Health and wellness	\$	1.20	12.00%	\$10,320.00	qualifying	1213	26.21%	\$3,439.15
Engineering carnival	\$	-	0.00%	\$0.00		4628	100.00%	\$13,121.49
bridge	\$	-	0.00%	\$0.00				
	\$	10.00	100.00%	\$86,000.00				

Winter 2019		24428		
Intramural Sports fund	\$	0.10	1.43%	\$348.97
Bridge	\$	0.15	2.14%	\$523.46
Engineering carnival	\$	0.15	2.14%	\$523.46
Health and Wellness services	\$	0.25	3.57%	\$872.44
Spring Formal	\$	0.30	4.29%	\$1,046.91
Bandanas	\$	0.40	5.71%	\$1,395.89
Geer Week	\$	0.50	7.14%	\$1,744.86
Engineering handbook	\$	0.65	9.29%	\$2,268.31
Discipline Clubs	\$	1.00	14.29%	\$3 <i>,</i> 489.71
Student group funds	\$	1.00	14.29%	\$3,489.71
Engineering student activities fund	\$	1.00	14.29%	\$3 <i>,</i> 489.71
Conference and competition	\$	1.50	21.43%	\$5,234.57
	\$	7.00	100.00%	\$24,428.00
Fall 2019/Winter 2020	777	54.28571		
Intramural sports fund	\$	0.10	1.00%	\$777.54
Engineering public good fund	\$	0.50	5.00%	\$3,887.71
Discipline clubs	\$	1.40	14.00%	\$10,885.60
Engineering student group	\$	1.90	19.00%	\$14,773.31
Engineering student activities	\$	1.90	19.00%	\$14,773.31
Conference and competition	\$	1.50	15.00%	\$11,663.14
Engineering handbook	\$	0.75	7.50%	\$5 <i>,</i> 831.57
GEER week	\$	1.00	10.00%	\$7,775.43
Spring formal	\$	0.30	3.00%	\$2,332.63
Health and wellness	\$	0.30	3.00%	\$2,332.63
Engineering carnival	\$	0.20	2.00%	\$1,555.09
bridge	\$	0.15	1.50%	\$1,166.31
	\$	10.00	100.00%	\$77,754.27
Fall 2020/WInter 2021		24.16227		
Intramural sports fund	\$	0.10	1.00%	\$795.24
Engineering public good fund	\$	0.50	5.00%	\$3,976.21
	~	4 4 4 4	4 4 0 0 0 1	644 422 20

\$

Discipline clubs

1.40 14.00% \$11,133.38

2018/2019 E	nrollme	nt number	\$4,285.71
chemical	436	9.64%	\$412.94
civil	663	14.65%	\$627.94
comp E	298	6.59%	\$282.24
electrical	500	11.05%	\$473.56
en ph	94	2.08%	\$89.03
materials	110	2.43%	\$104.18
mechanica	996	22.01%	\$943.33
mining	111	2.45%	\$105.13
pet e	122	2.70%	\$115.55
qualifying	1195	26.41%	\$1,131.81
	4525	100.00%	\$4,285.71

2010/2010 5.			610 00F CO
2018/2019 Er	irolime	nt number	\$10,885.60
chemical	436	9.64%	\$1,048.87
civil	663	14.65%	\$1,594.95
comp E	298	6.59%	\$716.89
electrical	500	11.05%	\$1,202.83
en ph	94	2.08%	\$226.13
materials	110	2.43%	\$264.62
mechanica	996	22.01%	\$2,396.03
mining	111	2.45%	\$267.03
pet e	122	2.70%	\$293.49
qualifying	1195	26.41%	\$2,874.76
	4525	100.00%	\$10,885.60

20	2019/2020 Enrollment number			\$11,133.38
ch	nemical	397	8.58%	\$955.05
ci	vil	659	14.24%	\$1,585.33
co	omp E	385	8.32%	\$926.18

Engineering student group	\$	1.90	19.00%	\$15,109.59	electrical 522	11.28%	\$1,255.75
Engineering student activities	\$	1.90	19.00%	\$15,109.59	en ph 98	2.12%	\$235.75
Conference and competition	\$	1.50	15.00%	\$11,928.62	materials 134	2.90%	\$322.36
Engineering handbook	\$	0.75	7.50%	\$5,964.31	mechanica 984	21.26%	\$2,367.17
GEER week	\$	1.00	10.00%	\$7,952.42	mining 125	2.70%	\$300.71
Spring formal	\$	0.30	3.00%	\$2,385.72	pet e 111	2.40%	\$267.03
Health and wellness	\$	0.30	3.00%	\$2,385.72	qualifying 1213	26.21%	\$2,918.06
Engineering carnival	\$	0.20	2.00%	\$1,590.48	4628	100.00%	\$11,133.38
bridge	\$	0.15	1.50%	\$1,192.86			
	\$	10.00	100.00%	\$79,524.16			
Fall 2020/WInter 2021 (Post Reallocation)	795	24.16227			2019/2020 Enrollm	ent number	\$13,121.49
Intramural sports fund	\$	-	0.00%	\$0.00	chemical 397	8.58%	\$1,125.59
Engineering public good fund	\$	-	0.00%	\$0.00	civil 659	14.24%	\$1,868.42
Discipline clubs	\$	1.65	16.50%	\$13,121.49	comp E 385	8.32%	\$1,091.57
Engineering student group	\$	1.90	19.00%	\$15,109.59	electrical 522	11.28%	\$1,479.99
Engineering student activities	\$	0.50	5.00%	\$3,976.21	en ph 98	2.12%	\$277.85
Conference and competition	\$	1.00	10.00%	\$7,952.42	materials 134	2.90%	\$379.92
Engineering handbook	\$	-	0.00%	\$0.00	mechanica 984	21.26%	\$2,789.88
GEER week	\$	2.25	22.50%	\$17,892.94	mining 125	2.70%	\$354.40
Spring formal	\$	1.50	15.00%	\$11,928.62	pet e 111	2.40%	\$314.71
Health and wellness	\$	1.20	12.00%	\$9,542.90	qualifying 1213	26.21%	\$3,439.15
Engineering carnival	\$	-	0.00%	\$0.00	4628	100.00%	\$13,121.49
bridge	\$	-	0.00%	\$0.00			
	\$	10.00	100.00%	\$ 79,524.16			

UASU Students' Council Agenda Submission Form

Council Meeting Date	Tuesday, December 5, 2023
Meeting Schedule	
Submitter	Michael Griffiths
Email Address	michael.griffiths@su.ualberta.ca
Type of Item Submission	Presentation
Is this a Consent Agenda item?	No

Approval/Discussion Items

Strategic Plan

Calls for Nominations

Council Committees and Boards

Written Nominations

Information Items

Presentations

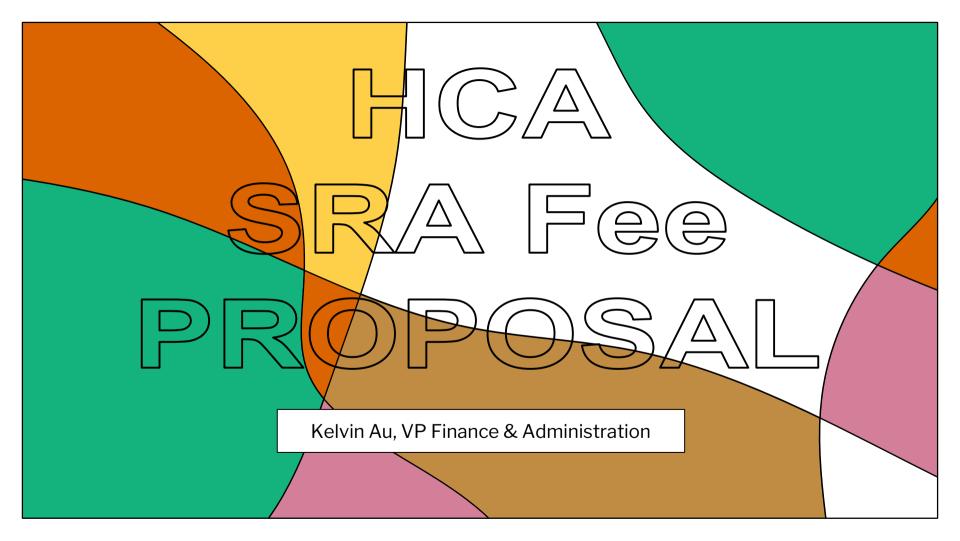
Motion	Griffiths/Fotang move to allow the HCA to present on their 2023-24 FAMF proposal
Mover	Griffiths
Seconder	Fotang
Presenter	Au
Should this Presentation Occur in a Closed Session?	No
Office/Committee Responsible	Hub Community Association

Abstract

HCA's FAMF presentation



Written Questions



Presentation Goals

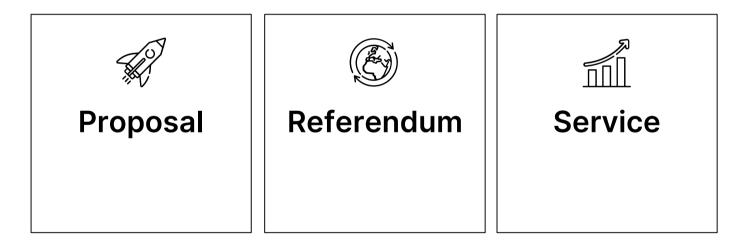
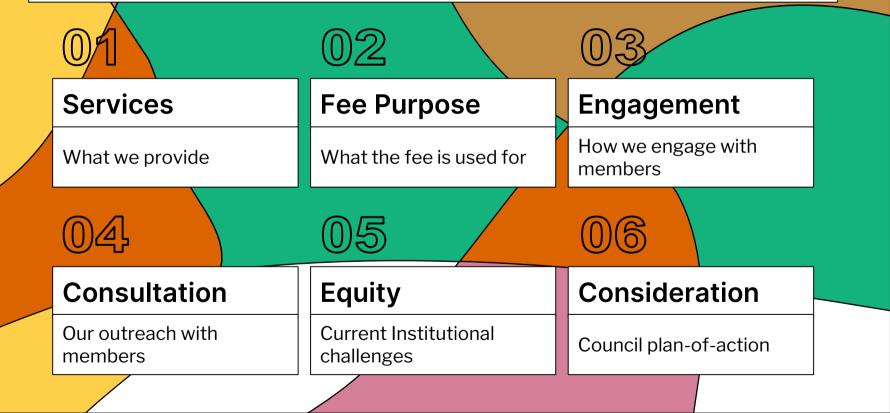
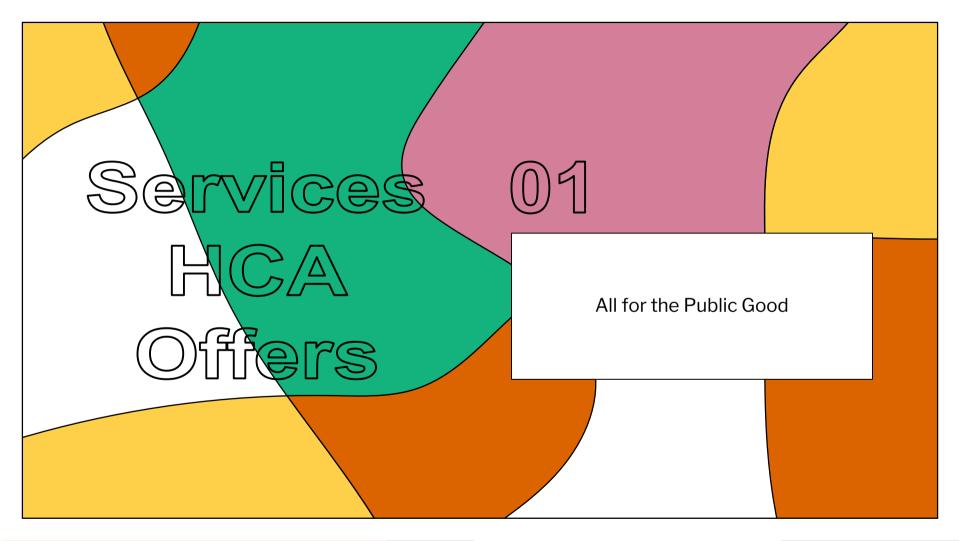


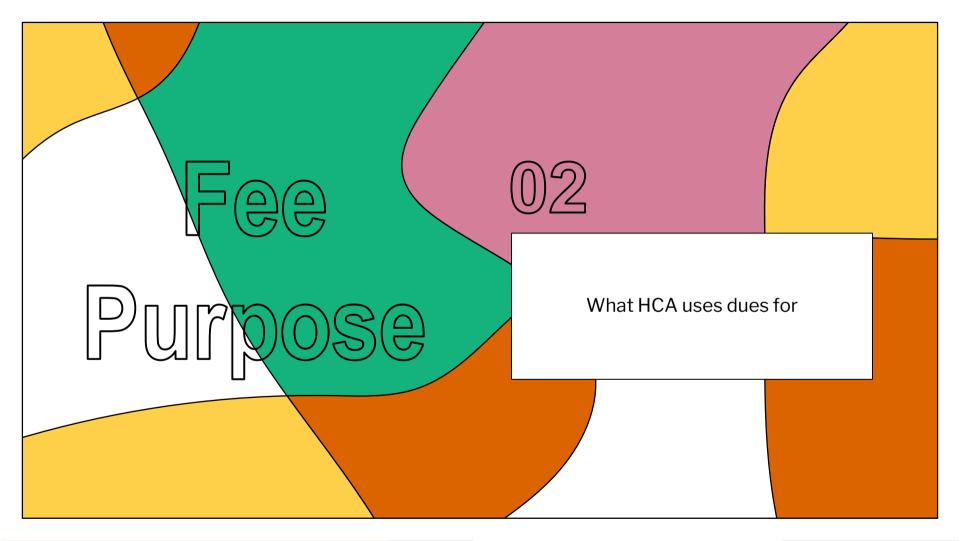
TABLE OF CONTENTS





WHAT WE ARE WORKING ON





Fee Nitty-Gritty

- •Fee is \$45 per resident per year
- •Paid by all Hub Residents
- •Able to be Opt-out
- Collected by Registrar
- •Currently making up 100% of revenue
- •Have done bottle drives in the past for alternate revenue

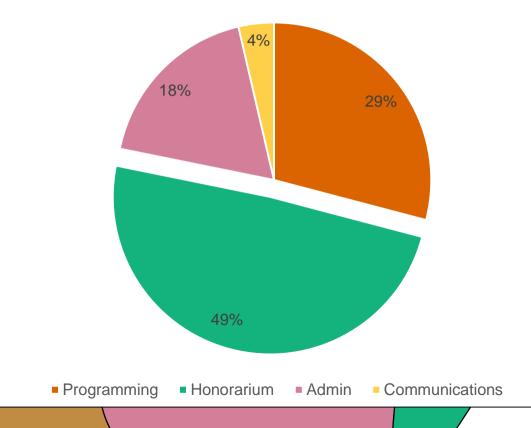
Finanical Control

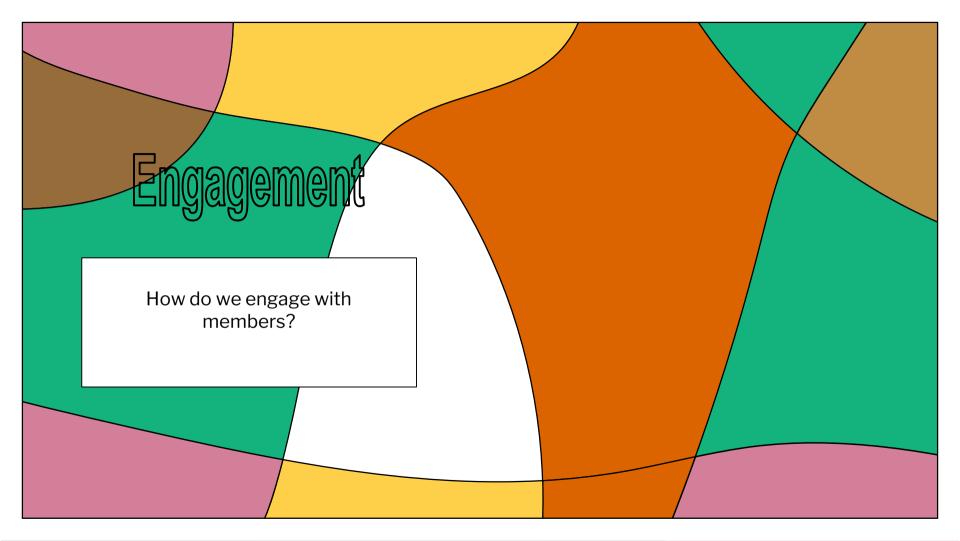
Two Exec Signing

For all issued cheques

Financial Reporting AGM and via Email

AVERAGE MONTHLY EXPENSES





OUR GOALS

Vault Refurbishment Repairing & Organizing Equipment – Using RIF



Advocacy

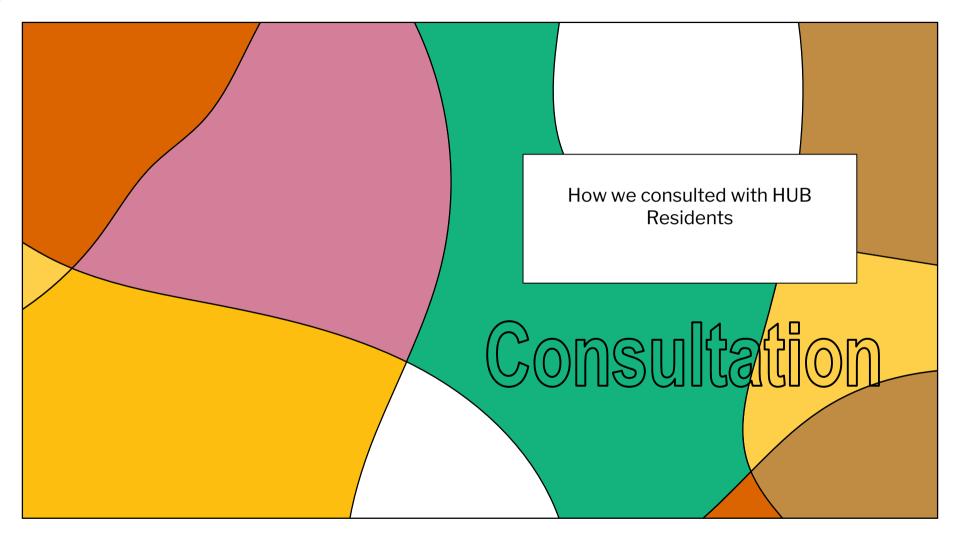


Attending RAC

Programming

Organzing events



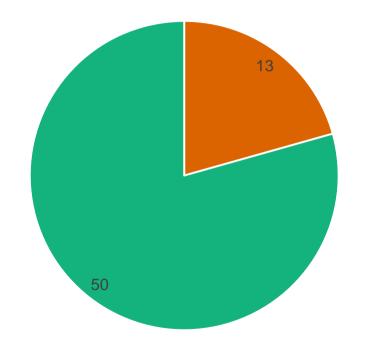


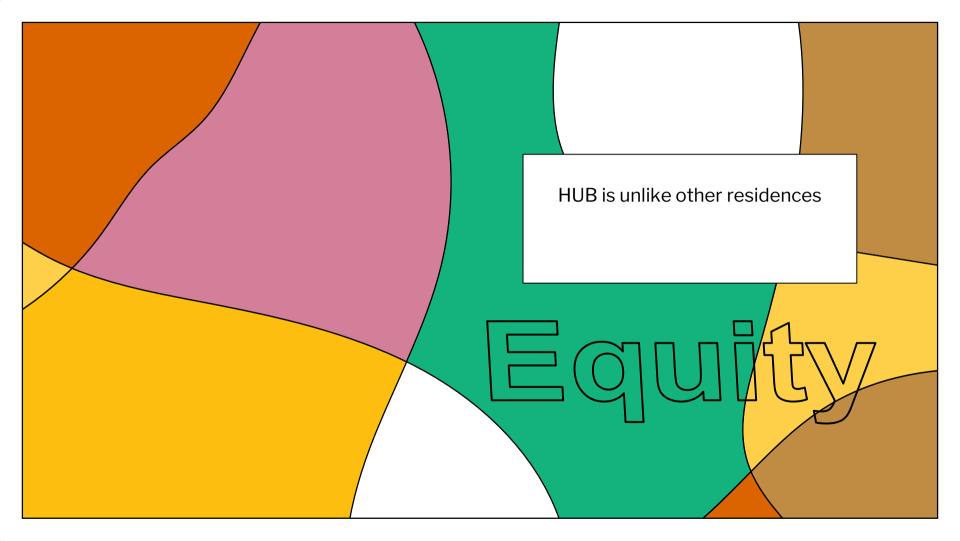
PREDICTED RESULTS

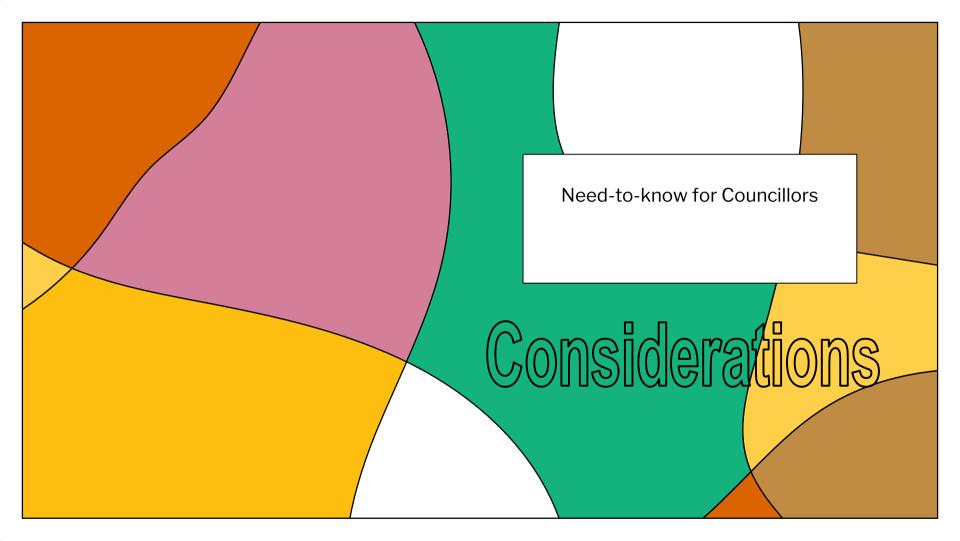


Oppose

the HCA Fee







Proposal

- No change to current fee structure
- Renewal of \$45 Fee/year for a period of 5 years 2024-2029
- Charged to each Hub Resident in September
- Resident able to opt-out

Alternatives

- HCA organizes the Vault, Gym, Piano and Study Room
- Recruitment of Execs a big problem
- No real alternatives if organization ceases to exist
- Ancillary Services must be self-funded
- Rent increase?



Do you have any questions?

 \bigcirc

kkau@ualberta.ca

CREDITS: This presentation template was created by Slidesgo, including icons by Flaticon, and infographics & images by Freepik



Please keep this slide for attribution

UASU Students' Council Agenda Submission Form

Council Meeting Date	Tuesday, December 5, 2023
Meeting Schedule	
Submitter	Michael Griffiths
Email Address	michael.griffiths@su.ualberta.ca
Type of Item Submission	Presentation
Is this a Consent Agenda item?	No

Approval/Discussion Items

Strategic Plan

Calls for Nominations

Council Committees and Boards

Written Nominations

Information Items

Presentations

Motion	Griffiths/Fotang move to allow the ISU to present on their 2023/24 DFU renewal	
Mover	Griffiths	
Seconder	Fotang	
Presenter	Moyan	
Should this Presentation Occur in a Closed Session?	No	
Office/Committee Responsible	Indigenous Students' Union	

Abstract

A presentation by the Indigenous Students' Union on the renewal of their existing Dedicated Fee Unit



Written Questions

Is there anything else that you would like to include?

no slides for the ISU, they will present using their report, so we can pull that up during the presentation



Indigenous Students' Union Dedicated Fee Unit Proposal

2023/2024 Academic Year

We would like to acknowledge that we are located in (amiskwacîwâskahikan) on Treaty 6 Territory, the traditional lands of First Nations and the homeland of the Métis nation. Specifically, we respectfully acknowledge that the University is located on unlawfully stolen and unceded Papaschase Cree territory.

TABLE OF CONTENTS

Introduction	
What is the Indigenous Students' Union (ISU)?	2
What is a Dedicated Fee Unit (DFU)?	3
DFU Proposal	
Executive Summary	3
DFU Question	4
DFU Platform Points	
1. Cultural Supports & Events	5
2. Education	5
3. Awards & Scholarships	6
4. Childcare Subsidy	7
5. Operational Costs	7

Introduction

What is the Indigenous Students' Union?

Originally called the Native Student Club, and previously the Aboriginal Student Council (ASC) The Indigenous Students' Union (hereafter, "ISU") was established in the 1990s to foster and empower the growing number of First Nation, Metis, and Inuit (FNMI) students attending the University of Alberta. Since then, ISU has continued to represent and advocate for FNMI Students. The goal of ISU is to improve the lives and studies of FNMI students and foster healthy relationships both inside and outside of the Indigenous community. ISU seeks to create a safe and welcoming space to reaffirm and foster balance in spiritual, mental, physical, and emotional health by promoting culture, politics, academics, athletics, and other interpersonal interests.

The Executives of ISU are an all-Indigenous group of students who are passionate about Indigenous student representation and community on Campus. Currently, the Executive is made up of

Malijha Moyan, President. Elizah McColl, Vice President Internal/External Victor Olsen, Vice President Consultation & Engagement Sophie Martel, Vice President Operations

ISU proudly acts as a facilitator at the University, offering a number of cultural events for both Indigenous and non-Indigenous students throughout the year. The ISU provides a safe space at 2-20 North Power Plant for students to study, grab a snack, make friends, and socialize. In addition, ISU plays a strong role in advocating for Indigenous students to both the University administration and the Students' Union.

What is a Dedicated Fee Unit?

According to the Students' Union Bylaw 6100 ("A Bylaw Respecting Dedicated Fee Units), a Dedicated Fee Unit (hereafter, "DFU"):

Refer[*s*] to any entity that collects fees from students through the Students' Union for the purposes of covering operating costs or providing grants under this bylaw.

Currently, 10 DFUs are being collected through the Students' Union, ranging from \$0.93 to \$28.01 per term. DFUs are only collected and paid by undergraduate students; some are opt-outable, and others are not. For a proposed fee to become a DFU, it must pass a referendum.

Those third-party organizations (e.g., the Alberta Public Interest Research Group) to which funds are dispersed are under strict financial oversight.

DFU Platform

Executive Summary

Throughout its history, ISU has continued to advocate for the needs of Indigenous students at the University of Alberta, as well as provide opportunities for Indigenous and non-Indigenous students alike to participate in cultural activities. Funds from the DFU will be divided among five (6) key areas:

- (1) Cultural supports and events;
- (2) Education;
- (3) Aboriginal awards;
- (4) Childcare subsidy;
- (5) Housing Subsidy; and
- (6) Operational costs.

According to the 2017/18 University of Alberta Annual Report on Undergraduate Enrolment, 31,764 undergraduate students are enrolled at the University of Alberta. Of those 31,764, 29,533 are classified as full-time students, while 2,231 are part-time. Without taking opt-outs into account, the creation of a one (1) dollar DFU would generate a total of \$91,945.50.

As a not-for-profit organization, all money generated by the DFU would go directly back to students

DFU Question

The following question will be posed to students by referendum, during the Students' Union election in March:

The mandate of the Indigenous Students' Union (ISU) is to improve the lives of Indigenous students at the University of Alberta and foster healthy relationships within and outside the Indigenous student community. ISU seeks to create a safe and welcoming space for Indigenous students that fosters balance in spiritual, mental, physical, and emotional health through cultural opportunities, political advocacy, academics, athletics, and other interests.

Proposed Funding Areas:

- Increased cultural support and events, including First Nations, Metis, and Inuit ceremonies,
- Operational costs, including upkeep of ISU facilities,
- Indigenous-specific academic and community-based awards,
- Subsidization of childcare for University of Alberta students who parent,
- Subsidization of housing for University of Alberta Indigenous students who cannot afford rent,
- Increasing opportunities for non-Indigenous students to learn about First Nations, Metis, and Inuit history,

• Increased partnership with internal and external groups to create Indigenous-led events at the University of Alberta,

Proposed Fee Conditions:

• The fee will be one dollar (\$1.00) per trimester per student, to be assessed to students enrolled in classes that semester, including the summer/spring

trimester.

- Students may opt-out of paying the fee,
- The fee will apply to off-campus students.
 - The fee will be indexed to inflation

Do you support the creation of a Dedicated Fee for the Indigenous Students' Union?

DFU Platform Points

1. Cultural Supports & Events

Since its inception, ISU has been grounded in culture and traditional ceremonies. These strong foundations have allowed us to facilitate student access to cultural events and teachings, such as pipe ceremonies, tobacco tie teachings, smudging ceremonies, fasting teachings, and many more throughout the years.

For our **Aboriginal members**, access to culturally-based support and programming is essential for ensuring a safe university environment. Culture is a fundamental part of health and healing, and the DFU will allow ISU to offer students more opportunities to participate in various First Nations, Métis, and Inuit ceremonies.

For our **non-Aboriginal members**, access to culturally-based support and programming is a way for students to learn more about Indigenous culture. Understanding is the starting to reconciliation, and understanding and respecting Indigenous cultures is fundamental to the Indigenous/non-Indigenous relationship. To promote education and understanding, cultural events and programming have always been open to all students, regardless of Indigeneity. With the passing of the DFU, ISU will be able to offer more First Nations, Métis, and Inuit cultural activities and ceremonies.

With the money collected from the DFU, ISU hopes to host and facilitate but not limited to the following ceremonies for students:

- Trimester pipe ceremonies;
- Monthly women's ceremonies;
- Fasting teachings;
- Daily morning smudging; and
- Partnering/supporting other groups for their ceremonies and events.

2. Education

Through our work with the Students' Union and the Aboriginal Relations and Reconciliation Committee (ARRC), ISU has had the opportunity to engage with many Indigenous and non-Indigenous students over the years. One of the key takeaways from these engagements is the need for educational opportunities for non-Indigenous students to learn about Indigenous Peoples in

Canada. The tenth principle of reconciliation developed by the Truth and Reconciliation Commission of Canada states:

Reconciliation requires sustained public education and dialogue, including youth engagement, about the history and legacy of residential schools, Treaties, and Aboriginal rights, as well as the historical and contemporary contributions of Aboriginal peoples to Canadian society.

In keeping with the TRC's principles of reconciliation, funds generated from the DFU will go towards education opportunities for students, faculty, and staff at the University of Alberta.

For **Aboriginal members**, education opportunities can offer a chance to **learn** more about the diverse cultures of First Nations, Métis, and Inuit peoples. Moreover, ISU wants to provide Indigenous students the opportunity to share their experiences at the University with the broader public, either by way of speaker series, panels, and mixers.

For **non-Aboriginal members**, educational opportunities will allow students to learn more about the honest history of Canada, both past and present. Learning about the histories of First Nations, Métis, and Inuit is essential. Through forums, presentations, speaker series, and other such avenues, ISU hopes to help foster a community of mutual respect at the University. As an institution of learning, ISU hopes to create space for such learning and reflection.

In addition to the above, ISU is committed to providing students equal access and opportunity to listen to the wisdom and knowledge of elders and traditional knowledge keepers. Specifically, the DFU will allow ISU to provide opportunities for members of the University of Alberta to listen and learn about the traditional and contemporary knowledge of elders. Such opportunities are consistent with the seventh principle of reconciliation put forward by the TRC, which states:

The perspectives and understandings of Aboriginal Elders and Traditional Knowledge Keepers of the ethics, concepts, and practices of reconciliation are vital to long-term reconciliation.

3. Awards & Scholarships

Scholarships and awards are an important part of ensuring post-secondary education is affordable for students.

With the money collected via the DFU, ISU hopes to continue its current availability of awards for our **Aboriginal members** and **non-Aboriginal members**. Specifically, we have both academic-based and community/leadership-based awards, each valued at a minimum of \$1000.00.

4. Childcare Subsidy

According to the Students' Union 2017 Student Survey, Aboriginal students are nearly four (4) times more likely to be a parent than non-Aboriginal students. Students who parent are faced with the double burden of paying for both childcare and tuition, as well as the burdens of being a student and parent. It is the goal of ISU to help alleviate that burden, even if just a little bit, to ensure that students who parent are given the best opportunity to succeed.

As a result, ISU is dedicated to providing both **Aboriginal members** and **non-Aboriginal members** access to funding to subsidize childcare.

5. Operational Costs

Currently, ISU operates out of the North Power Plant, an aging building across from Rutherford Library at the University of Alberta. Open from 9:00 AM to 9:00 PM during the weekday, the ISU Lounge provides students with space to study, relax, and socialize. Additionally, the ISU Lounge included a kitchen and fridge, both of which are available to members. The kitchen is fully stocked with food and drinks for students to use.

With the funds collected from the DFU, ISU can renovate the ISU Lounge to a respectable standard that our students deserve. As well, the DFU will allow ISU to continue providing more snacks and other food for students. Specifically, it will allow us to purchase healthier and more expensive food such as fruits and vegetables, all of which would be available to students.

UASU Students' Council Agenda Submission Form

Council Meeting Date	Tuesday, December 5, 2023
Meeting Schedule	
Submitter	ALMEIDA
Email Address	pedro.almeida@su.ualberta.ca
Type of Item Submission	Approval
Is this a Consent Agenda item?	No

Approval/Discussion Items

Motion

ALMEIDA moves to approve the first principles of the UASU's Quality Academics policy.

Mover	ALMEIDA
Seconder	THIESSEN
Presenter (If Not the Mover)	ALMEIDA
Does this item require a closed session discussion?	No
Office/Committee Responsible	Policy Committee

Purpose

The UASU's Quality Instruction policy expired on April 30th, 2023. The UASU's Policy Committee has been tasked with updating and renewing this policy, while also following the new structure for UASU policy renewal. Approval at SU's Students' Council will allow members of the UASU's Policy Committee to begin drafting second principles of the UASU's Quality Academics policy, which should contain both the facts and resolutions of this policy. The hope is that these will encompass the facts and principles of the UASU's Quality Instruction policy.

Executive Summary

The first principles of the UASU's Quality Academics policy outlines the direction the UASU's Policy Committee has approved for both the UASU's Quality Instruction and the UASU's Assessment and Grading policy.

Relevant Bylaws/Policies/Standing Orders

UASU's Quality Instruction Policy UASU's Assessment and Grading Policy

Engagement and Routing

A draft version of the facts was previously brought to the Council of Faculty Associations Advocacy Working Group, prior to changing the way through which first principles are submitted for UASU policies. Additionally, the UASU's Policy Committee has reviewed and approved this version of first principles of the UASU's Quality Academics policy.

Approval Routing

UASU's Policy Committee

Strategic Alignment

The UASU's Quality Instruction and the UASU's Assessment and Grading policies determine the direction the UASU's advocacy takes on matters of quality instruction, and assessment and grading. The goal is to identify ways the policy can allow the UASU to continue to advocate appropriately to this issue that is of significant importance to students.

Strategic Plan

Attachments

Quality Academics.pdf

Calls for Nominations

Council Committees and Boards

Written Nominations

Information Items

Presentations

Written Questions

UASU's Quality Academics Policy First Principles

- 1) The UASU's Quality Instruction policy expired on April 20, 2023 and the UASU's Policy Committee has looked towards renewing the policy to serve the needs and concerns of students.
- 2) The UASU's Policy Committee is hoping to consolidate the number of UASU political policies in an effort to make the content more easily accessible and digestible.
- 3) The UASU's Assessment and Grading policy has been identified as a policy with similar scope that can be combined with the UASU's Quality Instruction policy.
- 4) The UASU's Quality Instruction policy and the UASU's Assessment and Grading policy shall be combined into a general, renewed UASU's Quality Academics policy.
- 5) The UASU's Quality Academics policy shall be the combination of the UASU's Quality Instruction policy and the UASU's Assessment and Grading policy, with newer information relevant to students' experiences with educational delivery, instruction, assessment, and grading.
- 6) The UASU's Quality Academics may not contain points from the UASU's Quality Instruction policy and the UASU's Assessment and Grading policy, if these points can fit better under different UASU policies.
- 7) The UASU's Quality Academics policy shall contain information on teaching and learning developments of recent years, in relation to alternative modes of delivery.
- 8) The UASU's Quality Instruction policy shall be archived, and no longer applicable, at the point the UASU's Quality Academics policy is fully approved.
- 9) The UASU's Assessment and Grading policy shall be archived, and no longer applicable, at the point the UASU's Quality Academics policy is fully approved.

UASU Students' Council Agenda Submission Form

Council Meeting Date	Tuesday, December 5, 2023	
Meeting Schedule		
Submitter	Lam	
Email Address	lam8@ualberta.ca	
Type of Item Submission	Approval	
Is this a Consent Agenda item?	No	

Approval/Discussion Items

Motion

LAM/MAJEKODUMNI move to approve the First Principles of the UASU's Mental Health Policy

Mover	Lam
Seconder	Majekodumni
Presenter (If Not the Mover)	Lam
Does this item require a closed session discussion?	No
Office/Committee Responsible	Policy Committee

Purpose

The UASU's Mental Health Policy is set to expire on April 30th, 2024. The UASU's Policy Committee has been tasked with updating and renewing this policy. Approval at SU's Students' Council will allow members of the UASU's Policy Committee to begin drafting the second principles of the UASU's Mental Health Policy, which should contain both the facts and resolutions of the policy.

Executive Summary

The first principles of the UASU's Mental Health Policy outlines the direction the UASU's Policy Committee has approved for the UASU's Mental Health Policy.

Relevant Bylaws/Policies/Standing Orders

UASU's Mental Health Policy

Engagement and Routing

UASU's Policy Committee has reviewed and approved these first principles at their last meeting

Approval Routing

UASU's Policy Committee

Strategic Alignment

The UASU's Mental Health Policy determines the direction the UASU's advocacy takes on matters of mental health. The goal is to identify ways the policy can allow the UASU to continue to advocate appropriately to this issue that is significant to students.

Strategic Plan

Attachments



Calls for Nominations

Council Committees and Boards

Written Nominations

Information Items

Presentations

Written Questions

UASU'S Mental Health Policy First Principles

- 1) The UASU's Mental Health Policy is set to expire on April 30, 2024 and the UASU's Policy Committee has moved towards renewing the policy to serve the mental health needs and concerns of students.
- 2) The UASU's Mental Health Policy contains outdated sources, therefore it is not sufficiently driven by relevant and current student data.
- 3) The UASU's Mental Health Policy shall be updated to include newer data relevant to students' experiences with mental health, and all topics relevant, including but not limited to services & supports, funding, stress, suicide prevention, seeking and accessing mental health supports, along with many others.
- 4) The UASU's Mental Health policy shall address new opportunities for internal and external advocacy to address mental health concerns for all University of Alberta students.
- 5) The UASU's Mental Health Policy will reflect data and/or consultation that explore the stigma behind seeking mental health support based upon one's experiences, and the communities that they identify with.

UASU Students' Council Agenda Submission Form

Council Meeting Date	Tuesday, December 5, 2023
Meeting Schedule	
Submitter	Aiman Saif
Email Address	asaif@ualberta.ca
Type of Item Submission	Information Item
Is this a Consent Agenda item?	Yes

Approval/Discussion Items

Strategic Plan

Calls for Nominations

Council Committees and Boards

Written Nominations

Information Items

Agenda Title

UAISA's Update Upon the UASU Council's Feedback

Description of the Information Item

UAISA presented the ISAF proposal in the last SU Council. The Council's questions and feedback were considered and we wanted to provide an Information Item to provide more clarity on the information provided by us in the last Council meeting.

Attachments



Presentations

Written Questions



University of Alberta INTERNATIONAL STUDENTS' ASSOCIATION

Date: November 29th, 2023

Dear Members of the Council,

We are writing to provide an update on the University of Alberta International Students' Association (UAISA) following the recent presentation to the UASU Council and the feedback we have received.

Firstly, it has come to our attention that the UAISA's bylaws have been amended. This modification was initiated as part of the process to transition UAISA into a legally recognized society, in accordance with last year's board resolution. However, this initiative was temporarily suspended by the previous board members. Regrettably, the details of these bylaw amendments were not adequately conveyed during the leadership transition.

It is crucial to clarify that, at present, the UAISA does not intend to pursue the transformation into a registered society. The revised bylaws will be presented to the Council for preliminary approval on November 30th. We anticipate receiving the Council's final approval in early January.

Furthermore, the UAISA is formally applying for a Faculty Association Membership Fee (FAMF). This proposal entails that international students at both Augustana and Campus Saint-Jean are not exempt from this fee. Nevertheless, the fee collected from these students will be only invested in their own respective campuses, while they are still more than welcome to attend the events held at North Campus.

Your understanding and support in these matters are greatly appreciated. We look forward to discussing these updates further soon.

Sincerely,

Aiman Saif & Amirali Bigleri Presidents University of Alberta International Students' Association



November 21st, 2023 6:00 P.M. Council Chambers/Zoom

The University of Alberta and the University of Alberta Students' Union occupy Indigenous land in amiskwacîswâskahikan (Beaver Hills House), on Treaty 6 territory. From time immemorial, the banks along the river valley have been known as the Pehonan, a meeting place for the nêhiyawak (Cree), the Niitsítapi (Blackfoot), Métis, Dënesųłiné (Dene), Ojibway/Saulteaux/Anishinaabe, Haudenosaunee and others. The University, the Students' Union and much of the city are located on the unlawfully stolen land of the forcibly removed Papaschase Cree.

We acknowledge that sharing this land gives each of us the responsibility to research the historic contexts of Treaty 6, to reflect on our personal relationships to the land, the Nations we've named, and to our roles in upholding justice on this territory. Since they began, the Students' Union and the University have benefited from historic and ongoing dispossession of land and resources from Indigenous Peoples. As a result, it is our responsibility to seek the restitution of this land and its resources. Finally, we seek to do better by working to make our learning, research, and governance align with the histories, languages, teachings, and cultures of First Nations, Métis, and Inuit Peoples in the land presently occupied by the Canadian state.

We encourage critical reflection by asking the following question. In relation to the territory on which you are situated, what role do you play in strengthening the resistance and resurgence of Indigenous students within your communities?

SPEAKER CALLED the meeting to order at 6:06 PM.

VOTES AND PROCEEDINGS (SC-2023-14)

2023-14/1 SPEAKERS BUSINESS

Join Zoom Meeting https://us02web.zoom.us/j/85666007012

GRIFFITHS/ALMEIDA MOVE TO put Reports, Open Forum, and Question Period to the top of the agenda and extend Open Forum up to an hour. CARRIED 15/00/00

2023-14/4 EXECUTIVE COMMITTEE AND BOG REPRESENTATIVE REPORTS

FOTANG - President - Report

2023-14/5 BOARD AND COMMITTEE REPORT

2023-14/6 <u>OPEN FORUM</u>

PROMETHEUS (Statement): States dissatisfaction regarding the tuition hike. Further states how much UofA students contribute to the Alberta Economy. Thinks that the Alberta government should cover for the hike in order to increase revenue and students shouldn't be expected to pay more to cover funding cuts.

HOLLY (Statement): Expresses disappointment in the University's response to the situation in Palestine, which suggested that protests for Palestine could turn violent by stating that UAPS would be on call during a protest. Mentions how there's wider opposition seen against Palestine all over Canada. Believes that the UASU taking a stance would build a movement for Palestine amongst the UofA community.

IZZA (Statement): Reflects on the previous statement. States that the UASU's neutral stance, when it comes to the ongoing conflict with Israel and Palestine, is something that students aren't happy about. Previously, there have been situations where the UASU has taken a stance, such as for Iran and Ukraine.

MATIN KOOHKAN (Statement): Reminds the audience about the events that took place on the 7th of October 2023 and how that affected Israeli civilians.

AYSHA (Question): Questions what's being done to support and protect students who come forward with complaints of hatred and violence.

FOTANG: Answers that there's advocacy to push the university to have more accessible support for students. Is also spreading the word about the available resources through professors. Shares that President Flanagan affirms having peaceful protests and that the students have the right to express themselves and peacefully protest on campus.

YARA AWWAD (Statement): Sheds light on how the UASU has been quiet on the ongoing conflict and that its neutral stance on Palestine is frustrating for students.

HARUUN AL (Statement)I: Expresses frustration with how SU has formed its response to the geopolitical conflict in Israel and Palestine.

MARIJA CVETKOVSEA (Question): Questions about what kind of support and resources can be provided for students because the existing supports are overbooked and, at this point, there's no other support available.

FOTANG: States that the services by the university need to be consistent and in line with the already existing services for students.

DOHA (Statement): Points out how there's no support for the students who have family back in Palestine and who are struggling.

YARA (Statement): Talks about the history of the conflict between Israel and Palestine. Questions why the UASU took a stance for Ukraine during the Ukraine-Russia war, but is remaining neutral during this period.

FOTANG: Replies that the stance on the Ukraine-Russia war was taken by the previously elected executive team. However, recognizing the sensitivity of the topic, the current goal is to have more supports and services available for students in need.

PROMETHEUS (Statement): Explains the Alberta Human Rights Act and states that the policies don't demonstrate anti-Israeli hate. Notes that students coming from Palestine as refugees pay international tuition fees and believes that this is particularly unfair with upcoming tuition increases. Student refugees from Ukraine didn't pay international tuition fees; they paid domestic fees.

IZZA (Statement): States that Islamophobia is on the rise and harshly affects the students on campus. Encourages the Students' Union to reflect on their neutral statement.

MATIN KOOHKAN (Statement): States that every form of resistance is allowed and Israel has the right to defend itself.

AYSHA (Question): Questions why the SU has not implemented a mechanism to let students vote on their views. (For example, how the policy was formed at McGill University)

FOTANG: Answers that student body voices go through plebiscite and referendums, and that it's a process that needs to be referred to the Students' Council Bylaw Committee.

HARUUN ALI (Question): Questions what the term "anti-Israeli hate" mentioned in the UASU's statement means.

BEASLEY: Answers that the UASU doesn't want students to be harassed simply because of who they are or if they come from Palestine or Israel. The idea is to not criticize students and instead to engage in peaceful advocacy.

FOTANG: Adds that these concerns are being taken up with the Provost, particularly potential funding and financial aid for students impacted by the current geopolitical conflict. The Peer Support Center is also available as a resource.

PADFIELD: Encourages students to contact them for financial aid and mental health support.

NISRIN (Statement): States that it is crucial to clarify that the protests organized by the Palestinian community aren't aligned with any political groups, but are situated as humanitarian causes.

IZZA (Statement): States that there are also voices from the Jewish community in the discussion and reducing opposing views to religion doesn't do any justice to the geopolitical conflict at hand.

JACOB OSHRY (Statement): Introduces Hillel Edmonton, which is a registered student group on campus that promotes Jewish culture and combats anti-semitism on campus.

LUIS (Statement): Urges the UASU to call for a ceasefire and asks the university to recognize the history of the conflict.

ALI (Question): Questions if the current UASU executive team would happen to make a statement regarding the Russia-Ukraine conflict, and whether the current UASU executive team would still make a statement in support of Ukrainian Students, as the previous executive team did, or take a neutral stance. Questions why there's no visible support for Palestine when there was visible support for Ukraine.

FOTANG: States that they can't speak to the rationale on behalf of the team who put the statement out during the Russia-Ukraine conflict. For the executive team this year, the main focus is to have support available to all students.

2023-14/7 <u>OUESTION PERIOD</u>

MOHAMED: Questions how the proposed changes to AHS policies affect the health and dental plan coverage for students.

FLAMAN: Answers that AHS isn't responsible for the dental plan that the UASU provides. From the provider's end, there will not be any changes in regards to the delivery of the plan. There can be a more elaborate discussion regarding this at the next Health & Dental Committee meeting.

2023-14/2 CONSENT AGENDA

2023-14/2a Students' Council Votes and Proceedings (SC-2023-13) Tuesday, November 4th, 2023

See SC-2023-14.05

APPROVED

- 2023-14/3 PRESENTATIONS
- 2023-14/3a **FOTANG/FLAMAN MOVE TO** allow Melissa Padfield to present on the University Tuition Proposal

See SC-2023-14.01

CARRIED 15/00/00

GRIFFITHS/ALMEIDA MOVE TO extend the presentation by 10 minutes. CARRIED 9/07/00

2023-14/3b **ALMEIDA/FOTANG MOVE TO** allow Carrie Smith to present on building an integrated EDI action plan

See SC-2023-14.02

CARRIED 16/00/00

2023-14/8 UNFINISHED BUSINESS

2023-14/9 BOARD AND COMMITTEE BUSINESS

2023-14/9a **GRIFFITHS/PICH MOVE TO** approve the Second Principles of the Student Spaces and Deferred Maintenance Policy.

See SC-2023-14.03

CARRIED 12/01/00

2023-14/9b **ALMEIDA/THIESSEN MOVE TO** approve the First Principles of UASU's Student Financial Aid and Scholarships Policy.

See SC-2023-14.04

CARRIED 14/00/00

- 2023-14/10 GENERAL ORDERS
- 2023-14/11 CLOSED SESSIONS
- 2023-14/12 INFORMATION ITEMS
- 2023-14/12a Students' Council Submissions

See SC-2023.14.01-04

2023-14/12b Executive Report

See SC-2023-14.05

2023-14/12c Students' Council Votes and Proceedings

See SC-2023-14.06

2023-14/12d Students' Council Attendance

See SC-2023-14.07

2023-14/12e Students' Council Motion Tracker

See SC-2023-14.08

SPEAKER adjourned the meeting at 8:56 PM.

Councillor Attendance 2023-24			Spring/Summ	er								Spring/Sum mer Totals	Fall									Fall Total	Winter								Winter Total
		20	2023-00								2023-08				2023-11	2023-12					2023-17		2023-17	2023-18	2023-19		2023-21		2023-23		2023-24
Position	Name	NDA	4/25/2023	5/9/2023	5/23/2023	6/6/2023	6/20/2023	7/18/2023	8/1/2023	8/15/2023	8/29/2023		9/12/2023	9/26/2023	3 10/10/2023	10/24/2023	11/4/2023	11/21/2023	11/28/2023	12/5/2023	12/12/2023		1/9/2024	1/23/2024	2/6/2024	2/13/2024	3/5/2024	3/19/2024	4/2/2024	4/9/2024	
Voting Ex-Officio Members																-														1	
President	Christian Fotang	Y	2	3	1	0	2	2	2	3	2	15	2	3	2	2	2	3	3			17									0
VP Academic	Pedro Almeida	Y	2	3	1	2	2	2	2	3	2	17	2	3	2	2	2	3	3			17									0
VP External	Chris Beasley	Y	2	3	2	2	0	2	2	3	1	15	2	3	2	0	2	3	3			15									0
VP Operations & Finance	Levi Flaman	Y	2	3	0	0	2	2	2	3	2	14	2	3	2	2	2	3	3			17									0
VP Student Life	Michael Griffiths	Y	2	3	1	2	2	2	2	3	2	17	2	3	2	2	2	3	3			17									0
Undergraduate BoG Rep	Stephen Raitz	Y	1	0	2	2	2	2	2	3	2	15	2	3	2	2	2	3	3			17									0
Faculty Representation (19 Seats)											0										0									0
ALES	VACANT											0										0									0
Augustana	Adrian Lam	Y	2	3	2	2	2	2	2	3	2	18	2	3	2	2	2	3	3			17									0
Arts	Mason Pich	Y	2 (Proxy)	3	2	2	2	2	2	3	2	18	2	0	1	2	2	3	0			10									0
Arts	Nathan Thiessen	Y	2	3	2	2	2	2		3 (Proxy)	2	18	2	3	2	2	2	3	3			17									0
Business	VACANT				-	-	_	-	-		-	0	-		-							0									0
Education	Muneeba Qadir	Y	2	3	2	2	2	2	2	3	2	18	2	3	2	2	2	3	3			17									0
Engineering	Aiman Saif	N	0	2	2	_	2 (Proxy)				2	17	2	0	2 (Proxy)	2	0	3	3			9									0
Engineering	Aamir Mohamed			-	-	2 (110x))	2 (110x))	2 (110x))	2 ((10,4))	2	2	10	2	3	2 (110x))	2	2	3	3 (Proxy)			14									0
Kinesiology, Sport and Recreation	VACANT						-	-	-	-	-	0	-		~	~	~		5 ((10X))			0									0
Law	Damon Atwood	Y	2	3	2	0	2	2	2	3	1	15	2	3	2	0	2	2	0			11								\rightarrow	0
Medicine & Dentistry	Elm Elahi	Y		3	2	0	0	0	2		1	13	1	1	0	2	0	3	0			7								\rightarrow	0
Native Studies	VACANT			5	2	0	0	Ū	2	,		0		<u> </u>	0	2	0	,	0			0								\rightarrow	0
Nursing	Precious Majekodumni	Y		3	0	2	2	2	0	0	1	10		1	1	1	2	0	1			6									0
Open Studies	VACANT			3	U	2	2	2	0	0	1	0			1	1	2	0	1			0									0
	VACANT											0										0									0
Pharmacy Faculté Saint-Jean	illian Aisenstat	Y	2	3	2	2	2	2	2	3 (Proxy)	2	18	2	3	2	2	2	3 (Proxy)	3			14									0
		Y	2	3	2		2		2 (Proxy)					3			2					-									0
Science	Noor Abdelwahab	T Y	2	3	2	2	2	2	2 (Proxy)	3	2	18	2	3	2	2	2	2	3			16									0
Science	Laurel Ford	T Y	2	3						3	2	15																			
Science	Megan Garbutt	Ť	2	3	2	2	2	2 (Proxy)	2	3	2	18	2	3	2	2	2	3	3			17	-								0
Non-Voting Ex-Officio Members												, v										0									0
Speaker	Christian Zukowski	N/A	2	3	2	2	2	2	2	3	2	18	2	3	2	2	2	3	2			16									0
CRO	Jacob Verghese	Y	2	0	2	2	0	0	2	0	0	9	2	3	2	0	0	2	0			9									0
General Manager	Marc Dumouchel	N/A	U	0	1	0	U	U	U	U	2	4	0	0	2	0	U	2	0			4									0
Registered Guests			-																			0									0
Matin Koohkan		Y										0										0									0
Mikael Schmidtke		Y										0										0									0
Theo Patipe Nawe		Y										0										0								/	0
												0										0									0
												0										0									0
												0										0									0
												0										0									0
												0										0									0
												0										0									0
Notes																						0									0

		Result	Meeting	Date
	FLAMAN/LAM/BEASLEY MOVE TO go into closed session.	CARRIED	SC-2023-00	25/04/2023
	FLAMAN/ALMEIDA MOVE TO extend the meeting until 10:00 P.M.	CARRIED	SC-2023-00	25/04/2023
	BEASLEY/FLAMAN MOVE TO go into committee of the whole.	CARRIED	SC-2023-00	25/04/2023
	FLAMAN/GARBUTT MOVE TO extend the meeting by 30 minutes.	CARRIED	SC-2023-00	25/04/2023
	FLAMAN/ALMEIDA MOVE TO go out of committee of the whole.	CARRIED	SC-2023-00	25/04/2023
	LAM/THIESSEN MOVE TO ex-camera.	CARRIED	SC-2023-00	25/04/2023
2023-00/1a	Speaker Election		SC-2023-00	25/04/2023
	CHRISTIAN ZUKOWSKI is elected as the Speaker for the 2023/2024 session of Student's Council.	CARRIED	SC-2023-00	25/04/2023
2023-00/2a	Students' Council 2023/24 Meeting Schedule	CARRIED	SC-2023-00	25/04/2023
	FLAMAN/THIESSEN MOVE TO move the December 12th, February 20th and April 19th meetings up by one week, with the Augustana meeting location to be determined for sometime in early Fall 2023.	CARRIED	SC-2023-00	25/04/2023
	BEASLEY/LAM MOVE TO extend the meeting by 10 minutes.	CARRIED	SC-2023-00	25/04/2023
		Result	Meeting	Date
2023-01/1a	Installation Ceremony	CARRIED	SC-2023-01	09/05/2023
	Led by 2022-23 UASU President Abner Monteiro		SC-2023-01	09/05/2023
023-01/1b	Oath of Office	CARRIED	SC-2023-01	09/05/2023
2023-01/1d	Approval of Standing Orders	CARRIED	SC-2023-01	09/05/2023
2023-01/9a	Nomination of three (3) councillors to the Aboriginal Relations and Reconciliation Committee (ARRC)	CARRIED	SC-2023-01	09/05/2023
	Councillors QADIR, ABDELWAHAB and PICH are appointed to the Aboriginal Relations and Reconciliation Committee (ARRC) via secret ballot.		SC-2023-01	09/05/2023
2023-01/9b	Nomination of five (5) councillors to the Audit Committee.	CARRIED	SC-2023-01	09/05/2023
	Councillors LAM, PICH, GARBUTT, ATWOOD and THIESSEN are appointed to the Audit Committee via acclamation.		SC-2023-01	09/05/2023
2023-01/9c	Nomination of five (5) councillors to the Bylaw Committee.	CARRIED	SC-2023-01	09/05/2023
	VP FLAMAN and councillors AISENSTAT, ATWOOD, RAITZ and MAJEKODUNMI are appointed to the Bylaw Committee via secret ballot.		SC-2023-01	09/05/2023
023-01/9d	Nomination of five (5) councillors to the Council Administration Committee (CAC).	CARRIED	SC-2023-01	09/05/2023
	Councilors LAM, THIESSEN, MAJEKODUNMI, PICH and ABDELWAHAB are appointed to the Council Administration Committee (CAC) via acclamation.		SC-2023-01	09/05/2023
2023-01/9e	Nomination of three (3) councillors to the Finance Committee.	CARRIED	SC-2023-01	09/05/2023
	Councillors SAIF, FORD and PICH are appointed to the Finance Committee via secret ballot.		SC-2023-01	09/05/2023
	THIESSEN/ABDELWAHAB MOVE TO extend the meeting until 10 pm.	CARRIED	SC-2023-01	09/05/2023
.023-01/9f	Nomination of four (4) councillors to the Policy Committee.	CARRIED	SC-2023-01	09/05/2023
	Councillors LAM, PICH, THIESSEN, and MAJEKODUNMI are appointed to the Policy Committee via acclamation.		SC-2023-01	09/05/2023
2023-01/9g	Nomination of two (2) councillors to the Health and Dental Plan Committee.	CARRIED	SC-2023-01	09/05/2023
	Councillors ELAHI and ABDELWAHAB are appointed to the Health and Dental Plan Committee via secret ballot.		SC-2023-01	09/05/2023
2023-01/9h	Nomination of two (2) councillors to the Student Group Committee (SGC).	CARRIED	SC-2023-01	09/05/2023

	Councillors MAJEKODUNMI and QADIR are appointed to the Student Group Committee (SGC) via secret ballot.		SC-2023-01	09/05/2023
	FLAMAN/GRIFFITHS MOVE TO table items 9k - 9r with the exception of agenda item 9m.	WITHDRAWN	SC-2023-01	09/05/2023
023-01/9i	Nomination of two (2) councillors to the SUB Planning Committee.	CARRIED	SC-2023-01	09/05/2023
	Councilors GARBUTT and MAJEKODUNMI are appointed to the SUB Planning Committee via acclamation.		SC-2023-01	09/05/2023
023-01/9j	Nomination of three (3) councillors to the Sustainability Committee (SUSC).	CARRIED	SC-2023-01	09/05/2023
	Councilors AISENSTAT, LAM, and THIESSEN are appointed to the Sustainability Committee (SUSC) via acclamation.		SC-2023-01	09/05/2023
023-01/9k	Nomination of one (I) councillor to the Alberta Public Interest Research Group (APIRG) Board of Directors.	CARRIED	SC-2023-01	09/05/2023
	Councilor ABDELWAHAB is appointed to the Alberta Public Interest Research Group (APIRG) Board of Directors via acclamation.		SC-2023-01	09/05/2023
023-01/91	Nomination of two (2) councillors to the First Alberta Radio Association (FACRA) Board of Directors.	CARRIED	SC-2023-01	09/05/2023
	Councillors THIESSEN and AISENSTAT are appointed to the First Alberta Radio Association (FACRA) Board of Directors via acclamation.		SC-2023-01	09/05/2023
023-01/9m	Nomination of one (1) councillor to the Gateway Student Journalism Society (GSJS) Board of Directors.	CARRIED	SC-2023-01	09/05/2023
	Councillor THIESSEN is appointed to the Gateway Student Journalism Society (GSJS) Board of Directors via acclamation.		SC-2023-01	09/05/2023
023-01/90	Nomination of two (2) councillors to the Physical Activity and Wellness Centre Strategic Operating Committee (PAWSOC).	TABLED	SC-2023-01	09/05/2023
	BEASLEY/ALMEIDA MOVE TO table the motion until the next meeting.	CARRIED	SC-2023-01	09/05/2023
023-01/9p	Nomination of one (1) councillor to the Student Legal Services (SLS) Board of Directors.	CARRIED	SC-2023-01	09/05/2023
	Councilor PICH is appointed to the Student Legal Services (SLS) Board of Directors via a secret ballot.		SC-2023-01	09/05/2023
023-01/9q	Nomination of one (1) councillor to the The Landing Board of Directors.	CARRIED	SC-2023-01	09/05/2023
	Councilor LAM is appointed to the The Landing Board of Directors via acclamation.		SC-2023-01	09/05/2023
023-01/9r	Nomination of two (2) councillors to the World University Services Canada (WUSC) Board of Directors.	CARRIED	SC-2023-01	09/05/2023
	Councillors MAJEKODUNMI and LAM are appointed to the World University Services Canada (WUSC) Board of Directors via acclamation.		SC-2023-01	09/05/2023
	ATWOOD/FOTANG MOVE TO hold one minute of silence for the death of a mother, Carol Ann, and child, Sara (also known as Jayden)			
	killed at Crawford Plains School in Edmonton.	CARRIED	SC-2023-01	09/05/2023
		Result	Meeting	Date
023-02/3a	FOTANG/GRIFFITHS MOVE TO allow Logan Mardhani-Bayne to present on the Student Experience Action Plan (SEAP).	CARRIED	SC-2023-02	23/05/2023
	COUNCIL MOVES TO allow the presentation of all presentation slides	CARRIED	SC-2023-02	23/05/2023
023-02/8a	Nomination of two (2) councillors to the Physical Activity and Wellness Centre Strategic Operating Committee (PAWSOC).	CARRIED	SC-2023-02	23/05/2023
	Councillor FORD is appointed to the PAWSOC Committee, via acclamation.		SC-2023-02	23/05/2023
023-02/9a	ALMEIDA/GRIFFITHS MOVE TO nominate 2 members of council for the Green and Gold Grant Adjudicator Committee.	TABLED	SC-2023-02	23/05/2023
	ALMEIDA/PICH MOVE TO refer this nomination to CAC to fill the seats with Student-At-Large positions.	CARRIED	SC-2023-02	23/05/2023
		Result	Meeting	Date
023-03/9a	LAM/PICH MOVETO nominate 3 members of council to the Social Media Sub-Committee.	CARRIED	SC-2023-03	06/06/2023
	Councilors GARBUTT, PICH & THEISSEN are appointed to the Social Media Sub-Committee via acclamation.		SC-2023-03	06/06/2023
023-03/11a	ALMEIDA/GRIFFITHS and SCHMIDTKE MOVE TO discuss the incoming Academic Materials Program.	CARRIED	SC-2023-03	06/06/2023
	ALMEIDA/BEASLEY MOVE TO consider the motion informally	CARRIED	SC-2023-03	06/06/2023
	RAITZ/MAJEKODUNMI MOVE TO suspend the rules and forego recess.	CARRIED	SC-2023-03	06/06/2023
	SCHMIDTKE/LAM MOVE TO adjourn the meeting	CARRIED	SC-2023-03	06/06/2023

		Result	Meeting	Date
2023-04/3a	ALMEIDA/GRIFFITHS MOVE FOR Adam Medaglia to present on the Academic Materials Program.	CARRIED	SC-2023-04	20/06/2023
	LAM/PICH MOVE TO extend the presentation by 10 minutes.	CARRIED	SC-2023-04	20/06/2023
	RAITZ/ALMEIDA MOVE TO extend the presentation by 10 minutes.	CARRIED	SC-2023-04	20/06/2023
	RAITZ/ALMEIDA MOVE TO extend the presentation by 10 minutes.	CARRIED	SC-2023-04	20/06/2023
	LAM/THIESSEN MOVE TO approve the adoption of the following amendments to Standing Orders to Students' Council for implementation			
2023-04/9a	on July 5th, 2023 as recommended by CAC.	CARRIED	SC-2023-04	20/06/2023
	FLAMAN MOVES TO forego recess for today's meeting.	CARRIED	SC-2023-04	20/06/2023
	FOTANG/FLAMAN MOVE TO amend the adoption of the following amendments to Standing Ordes to Students' Council for implementation on July 5th, 2023 as recommended by CAC.	CARRIED	SC-2023-04	20/06/2023
		Result	Meeting	Date
2023-05/2b	LAM/ABDELWAHAB MOVE TO appoint Melissa Cyriac to the Finance committee SAL position.	APPROVED	SC-2023-05	18/07/2023
2023-05/2c	LAM/ABDELWAHAB MOVE TO appoint Tony Yuen & Kingsley Nnaemeka to the Green & Gold Adjudication Committee SAL positions.	APPROVED	SC-2023-05	18/07/2023
2023-05/2d	LAM/ABDELWAHAB MOVE TO appoint Fariha Fairuz & Saba Nisa to the Health & Dental Plan Committee SAL positions.	APPROVED	SC-2023-05	18/07/2023
2023-05/2e	LAM/ABDELWAHAB MOVE TO appoint Abdul Abbasi to the Policy Committee SAL position.	APPROVED	SC-2023-05	18/07/2023
2023-05/2f	LAM/ABDELWAHAB MOVE TO appoint Ishann Meena, Olivia Wilson & Madeleine Hill to the SUB Art Committee SAL positions.	APPROVED	SC-2023-05	18/07/2023
2023-05/2g	LAM/ABDELWAHAB MOVE TO appoint Oindrilla Latif to the SUB Planning Committee SAL Position.	APPROVED	SC-2023-05	18/07/2023
2023-05/2h	LAM/ABDELWAHAB MOVE TO appoint Yosan Worede, Ishaan Meena & Finn Thornley to the Sustainability Committee SAL positions.	APPROVED	SC-2023-05	18/07/2023
2023-05/10	FOTANG/ALMEIDA MOVE TO discuss Council Goals, Action Plan and Charter	CARRIED	SC-2023-05	18/07/2023
2023-05/10	FLAMAN/ALMEIDA MOVE TO consider the motion informally.	CARRIED	SC-2023-05	18/07/2023
		Result	Meeting	Date
2023-06/3a	FOTANG/BEASLEY MOVE TO present the 2023-2024 Executive Committee Goals.	CARRIED	SC-2023-06	01/08/2023
	FLAMAN/KOOHKAN MOVE TO extend the presentation by 10 minutes.	CARRIED	SC-2023-06	01/08/2023
	FLAMAN/PICH MOVE TO extend the presentation by 10 minutes.	CARRIED	SC-2023-06	01/08/2023
2023-06/9a	RAITZ/AISENSTAT MOVE TO approve First Principles of Bylaw 600.	CARRIED	SC-2023-06	01/08/2023
2023-06/9b	ATWOOD/RAITZ MOVE TO approve First Principles of Bylaw 9000.	CARRIED	SC-2023-06	01/08/2023
	FLAMAN/FORD MOVE TO suspend standing orders to forego recess.	CARRIED	SC-2023-06	01/08/2023
2023-06/9c	RAITZ/ATWOOD MOVE TO approve First Principles of Bylaw 110/120/130/140.	CARRIED	SC-2023-06	01/08/2023
2023-06/9d	LAM/THIESSEN MOVE TO AMEND the 2023/24 Council Meeting Schedule by: rescheduling the October 10 meeting to occur in conjunction with the retreat held at Augustana Campus on October 14, 2023; and, by rescheduling the November 7 meeting to occur in conjunction with the retreat held at Campus Saint-Jean on November 4, 2023.	CARRIED	SC-2023-06	01/08/2023
2023-06/2c	LAM/PICH MOVE TO appoint Thomas Banks, Julia Villoso & Janine Chew to the University Senate.	CARRIED	SC-2023-06	01/08/2023
		Result	Meeting	Date
2023-07/2b	LAM/PICH MOVE TO appoint Colton Meronyk to the Sub-Planning Committee SAL position.	APPROVED	SC-2023-07	15/08/2023
2023-07/2c	LAM/ABDELWAHAB MOVE TO appoint Suhasini Dube to the Health & Dental SAL Position.	APPROVED	SC-2023-07	15/08/2023
2023-07/3a	GRIFFITHS/ALMEIDA MOVE TO allow Jacob Verghese to present on the CRO's advertising strategy for the 2023 by-election.	CARRIED	SC-2023-07	15/08/2023

2023-07/3Ь	BEASLEY/FOTANG MOVE TO allow Wasiimah Joomun to present on the Canadian Alliance of Students' Associations.	CARRIED	SC-2023-07	15/08/2023
	GARBUTT/SAIF MOVE TO extend the presentation by 10 minutes.	CARRIED	SC-2023-07	15/08/2023
	BEASLEY/ABDELWAHAB MOVE TO extend the presentation by 10 minutes.	CARRIED	SC-2023-07	15/08/2023
2023-07/9a	FLAMAN/FORD MOVE TO approve the release of funds from the Sustainability and Capital Fund not to exceed \$10,000 to pay for a Dewey's washroom upgrade Schematic Design Report.	CHECK MOTION BELOW - REFERRED TO FINANCE COMMITTEE	SC-2023-07	15/08/2023
	ATWOOD/QADIR MOVE TO send the motion back to the Finance committee to acquire 2 additional quotes and funding options.		SC-2023-07	15/08/2023
023-07/9b	FOTANG/GRIFFITHS MOVE TO nominate one (1) member of the council for the Sustainability Committee.	CARRIED	SC-2023-07	15/08/2023
	ATWOOD is appointed to the Sustainability Committee via acclamation.		SC-2023-07	15/08/2023
2023-07/9c	FLAMAN/BEASLEY MOVE TO nominate two (2) members of the Students' Council to the Discipline, Interpretation, and Enforcement (D.I. E.) Board hiring committee.	CARRIED	SC-2023-07	15/08/2023
	MOHAMED and ABDELWAHAB are appointed to the Discipline, Interpretation, and Enforcement (D.I.E.) Board hiring committee, via acclamation.		SC-2023-07	15/08/2023
		Result	Meeting	Date
2023-08/1	MOHAMED/FOTANG MOVE TO suspend the Standing Orders to move agenda item 3b from the Late Addition and be added to the Order Papers.	CARRIED	SC-2023-08	29/08/2023
.023-08/2b	LAM/THIESSEN MOVE TO appoint Rebecca Barnes, Colton Meronyk, Alison Kennedy & Aaryan Shetty to the Student Group Committee SAL positions.	CARRIED	SC-2023-08	29/08/2023
023-08/3a	ALMEIDA/FOTANG MOVE TO allow Hailey Babb to present on navigating inclusive access.	CARRIED	SC-2023-08	29/08/2023
2023-00/34	FLAMAN/SAIF MOVE TO extend the presentation by 10 minutes	CARRIED	SC-2023-08	29/08/2023
	FLAMAN/GARBUTT MOVE TO extend the presentation by 10 minutes	CARRIED	SC-2023-08	29/08/2023
023-08/3b	BEASLEY/FLAMAN MOVE TO allow Nicole DeGrano to present on the UASU's Stride Program.	CARRIED	SC-2023-08	29/08/2023
	PICH/GARBUTT MOVE TO forego recess	CARRIED	SC-2023-08	29/08/2023
		Result	Meeting	Date
023-09/9a	GRIFFITHS/THIESSEN MOVE TO approve the first principles of the revised Student Spaces and Deferred Maintenance policy, as presented.	CARRIED	SC-2023-09	09/12/2023
.023-09/9b	ATWOOD/RAITZ MOVE TO approve the Second Principles of Bylaws 110/120/130/140.	CARRIED	SC-2023-09	09/12/2023
023-09/9b	ATWOOD/AISENSTAT MOVE TO approve the Second Principles of Bylaw 9000.	CARRIED	SC-2023-09	09/12/2023
	FOTANG/GRIFFITHS MOVE TO nominate two (2) members of the Students' Union to the Advisory Search Committee for			
2023-09/9c	Provost and Vice-president (Academic)	CARRIED	SC-2023-09	09/12/2023
		Result	Meeting	Date
023-10/3a	ALMEIDA/BEASLEY MOVE TO allow Chris Hackett to present on the Academic Integrity Policy Suite	CARRIED	SC-2023-10	09/26/2023
	BEASLEY/THIESSEN MOVE TO extend the presentation by 10 minutes.	CARRIED	SC-2023-10	09/26/2023
	THIESSEN/LAM MOVE TO extend the presentation by 10 minutes.	CARRIED	SC-2023-10	09/26/2023
.023-10/3b	GRIFFITHS/FOTANG MOVE TO allow representatives from UASSC to present on campus security	CARRIED	SC-2023-10	09/26/2023
	FLAMAN/THIESSEN MOVE TO extend by 10 minutes	CARRIED	SC-2023-10	09/26/2023

	LAM/THIESSEN MOVE TO extend by 10 minutes	CARRIED	SC-2023-10	09/26/2023
	THIESSEN/FLAMAN MOVE TO extend by 10 minutes	CARRIED	SC-2023-10	09/26/2023
	THIESSEN/FLAMAN MOVE TO extend by 10 minutes	FAILED	SC-2023-10	09/26/2023
2023-10/9a	GRIFFITHS/FLAMAN MOVE TO nominate 3 members of Student Council to the Physical Activity and Wellness [Centre] Strategic Operating Committee (PAWSOC)	CARRIED	SC-2023-10	09/26/2023
	GRIFFITHS/MOHAMMED MOVE TO refer this item to the Council Administration Committee to fill the remaining vacancy with a Student-At-Large.	CARRIED	SC-2023-10	09/26/2023
2023-10/9Ь	LAM/FLAMAN MOVES TO amend the 2023/24 Council Meeting Schedule by rescheduling the October 14 meeting to October 10.	CARRIED	SC-2023-10	09/26/2023
	LAM/MOHAMED MOVE TO amend to schedule the retreat date to October 15th.	CARRIED	SC-2023-10	09/26/2023
	THIESSEN/MOHAMED MOVE TO amend the motion to move the retreat back to October 10th.	CARRIED	SC-2023-10	09/26/2023
2023-10/9c	FOTANG/FLAMAN MOVE TO appoint one (1) student councilor to sit on the UASU Strategic Plan Steering Committee	CARRIED	SC-2023-10	09/26/2023
2023-10/11a	ALMEIDA/FOTANG MOVE TO discuss the Academic Materials Program.	CARRIED	SC-2023-10	09/26/2023
	THIESSEN/RAITZ MOVE TO extend the meeting by 20 minutes.	CARRIED	SC-2023-10	09/26/2023
	THIESSEN/AISENSTAT MOVE TO go into Committee of the Whole.	CARRIED	SC-2023-10	09/26/2023
		Result	Meeting	Date
2023-11/3a	GRIFFITHS/FOTANG MOVE TO allow GM Dumouchel to present on council remuneration	CARRIED	SC-2023-11	10/10/2023
2023-11/9a	GRIFFITHS/THIESSEN MOVE TO appoint one (1) councillor to the Sustainability Committee.	TABLED	SC-2023-11	10/10/2023
	THIESSEN/GRIFFITHS MOVE TO postpone the item to the next meeting.	CARRIED	SC-2023-11	10/10/2023
2023-11/9b	AISENSTAT/ATWOOD MOVE TO approve the Second Principles of Bylaw 600: Student Union Bilingualism	CARRIED	SC-2023-11	10/10/2023
2023-11/9c	ALMEIDA/FOTANG MOVE TO endorse the UASU's position on the Academic Materials Program.	CARRIED	SC-2023-11	10/10/2023
2023-11/9d	GRIFFITHS/FOTANG MOVE TO ratify the results of the 2023 Fall Council and GFC By-election.	CARRIED	SC-2023-11	10/10/2023
		Result	Meeting	Date
2023-12/8a	GRIFFITHS/THIESSEN MOVE TO appoint one (1) councilor to the Sustainability Committee.	CARRIED	SC-2023-12	10/24/2023
2023-12/9a	AISENSTAT/RAITZ MOVE TO appoint one councilor to the Bylaw Committee.	CARRIED	SC-2023-12	10/24/2023
2023-12/9b	ABDELWAHAB/ALMEIDA MOVE TO ratify Hiba Khan and Prisha Sarna as tribunes for the DIE Board.	CARRIED	SC-2023-12	10/24/2023
2023-12/9c	ABDELWAHAB/ALMEIDA MOVE TO ratify Navneet Chand and Leighten Janzen as Associate Chief Tribunes.	CARRIED	SC-2023-12	10/24/2023
		Result	Meeting	Date
2023-13/9a	AISENSTAT/RAITZ MOVE TO approve the First Principles of Article 2: Operations.	CARRIED	SC-2023-13	11/04/2023
		Result	Meeting	Date
2023-14/1	GRIFFITHS/ALMEIDA MOVE TO put Reports, Open Forum, and Question Period to the top of the agenda and extend Open Forum up to an hour.	CARRIED	SC-2023-14	11/21/2023
	FOTANG/FLAMAN MOVE TO allow Melissa Padfield to present on the University Tuition Proposal	CARRIED	SC-2023-14	11/21/2023
2023-14/3a	· · · ·			
2023-14/3a	GRIFFITHS/ALMEIDA MOVE TO extend the presentation by 10 minutes.	CARRIED	SC-2023-14	11/21/2023
2023-14/3a 2023-14/3b		CARRIED CARRIED	SC-2023-14 SC-2023-14	II/21/2023

2023-14/9b	ALMEIDA/THIESSEN MOVE TO approve the First Principles of UASU's Student Financial Aid and Scholarships Policy.	CARRIED	SC-2023-14	11/21/2023	
------------	--	---------	------------	------------	--